

SILICON TRANSISTOR ARRAY

 μ PA1434

NPN SILICON POWER TRANSISTOR ARRAY LOW SPEED SWITCHING USE INDUSTRIAL USE

DESCRIPTION

The μ PA1434 is NPN silicon epitaxial Power Transistor Array that built in 4 circuits designed for driving solenoid, relay, lamp and so on.

FEATURES

- · Easy mount by 0.1 inch of terminal interval.
- High hre. Low Vce(sat).
 hre = 800 to 3200 (at Ic = 0.5 A)
 Vce(sat) = 0.5 V MAX. (at Ic = 2 A)

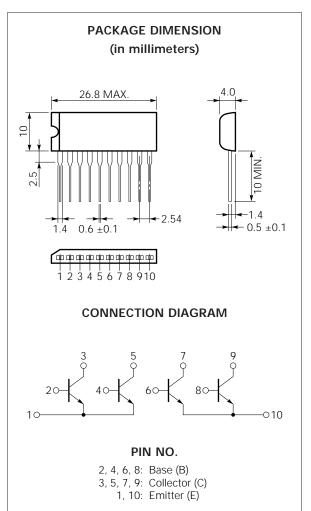
ORDERING INFORMATION

Part Number	Package	Quality Grade		
μPA1434H	10 Pin SIP	Standard		

Please refer to "Quality grade on NEC Semiconductor Device" (Document number IEI-1209) published by NEC Corporation to know the specification of quality grade on the devices and its recommended applications.

ABSOLUTE MAXIMUM RATINGS (Ta = 25 °C)

Collector to Base Voltage	Vсво	60	V		
Collector to Emitter Voltage	VCEO	60	V		
Emitter to Base Voltage	VEBO	7	V		
Collector Current (DC)	Ic(DC)	3	A/unit		
Collector Current (pulse)	IC(pulse)*	6	A/unit		
Base Current (DC)	B(DC)	0.6	A/unit		
Total Power Dissipation	P _{T1} **	3.5	W		
(Ta = 25 °C)					
Total Power Dissipation	P _{T2} **	28	W		
$(T_c = 25 ^{\circ}C)$					
Junction Temperature	Tj	150	.C		
Storage Temperature	Tstg -55	to +150	.C		
* PW \leq 300 μ s, Duty Cycle \leq 10 %					



** 4 Circuits

The information in this document is subject to change without notice.

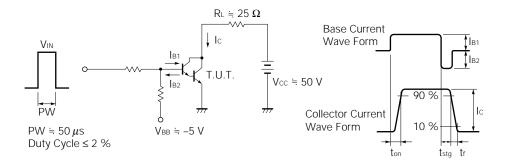


ELECTRICAL CHARACTERISTICS (Ta = 25 °C)

CHARACTERISTIC	SYMBOL	MIN.	TYP.	MAX.	UNIT	TEST CONDITIONS	
Collector Leakage Current	Ісво			10	μΑ	Vcb = 60 V, IE = 0	
Emitter Leakage Current	Ієво			10	μΑ	V _{EB} = 5 V, I _C = 0	
DC Current Gain	h _{FE1} *	800		3200	_	Vce = 5 V, Ic = 0.5 A	
DC Current Gain	h _{FE2} *	500			_	Vce = 5 V, Ic = 3 A	
Collector Saturation Voltage	V _{CE(sat)} *			0.5	V	Ic = 2 A, I _B = 20 mA	
Base Saturation Voltage	V _{BE(sat)} *			1.2	V	Ic = 2 A, I _B = 20 mA	
Turn On Time	ton		1		μs	Ic = 2 A	
Storage Time	tstg		3		μs	$\begin{array}{lll} I_{B1} = -I_{B2} = 10 \text{ mA} \\ V_{CC} \stackrel{.}{=} 50 \text{ V}, \text{ RL} \stackrel{.}{=} 25 \Omega \\ \text{See test circuit} \end{array}$	
Fall Time	tf		1.5		μs		

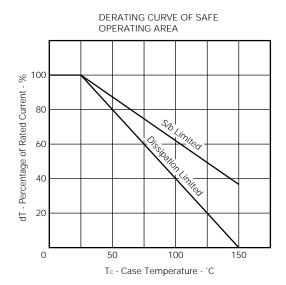
^{*} PW \leq 350 μ s, Duty Cycle \leq 2 % /pulsed

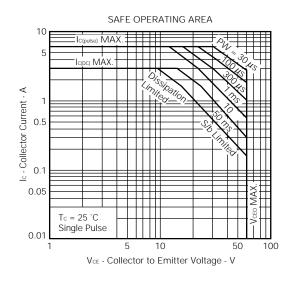
SWITCHING TIME TEST CIRCUIT

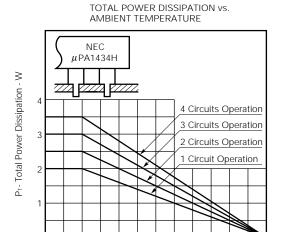




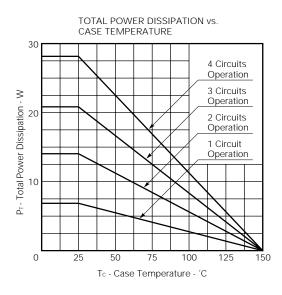
TYPICAL CHARACTERISTICS (Ta = 25 °C)

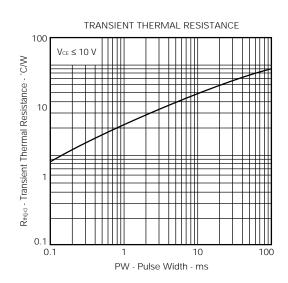


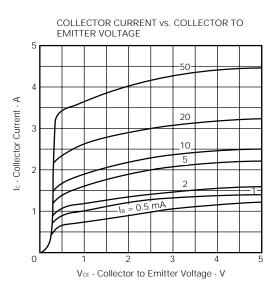




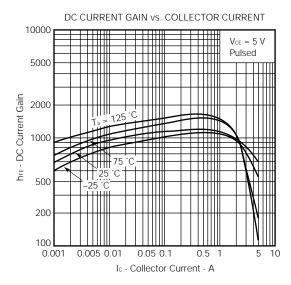
Ta - Ambient Temperature - °C

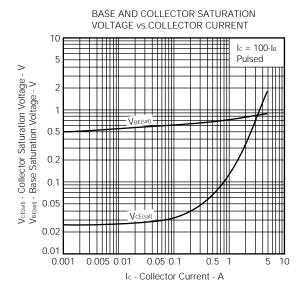














REFERENCE

Document Name	Document No.
NEC semiconductor device reliability/quality control system.	TEI-1202
Quality grade on NEC semiconductor devices.	IEI-1209
Semiconductor device mounting technology manual.	IEI-1207
Semiconductor device package manual.	IEI-1213
Guide to quality assurance for semiconductor devices.	MEI-1202
Semiconductor selection guide.	MF-1134

5

[MEMO]

No part of this document may be copied or reproduced in any form or by any means without the prior written consent of NEC Corporation. NEC Corporation assumes no responsibility for any errors which may appear in this document.

NEC Corporation does not assume any liability for infringement of patents, copyrights or other intellectual property rights of third parties by or arising from use of a device described herein or any other liability arising from use of such device. No license, either express, implied or otherwise, is granted under any patents, copyrights or other intellectual property rights of NEC Corporation or others.

The devices listed in this document are not suitable for use in aerospace equipment, submarine cables, nuclear reactor control systems and life support systems. If customers intend to use NEC devices for above applications or they intend to use "Standard" quality grade NEC devices for applications not intended by NEC, please contact our sales people in advance.

Application examples recommended by NEC Corporation

Standard: Computer, Office equipment, Communication equipment, Test and Measurement equipment, Machine tools, Industrial robots, Audio and Visual equipment, Other consumer products, etc.

Special: Automotive and Transportation equipment, Traffic control systems, Antidisaster systems, Anticrime systems, etc.

M4 92.6