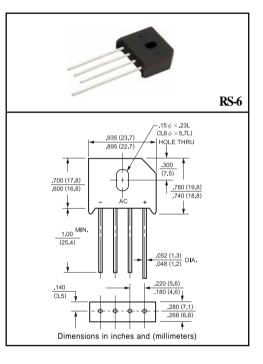


SINGLE-PHASE SILICON BRIDGE RECTIFIER

VOLTAGE RANGE 50 to 1000 Volts CURRENT 6.0 Amperes

FEATURES

- * Low leakage
- * Low forward voltage
- * Mounting position: Any
- * Surge overload rating: 250 amperes peak
- * Silver-plated copper leads



MAXIMUM RATINGS AND ELECTRICAL CHARACTERISTICS

Ratings at 25 °C ambient temperature unless otherwise specified.

Single phase, half wave, 60 Hz, resistive or inductive load.

MAXIMUM RATINGS (At TA = 25°C unless otherwise noted)

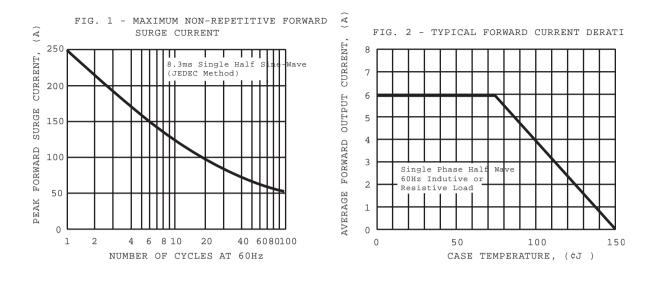
For capacitive load, derate current by 20%.

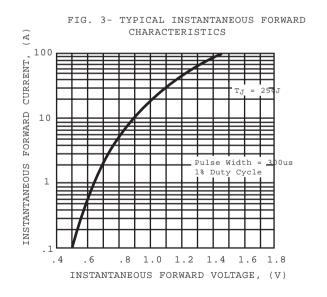
RATINGS	SYMBOL	RS601	RS602	RS603	RS604	RS605	RS606	RS607	UNITS
Maximum Recurrent Peak Reverse Voltage	Vrrm	50	100	200	400	600	800	1000	Volts
Maximum RMS Bridge Input Voltage	Vrms	35	70	140	280	420	560	700	Volts
Maximum DC Blocking Voltage	VDC	50	100	200	400	600	800	1000	Volts
Maximum Average Forward Rectified Output Current at Tc = 75°C	lo	6.0							Amps
Peak Forward Surge Current 8.3 ms single half sine-wave superimposed on rated load	IFSM	250							Amps
Operating and Storage Temperature Range	TJ,TSTG	-55 to + 150							٥C

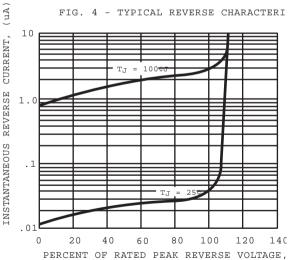
ELECTRICAL CHARACTERISTICS (At TA = 25°C unless otherwise noted)

CHARACTERISTICS		SYMBOL	RS601	RS602	RS603	RS604	RS605	RS606	RS607	UNITS
Maximum Forward Voltage Drop per element at 6.0A DC		VF	1.0							Volts
Maximum Reverse Current at Rated	@TA = 25°C	-	10							uAmps
DC Blocking Voltage per element	@Tc = 100°C	IR IR	0.2							mAmps

RATING AND CHARACTERISTIC CURVES (RS601 THRU RS607)







RECTRON-