PZB300

- Delta EMI suppressor, classes X2 and Y2, metallized paper
- 0.1 and 0.15 μF X2, 2200, 3300 and 4700 pF Y2, 275 VAC, +100 °C
- Class X2 and Y2
- Compact size
- Self-extinguishing encapsulation.
- PCB mounting or fast-on connection
- Excellent self-healing properties.

Ensures long life even when subjected to frequent overvoltages.

- High dU/dt capability.
- Good resistance to ionisation due to impregnated dielectric material.
- The impregnated paper ensures excellent stability giving oustanding reliability properties, especially in applications having continuous operation.

TYPICAL APPLICATIONS

Interference suppressors with X2 + 2 x Y2 capacitors in a delta configuration.

CONSTRUCTION

Multi-layer metallized paper. Encapsulated and impregnated in self-extinguishing material meeting the requirements of UL 94V-0.

TECHNICAL DATA

Rated voltage 275 VAC 50/60 Hz

Capacitance X value, µF

Capacitance Y value, pF 2200, 3300 and 4700

Capacitance tolerance ± 20%

Temperature range -40 to +100°C

Climatic category IEC 40/100/56/B

Approvals S, UL, CSA

Dissipation factor tano

Insulation resistance $> 12000 \, M\Omega$

Measured at 500 VDC after 60 s, +23°C

Test voltage between

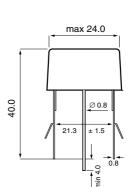
terminals

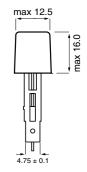
0.1 and 0.15

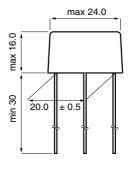
≤ 1.3 % at 1 kHz

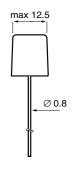
The 100% screening factory test is carried out at 2150 VDC for X2 capacitors and at 3000 VDC for Y2 capacitors. The voltage level is selected to meet the requirements in applicable equipment standards. All electrical characteristics are checked after

the test.











ENVIRONMENTAL TEST DATA

IEC 60068-2-6 **Vibration** 3 directions at 2 hour each No visible damage Test Fc 10 - 500 Hz at No open or short circuit

0.75 mm or 98 m/s²

(PZB300MC.. mounted on PC-board)

IEC 60068-2-29 4000 bumps at No visible damage **Bump** Test Eb 390 m/s² No open or short circuit

Solderability IEC 60068-2-20 Solder globule Wetting time < 1 s

method

Test Ta

Active EN 132400 flammability

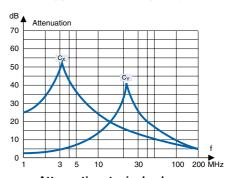
IEC 60384-14 (1993)

Passive flammability EN 132400

IEC 60068-2-3 Humidity +40°C and 56 days

90 - 95% R.H. Test Ca

Suppression vs. frequency



Attenuation, typical values, $0.1 \mu F + 2 \times 2200 pF$



ARTICLE TABLE

Capacitance		Max dimensions				Quantity per package			Weight	Max dU/dt		Approvals		Article code
\mathbf{c}^{x}	$\mathbf{C}^{^{\wedge}}$	in mm				R30	R06	TAG		V/μs		L SA		
μË	рF	В	Н	L	р	pcs	pcs	pcs	g	\mathbf{C}_{x}	\mathbf{C}^{A}	S	5 ő	
0.10	2200	12.5	16.0	24.0	20.0	150	1000	125	7.5	600	1000	$\sqrt{}$	$\sqrt{}$	PZB300MC11R30
0.10	3300	12.5	16.0	24.0	20.0	150	1000	125	7.5	600	1000		$\sqrt{}$	PZB300MC12R30
0.10	4700	12.5	16.0	24.0	20.0	150	1000	125	7.5	600	1000	$\sqrt{}$	$\sqrt{}$	PZB300MC13R30
0.15	2200	12.5	16.0	24.0	20.0	150	1000	125	7.5	600	1000		$\sqrt{}$	PZB300MC21R30
0.15	3300	12.5	16.0	24.0	20.0	150	1000	125	7.5	600	1000	$\sqrt{}$	$\sqrt{}$	PZB300MC22R30
0.15	4700	12.5	16.0	24.0	20.0	150	1000	125	7.5	600	1000	V	$\sqrt{}$	PZB300MC23R30

APPROVALS/REFERENCE DOCUMENTS

Certification Body	Specification	Approval reference
S	EN 132400	9650188-01
UL	UL 1283	E 100117
CSA	C 22.2 No. 8	53108

MARKING

- RIFA
- RIFA article code
- Rated capacitance (X and Y)
- Rated voltage
- X2 and Y2
- · SH, for self healing
- Climatic category according to IEC 60068-1, appendix A
- Passive flammability class
- Approval marks
- Circuit diagram
- Manufacturing code (year, month)

ORDERING INFORMATION

The article code for the standard part is given in the article table. Fast-on: Add TAG instead of R30 in the standard article code. For other options, see page 21.

PACKING

Capacitors in standard design are packed bulk in a box with dimensions $245 \times 145 \times 80$ mm. Quantity/package as per article table.

Capacitors with lead length 5 or 6 mm are packed on trays piled in a box with dimensions 300 x 260 x 195 mm. Quantity/package as per article table.

