Thick film thermal printhead (8dots / mm)

KF2008-GH40A

The KF2008-GH40A is a standard type A4-size thick-film thermal printhead, developed mainly for facsimiles.

Applications

Facsimiles

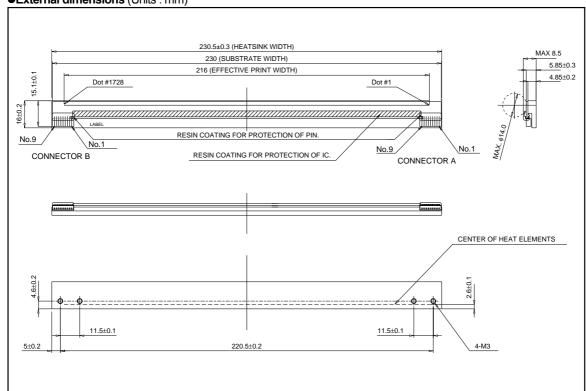
Electric whiteboard

Measuring terminal printers

Features

- 1) A new pin connector structure greatly reduces the size and weight.
- 2) A newly developed 144-bit IC levels the strobe partition and reduces the noise level.
- 3) One rank resistance value of $3000\Omega \pm 3\%$ eliminates the inconvenience of rank selection.

●External dimensions (Units : mm)



●Equivalent circuit DOT #1 DOT #1728 VH ۷Н GND GND 12 STB4 STB1 STB3 STB2 LAT LATCH REGISTER CLK DI SHIFT REGISTER ТМ THERMISTOR 30kΩ B:3950 ТМ CONNECTOR B CONNECTOR A

Fig.1

●Pin assignments

CONNECTOR B				
No.	Circuit			
1	GND			
2	GND			
3	TM			
4	V _{DD}			
5	STB4			
6	STB3			
7	DI			
8	VH			
9	VH			

CONNECTOR A				
No.	Circuit			
1	VH			
2	VH			
3	CLK			
4	LAT			
5	STB2			
6	STB1			
7	TM			
8	GND			
9	GND			

●Timing chart

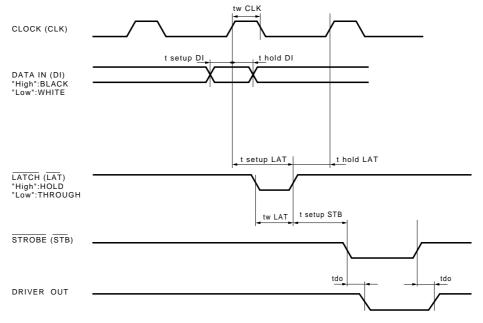


Fig.2

Characteristics

Parameter	Symbol	Typical	Unit
Effective printing width	_	216.0	mm
Dot pitch	_	0.125	mm
Total dot number	_	1728	dots
Average resistance value	Rave	3000	Ω
Applied voltage	V _H	24.0	V
Applied power	Po	0.17	W/dot
Print cycle	SLT	10	ms
Pulse width	Ton	1.95	ms
Maximum number of dots energized simultaneously	_	432	dots
Maximum clock frequency	_	4	MHz
Maximum roller diameter	_	ф14.0	mm
Running life / pulse life	_	30/3×10 ⁷	km/pulses
Operating temperature	_	5~45	°C

•Electrical characteristic curves

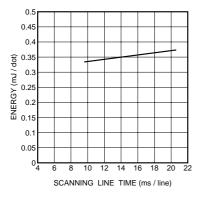


Fig.3 Adaptive speed chart

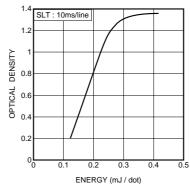


Fig.4 Representative density curve

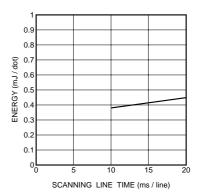


Fig.5 Maximum energy curve

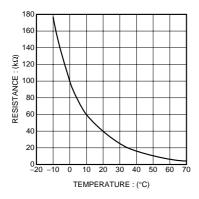


Fig.6 Thermistor curve

Notes

- No technical content pages of this document may be reproduced in any form or transmitted by any
 means without prior permission of ROHM CO.,LTD.
- The contents described herein are subject to change without notice. The specifications for the
 product described in this document are for reference only. Upon actual use, therefore, please request
 that specifications to be separately delivered.
- Application circuit diagrams and circuit constants contained herein are shown as examples of standard
 use and operation. Please pay careful attention to the peripheral conditions when designing circuits
 and deciding upon circuit constants in the set.
- Any data, including, but not limited to application circuit diagrams information, described herein are intended only as illustrations of such devices and not as the specifications for such devices. ROHM CO.,LTD. disclaims any warranty that any use of such devices shall be free from infringement of any third party's intellectual property rights or other proprietary rights, and further, assumes no liability of whatsoever nature in the event of any such infringement, or arising from or connected with or related to the use of such devices.
- Upon the sale of any such devices, other than for buyer's right to use such devices itself, resell or
 otherwise dispose of the same, no express or implied right or license to practice or commercially
 exploit any intellectual property rights or other proprietary rights owned or controlled by
- ROHM CO., LTD. is granted to any such buyer.
- Products listed in this document use silicon as a basic material.
 Products listed in this document are no antiradiation design.

The products listed in this document are designed to be used with ordinary electronic equipment or devices (such as audio visual equipment, office-automation equipment, communications devices, electrical appliances and electronic toys).

Should you intend to use these products with equipment or devices which require an extremely high level of reliability and the malfunction of with would directly endanger human life (such as medical instruments, transportation equipment, aerospace machinery, nuclear-reactor controllers, fuel controllers and other safety devices), please be sure to consult with our sales representative in advance.

About Export Control Order in Japan

Products described herein are the objects of controlled goods in Annex 1 (Item 16) of Export Trade Control Order in Japan.

In case of export from Japan, please confirm if it applies to "objective" criteria or an "informed" (by MITI clause) on the basis of "catch all controls for Non-Proliferation of Weapons of Mass Destruction.

