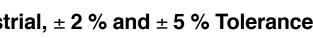
Vishay Dale

Metal Film Resistors, Industrial, \pm 2 % and \pm 5 % Tolerance





FEATURES

- 0.25 watt at + 70 °C power rating Dual rated for 0.5 watt
- ± 2 % and ± 5 % tolerance
- ± 100 ppm/°C and ± 200 ppm/°C temperature coefficient



- Tape and reel packaging for automatic insertion (52.4 mm inside tape spacing per EIA-296-E)
- · Flame retardant epoxy conformal coating
- Standard 4 band color code marking for ease of identification after mounting
- · Lead-(Pb)-free version is RoHS compliant

STANDARD ELECTRICAL SPECIFICATIONS							
GLOBAL MODEL	HISTORICAL MODEL	POWER RATING P _{70 °C} W	LIMITING ELEMENT VOLTAGE MAX. V≌	TEMPERATURE COEFFICIENT ppm/°C	TOLERANCE %	RESISTANCE RANGE Ω	E-SERIES
CCF07	CCF-07	0.25 / 0.5	250	± 100	± 2, ± 5	10R - 1M	24
CCF07	CCF-07	0.25 / 0.5	250	± 200	± 5	1.1M - 2M	24

TECHNICAL SPECIFICATIONS			
PARAMETER	UNIT	CCF07	
Rated Dissipation at 70 °C	W	0.25 / 0.5	
Maximum Working Voltage	V≌	≤ 250	
Insulation Voltage (1 min)	V _{eff}	500	
Dielectric Strength	VAC	450	
Insulation Resistance	Ω	≥ 10 ¹¹	
Operating Temperature Range	°C	- 65 / + 150	
Terminal Strength (pull test)	Ib	2	
Weight	g	0.35 max	

GLOBAL PART NUMBER INFORMATION					
New Global Part Numbering: CCF07240RGKR36 (preferred part numbering format)					
C C F 0 7 2 4 0 R G K R 3 6					
GLOBAL MODEL	RESISTANCE VALUE	TOLERANCE CODE	TEMPERATURE COEFFICIENT	PACKAGING	SPECIAL
CCF07	R = Decimal K = Thousand	G = ± 2 % J = ± 5 %	K = 100 ppm N = 200 ppm	E36 = Lead free, T/R (5000 pcs) R36 = Tin/Lead, T/R (5000 pcs)	Blank = Standard (Dash Number)
	M = Million 10R0 = 10 Ω 680K = 680K Ω 2M00 = 2.0M Ω				(up to 3 digits) from 1 - 999 as applicable
Historical Part Number example: CCF-07241G (will continue to be accepted)					
CCF-07		241		G	R36
HISTORICAL MODEL RESISTANCE VALUE TOLERANCE CODE			NCE CODE P	ACKAGING	

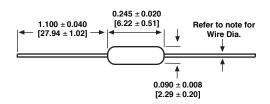
^{*} Pb containing terminations are not RoHS compliant, exemptions may apply



Metal Film Resistors, Industrial

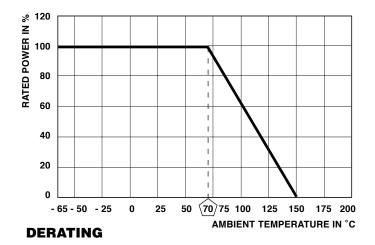
Vishay Dale

DIMENSIONS in inches [millimeters]



*Note: Wire Dia.

CCF07 (Sn/Pb) = 0.025 ± 0.002 [0.64 ± 0.05] CCF07 (Sn) = 0.023 ± 0.002 [0.60 ± 0.05]



MARKING

- Color band

RESISTANCE VALUES

Vishay Dale Model CCF07 is available in the standard 24 resistance values per decade. Values are obtained from the following decade table by multiplying by powers of 10. As an example: 24 can represent 24 ohm, 240 ohm, 24 kohm, 24 kohm or 240 kohm.

10	18	33	56
11	20	36	62
12	22	39	68
13	24	43	75
15	27	47	82
16	30	51	91

PERFORMANCE			
TEST*	MAX. ΔR (Typical Test Lots)		
Thermal Shock	± 1.0 %		
Short Time Overload	± 0.5 %		
Low Temperature Operation	± 0.5 %		
Moisture Resistance	± 1.5 %		
Resistance to Soldering Heat	± 0.5 %		
Shock / Bump	± 0.5 %		
Vibration	± 0.5 %		
Terminal Strength	± 0.5 %		
Dielectric Withstanding Voltage	± 0.5 %		
Life	± 1.5 %**		

^{*} Test Methods per MIL-STD-202G/IEC 60115/DIN EN 140000 (as applicable).

^{**} Life ΔR is ± 2.0 % for 1/2 watt rating.

Legal Disclaimer Notice



Vishay

Notice

Specifications of the products displayed herein are subject to change without notice. Vishay Intertechnology, Inc., or anyone on its behalf, assumes no responsibility or liability for any errors or inaccuracies.

Information contained herein is intended to provide a product description only. No license, express or implied, by estoppel or otherwise, to any intellectual property rights is granted by this document. Except as provided in Vishay's terms and conditions of sale for such products, Vishay assumes no liability whatsoever, and disclaims any express or implied warranty, relating to sale and/or use of Vishay products including liability or warranties relating to fitness for a particular purpose, merchantability, or infringement of any patent, copyright, or other intellectual property right.

The products shown herein are not designed for use in medical, life-saving, or life-sustaining applications. Customers using or selling these products for use in such applications do so at their own risk and agree to fully indemnify Vishay for any damages resulting from such improper use or sale.

www.vishay.com Revision: 08-Apr-05