# Product Preview

# SWITCHMODE™ Soft Recovery Power Rectifier D2PAK-SL Straight Lead

Designed for use as free wheeling diodes in variable speed motor control applications and other average frequency switching power supplies. These state—of—the—art devices have the following features:

- Soft Recovery with Guaranteed Low Reverse Recovery Charge (QRR) and Peak Reverse Recovery Current (IRRM)
- 150°C Operating Junction Temperature
- Epoxy meets UL94, Vo @ 1/8"
- · Low Forward Voltage
- · Low Leakage Current
- High Temperature Glass Passivated Junction

# **Mechanical Characteristics:**

- Case: Molded Epoxy
- Weight: 1.9 Grams (approximately)
- Finish: All External Surfaces Corrosion Resistant and Terminal Leads Readily Solderable
- Lead Temperature for Soldering Purposes: 260°C Max. for 10 Seconds
- Shipped in 50 Units per Plastic Tube
- Marking: MSRB860

# MSRB860-1

SOFT RECOVERY POWER RECTIFIER 8.0 AMPERES 600 VOLTS



# **MAXIMUM RATINGS**

Rating	Symbol	Value	Unit
Peak Repetitive Reverse Voltage Working Peak Reverse Voltage DC Blocking Voltage	VRRM VRWM VR	600	V
Average Rectified Forward Current (At Rated V <sub>R</sub> , T <sub>C</sub> = 125°C)	I <sub>O</sub>	8.0	А
Peak Repetitive Forward Current (At Rated V <sub>R</sub> , Square Wave, 20 kHz, T <sub>C</sub> = 125°C)	IFRM	16	Α
Non-Repetitive Peak Surge Current (Surge applied at rated load conditions, halfwave, single phase, 60 Hz)	IFSM	100	А
Storage / Operating Case Temperature	T <sub>stg</sub> , T <sub>C</sub>	– 65 to 150	°C
Operating Junction Temperature	TJ	- 65 to 150	°C

### THERMAL CHARACTERISTICS

Thermal Resistance — Junction–to–Case	R <sub>0</sub> JC	1.6	°C/W
Thermal Resistance — Junction–to–Ambient	$R_{\theta JA}$	72.8	

#### **ELECTRICAL CHARACTERISTICS**

Maximum Instantaneous Forward Voltage (1) (I <sub>F</sub> = 8.0 A)	٧F	T <sub>J</sub> = 25°C	T <sub>J</sub> = 150°C	V
Typical		1.7 1.4	1.3 1.1	
Maximum Instantaneous Reverse Current (V <sub>R</sub> = 600 V)	IR	TJ = 25°C	T <sub>J</sub> = 150°C	μΑ
Typical		10 <i>2.0</i>	1000 <i>80</i>	
Maximum Reverse Recovery Time (2) (V <sub>R</sub> = 400 V, I <sub>F</sub> = 8.0 A, di/dt = 200 A/μs)	t <sub>rr</sub>	TJ = 25°C	T <sub>J</sub> = 125°C	ns
Typical		120 <i>95</i>	190 <i>125</i>	
Typical  Typical Recovery Softness Factor ( $V_R = 400 \text{ V}$ , $I_F = 8.0 \text{ A}$ , $di/dt = 200 \text{ A}/\mu \text{s}$ )	s = tb/ta			
71	s = tb/ta	95	125	A

This document contains information on a product under development. Motorola reserves the right to change or discontinue this product without notice.

Switchmode is a trademark of Motorola, Inc.



<sup>(1)</sup> Pulse Test: Pulse Width ≤ 380 μs, Duty Cycle ≤ 2%

<sup>(2)</sup> TRR measured projecting from 25% of IRRM to zero current

# TYPICAL ELECTRICAL CHARACTERISTICS

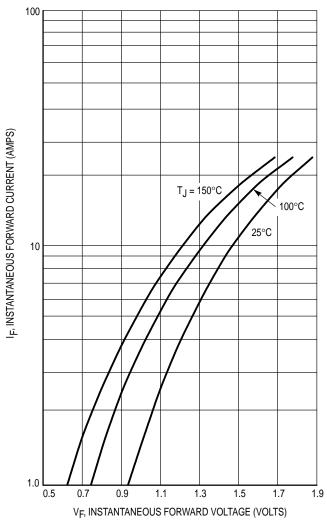


Figure 1. Typical Forward Voltage

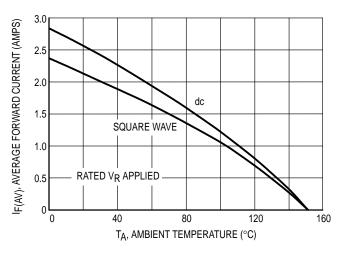
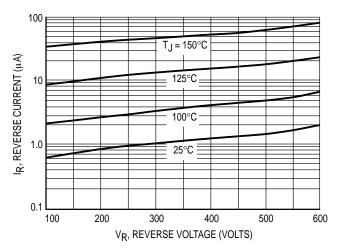


Figure 4. Current Derating, Ambient



**Figure 2. Typical Reverse Current** 

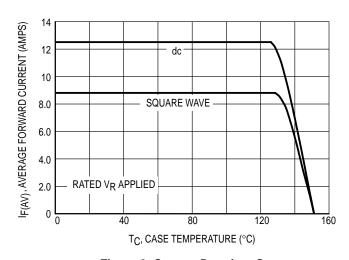


Figure 3. Current Derating, Case

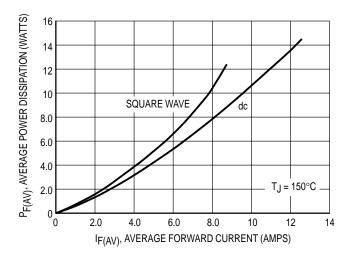
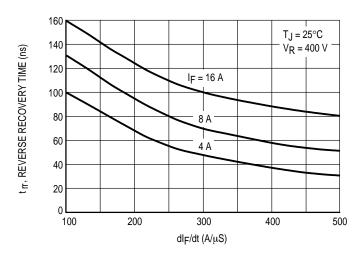
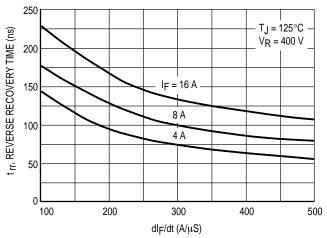


Figure 5. Power Dissipation

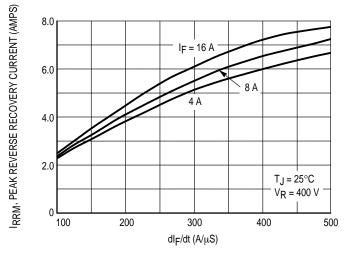
# TYPICAL ELECTRICAL CHARACTERISTICS





**Figure 6. Typical Reverse Recovery Time** 

Figure 7. Typical Reverse Recovery Time



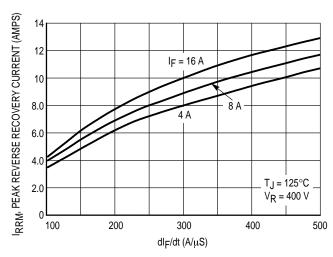
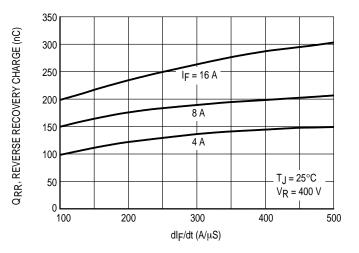


Figure 8. Typical Peak Reverse Recovery Current

Figure 9. Typical Peak Reverse Recovery Current



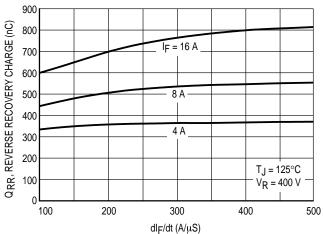
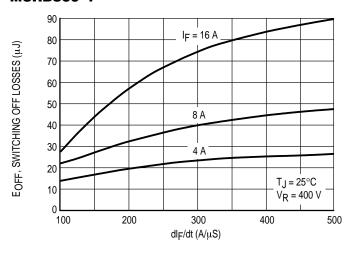


Figure 10. Typical Reverse Recovery Charge

Figure 11. Typical Reverse Recovery Charge

# MSRB860-1



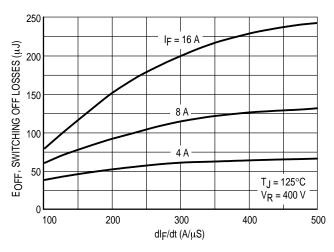


Figure 12. Typical Switching Off Losses

Figure 13. Typical Switching Off Losses

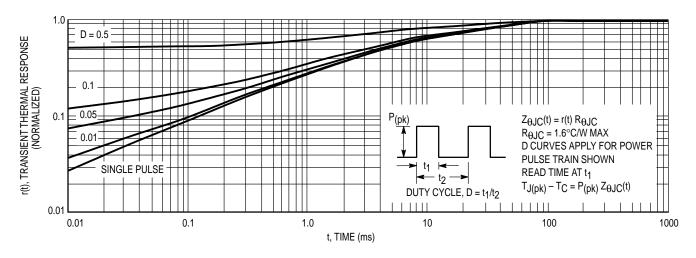
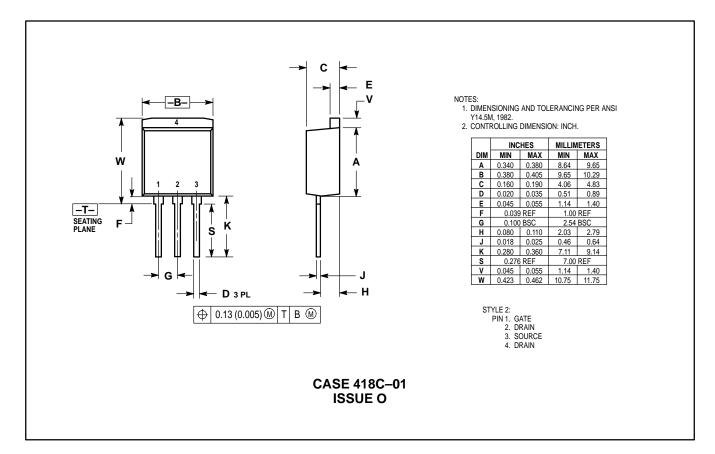


Figure 14. Thermal Response

# **PACKAGE DIMENSIONS**



Motorola reserves the right to make changes without further notice to any products herein. Motorola makes no warranty, representation or guarantee regarding the suitability of its products for any particular purpose, nor does Motorola assume any liability arising out of the application or use of any product or circuit, and specifically disclaims any and all liability, including without limitation consequential or incidental damages. "Typical" parameters which may be provided in Motorola data sheets and/or specifications can and do vary in different applications and actual performance may vary over time. All operating parameters, including "Typicals" must be validated for each customer application by customer's technical experts. Motorola does not convey any license under its patent rights nor the rights of others. Motorola products are not designed, intended, or authorized for use as components in systems intended for surgical implant into the body, or other applications intended to support or sustain life, or for any other application in which the failure of the Motorola product could create a situation where personal injury or death may occur. Should Buyer purchase or use Motorola products for any such unintended or unauthorized application, Buyer shall indemnify and hold Motorola and its officers, employees, subsidiaries, affiliates, and distributors harmless against all claims, costs, damages, and expenses, and reasonable attorney fees arising out of, directly or indirectly, any claim of personal injury or death associated with such unintended or unauthorized use, even if such claim alleges that Motorola was negligent regarding the design or manufacture of the part. Motorola and are registered trademarks of Motorola, Inc. Motorola, Inc. is an Equal Opportunity/Affirmative Action Employer.

Mfax is a trademark of Motorola, Inc.

#### How to reach us:

**USA/EUROPE/Locations Not Listed**: Motorola Literature Distribution; P.O. Box 5405, Denver, Colorado 80217. 1–303–675–2140 or 1–800–441–2447 **JAPAN**: Nippon Motorola Ltd.: SPD, Strategic Planning Office, 4–32–1, Nishi–Gotanda, Shinagawa–ku, Tokyo 141, Japan. 81–3–5487–8488

Mfax™: RMFAX0@email.sps.mot.com - TOUCHTONE 1-602-244-6609

Motorola Fax Back System - US & Canada ONLY 1-800-774-1848

- http://sps.motorola.com/mfax

ASIA/PACIFIC: Motorola Semiconductors H.K. Ltd.; 8B Tai Ping Industrial Park, 51 Ting Kok Road, Tai Po, N.T., Hong Kong. 852–26629298

INTERNET: SPS home-http://motorola.com/sps



MSRB860-1/D