

## **STLC4560**

### Single chip 802.11b/g WLAN radio

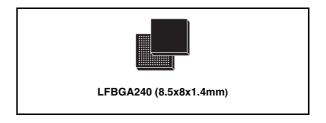
Data Brief

#### **Features**

- Extremely small footprint
- Ultra low power consumption
- Fully compliant with the IEEE 802.11b and 802.11g WLAN standards
- Support for 54, 48, 36, 24, 18, 12, 9, and 6 Mbit/s OFDM, 11 and 5.5 Mbit/s CCK and legacy 2 and 1 Mbit/s data rates
- Single chip 802.11b/g WLAN solution with fully integrated:
  - zero IF (ZIF) transceiver
  - voltage controlled oscillator (VCO)
  - high-speed A/D and D/A converters
  - OFDM and CCK baseband processor
  - ARM9 media access controller (MAC)
  - Mode selectable SPI or SDIO host interface (up to 48 Mbps)
  - passive components integration
  - PA bias control
  - flexible integrated power management unit
  - glueless FEM interface
- Intelligent power control, including 802.11 power save mode
- Fully integrated Bluetooth coexistence

#### **Applications**

- Cellular phones
- Personal digital assistants (PDA)
- Portable computers
- Hand-held data transfer devices
- Cameras
- Computer peripherals
- Cable replacement



#### **Description**

The STLC4560 is a single chip 802.11b/g WLAN radio for embedded, low-power and very small form factor mobile applications. The product conforms to the IEEE 802.11b and 802.11g protocols operating in the 2.45 GHz ISM frequency band supporting OFDM data rates of 54, 48, 36, 24, 18, 12, 9, and 6 Mbit/s as well as CCK data rates of 11 and 5.5 Mbit/s and legacy data rates of 2 and 1 Mbit/s.

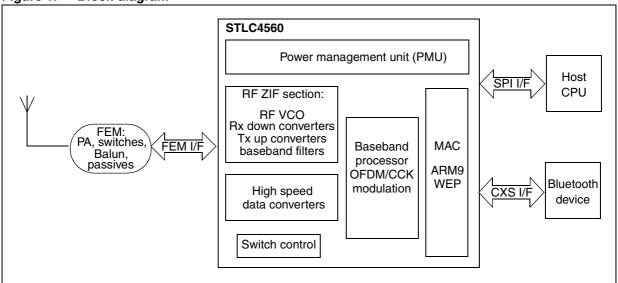
The STLC4560 is a fully integrated wireless radio including a ZIF transceiver, RF Synthesizer/VCO, high-speed data converters, an OFDM/CCK digital baseband processor, an ARM9-based MAC and a complete power management unit with integrated PA bias control. In addition some passive components are integrated further reducing the overall reference design cost and size. An external FEM completes a highly integrated chip set solution.

Host control is provided by a flexible SPI or SDIO serial interface. The SPI interface supports a maximum clock rate of 48 MHz whereas the 4-bit SDIO supports a maximum clock rate of 25 MHz. For maximum flexibility, the STLC4560 accepts system reference clock frequencies of 19.2, 26, 38.4 and 40 MHz. A reference design evaluation platform of hardware and software is provided to system integrators to rapidly enable wireless connectivity to mobile platforms.

Block diagram STLC4560

## 1 Block diagram

Figure 1. Block diagram



## 2 Electrical characteristics

Table 1. Absolute maximum ratings

Symbol	Parameter	Test condition	Min.	Тур.	Max.	Unit
V <sub>CC</sub>	PMU VBATT		-0.3	-	7.0	V
	Voltage on any other pin	Within shared voltage	-0.3	-	V <sub>cc</sub> + 0.3	V
	V <sub>CC</sub> to V <sub>CC</sub>	rails	-0.3	-	+0.3	V
	Any GND to GND		-0.3	-	+0.3	V

Table 2. Operating conditions and input power specifications

Symbol	Parameter	Test condition	Min.	Тур.	Max.	Unit
T <sub>OP</sub>	Operating temperature range		-30		85	°C
VBATT supply	Input supply voltage	Power management unit VBATT supply input	3.0	3.6	5.5	V
	Average standby mode current	VBATT = 3.6 V		10		μΑ
VDIG	Input supply voltage	SWx (x={1, 2, 3, 4}) supply input	1.7		VBATT	V

Electrical characteristics STLC4560

Table 2. Operating conditions and input power specifications (continued)

Symbol	Parameter	Test condition	Min.	Тур.	Max.	Unit
Power con	sumption					
VBATT	Input supply voltage	Power management unit VBATT supply input	3.0	3.6	5.5	V
	Standby current	25 °C, POWER_UP = 0V. The resulting current is mainly leakage		10		μΑ
	Sleep mode current	25 °C, POWERUP = 1.86 V. The radio is operating on the sleep clock at 32.768 kHz. Sleep mode is a subset of PSM.		120		μΑ
	Power save mode current	25 °C, 100 ms Beacon period, 75 byte Beacons @ 1 Mbit/s, short preamble, DTIM = 6		610		μΑ
	Receive or Idle current	25 °C, the radio is always on, receiving beacons, no TX		195		mA
	PSM Receive current	25 °C, PSM, receiving packets at 1.9Mbit/s at the application layer		76		mA
	Transmit current	25 °C, the radio is always on, transmitting 1.9Mbit/s at the application layer		199		mA
	PSM Transmit current	25 °C, PSM, transmitting 1.9Mbit/s at the application layer		49		mA
Supply						
VIO	Input supply voltage	VIO input supply determines host CMOS logic levels for: SPI_CSX, SPI_CLK, SPI_DIN, SPI_DOUT, HOST_IRQ, LF_XTAL_IN, FREQ, RF_ACTIVE, STATUS, TX_CONF	1.62	1.86	1.98	V
	Input supply current	VIO = 1.86 V		0.5	6	mA

## 3 Package mechanical data


In order to meet environmental requirements, ST offers these devices in ECOPACK® packages. These packages have a Lead-free second level interconnect. The category of second Level Interconnect is marked on the package and on the inner box label, in compliance with JEDEC Standard JESD97.

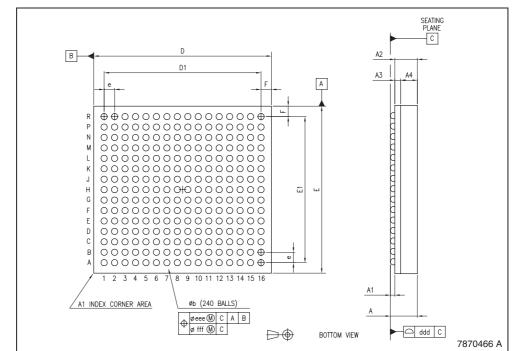
The maximum ratings related to soldering conditions are also marked on the inner box label. ECOPACK is an ST trademark. ECOPACK specifications are available at: www.st.com.

Figure 2. LFBGA240 mechanical data and package dimensions

				l		
DIM.		mm			inch	
	MIN.	TYP.	MAX.	MIN.	TYP.	MAX.
Α			1.4			0.055
A1	0.15			0.006		
A2		1.065			0.042	
А3		0.28			0.011	
A4			0.8			0.031
b	0.25	0.3	0.35	0.010	0.012	0.014
D	8.35	8.5	8.65	0.329	0.335	0.341
D1		7.5			0.295	
E	7.85	8	8.15	0.309	0.315	0.321
E1		7			0.276	
е		0.5			0.020	
F		0.5			0.020	
ddd			0.08			0.003
eee			0.15			0.006
fff			0.05			0.002

# OUTLINE AND MECHANICAL DATA





STLC4560 Ordering information

# 4 Ordering information

**Table 3. Ordering information** 

Order codes	Operating temperature range	Package	Packing
STLC4560TRAY	-30°C to 85°C	LFBGA240- (8.5x8x1.4mm)	Tray
STLC4560	-30°C to 85°C	LFBGA240- (8.5x8x1.4mm)	Tape and reel

# 5 Revision history

Table 4. Document revision history

Date	Revision	Changes
09-Jan-2008	1	Initial release.

#### Please Read Carefully:

Information in this document is provided solely in connection with ST products. STMicroelectronics NV and its subsidiaries ("ST") reserve the right to make changes, corrections, modifications or improvements, to this document, and the products and services described herein at any time, without notice.

All ST products are sold pursuant to ST's terms and conditions of sale.

Purchasers are solely responsible for the choice, selection and use of the ST products and services described herein, and ST assumes no liability whatsoever relating to the choice, selection or use of the ST products and services described herein.

No license, express or implied, by estoppel or otherwise, to any intellectual property rights is granted under this document. If any part of this document refers to any third party products or services it shall not be deemed a license grant by ST for the use of such third party products or services, or any intellectual property contained therein or considered as a warranty covering the use in any manner whatsoever of such third party products or services or any intellectual property contained therein.

UNLESS OTHERWISE SET FORTH IN ST'S TERMS AND CONDITIONS OF SALE ST DISCLAIMS ANY EXPRESS OR IMPLIED WARRANTY WITH RESPECT TO THE USE AND/OR SALE OF ST PRODUCTS INCLUDING WITHOUT LIMITATION IMPLIED WARRANTIES OF MERCHANTABILITY, FITNESS FOR A PARTICULAR PURPOSE (AND THEIR EQUIVALENTS UNDER THE LAWS OF ANY JURISDICTION), OR INFRINGEMENT OF ANY PATENT, COPYRIGHT OR OTHER INTELLECTUAL PROPERTY RIGHT.

UNLESS EXPRESSLY APPROVED IN WRITING BY AN AUTHORIZED ST REPRESENTATIVE, ST PRODUCTS ARE NOT RECOMMENDED, AUTHORIZED OR WARRANTED FOR USE IN MILITARY, AIR CRAFT, SPACE, LIFE SAVING, OR LIFE SUSTAINING APPLICATIONS, NOR IN PRODUCTS OR SYSTEMS WHERE FAILURE OR MALFUNCTION MAY RESULT IN PERSONAL INJURY, DEATH, OR SEVERE PROPERTY OR ENVIRONMENTAL DAMAGE. ST PRODUCTS WHICH ARE NOT SPECIFIED AS "AUTOMOTIVE GRADE" MAY ONLY BE USED IN AUTOMOTIVE APPLICATIONS AT USER'S OWN RISK.

Resale of ST products with provisions different from the statements and/or technical features set forth in this document shall immediately void any warranty granted by ST for the ST product or service described herein and shall not create or extend in any manner whatsoever, any liability of ST.

ST and the ST logo are trademarks or registered trademarks of ST in various countries.

Information in this document supersedes and replaces all information previously supplied.

The ST logo is a registered trademark of STMicroelectronics. All other names are the property of their respective owners.

© 2008 STMicroelectronics - All rights reserved

STMicroelectronics group of companies

Australia - Belgium - Brazil - Canada - China - Czech Republic - Finland - France - Germany - Hong Kong - India - Israel - Italy - Japan - Malaysia - Malta - Morocco - Singapore - Spain - Sweden - Switzerland - United Kingdom - United States of America

www.st.com