

ACT9200SSCL

The ACT9200SSCL is housed in a miniature, low profile SMD package, with a ceramic base utilising a seam welded metal lid for high reliability and better long-term stability. Spread Spectrum Technology is employed to assist with EMI emission reductions. This 7x5mm device is available with CMOS output with a supply voltage of 3.3V This version offers a lower jitter than the standard 9200SSC version. Taped and reeled packaging (1K reels) and loose quantities are available for purchase, to suit high and low volume production. Other Spread Spectrum devices available in DIL14 and 9.6x11.4x2.5 on request.

Compatible with Eu Directive 2002/EC - RoHS



SPECIFICATION

Parameter	Symb	bol Specification		Condition			
Supply Voltage	VDD	3.3Vpc ± 5%					
Frequency Range	fo		13.000 ~220	13.000 ~220.0 MHz			
Frequency Stability	Δf/fo		±25ppm, ±50ppm	or ±100ppm	Please specify		
Temp Operating Range	Topr		0 ~ +70°C or -4	40 ~ +85°C	Please specify		
Temp Storage Range	Tstg		-65 to +1	50°C	Freq Dependent		
Operating Current	lop		25mA ty	pical			
Spread Percentage		Total %	Down Spread %	Centre Spread %	_		
Down spread or		0.50	-0.5	±0.25	_		
		0.75	-0.75	±0.375	_		
		1.30	-1.25	±0.625	** For initial trial		
Centre spread need to be		2.00	-2	±1.0	samples the centre spread ±1.5% is		
specified when ordering.		2.50	-2.5	±1.25	recommended		
Tolerance ±30% of Total%		3.00	-3	±1.5**	_		
		3.50	-3.5	±1.75	_		
		3.80	-3.75	±1.875	_		
EMI Reduction		Equals 10Lo	og(Total%x Frequency (MHz))xHarmonic / 0.12	See examples		
Modulation Carrier Frequency			25.3 KHz min, 5	8.6KHz max	Frequency dependant		
Duty Cycle	Tw/t		45/55%	%			
Output Level '0'	VOL		0.4V max (at 2	20% VDD)			
Output Level '1'	VOH		2.4V min (at 8	0% VDD)			
Output Impedance			40 ohms t	ypical			
Rise & Fall Time (max)	TrTf		1.2nS max (20%VD	DD to 80%VDD)			
Output Load	N/CL		15pF CN				
Start-up Time	Tosc		5mS max, 2	mS Typ			
Tri-state		Not Available			Pin 1 must be O/C		
Static discharge Voltage		>2000V			MIL STD 883 Method 3015		
Againg	Fa	±5ppm			first year max @25°C		
Ageing	ı u		=opp		mor your man 020 0		

* Refer to Page 3

APPLICATIONS

- Networking
- Embedded Systems
 - GPS
 - LCD Displays
 - ADSL, PCMCIA
 - Digital Imaging
 - Instrumentation

Please note that all parameters can not necessarily be specified in the same device

Customer to Specify: Frequency, Frequency Stability, Operating Temperature Range, Centre or down Spread, Spread Percentage In line with our ongoing policy of product evolvement and improvement, the above specification is subject to change without notice.

ISO9001: 2000 Registered

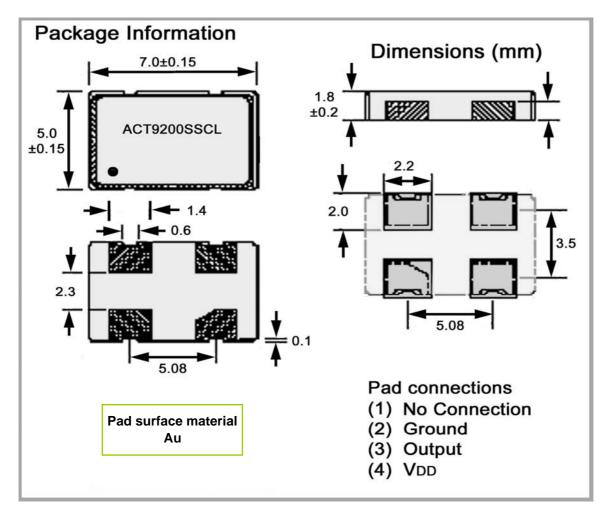
For quotations or further information please contact us at: 3 The Business Centre, Molly Millars Lane, Wokingham, Berks, RG41 2EY, UK

http://www.actcrystals.com

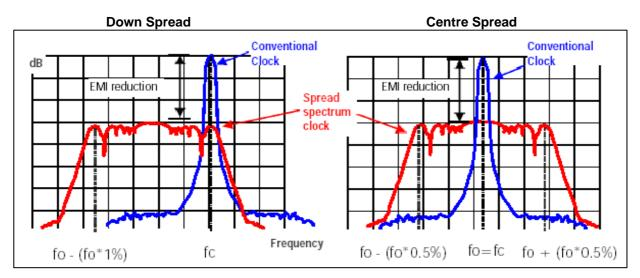
Issue:4 M6 Date:26/10/05



ACT9200SSCL



Principle of Spread Spectrum



In line with our ongoing policy of product evolvement and improvement, the above specification is subject to change without notice.

ISO9001: 2000 Registered

For quotations or further information please contact us at:

3 The Business Centre, Molly Millars Lane, Wokingham, Berks, RG41 2EY, UK

http://www.actcrystals.com



ACT9200SSCL


Principle of Spread Spectrum (continued from page 2

Spread Spectrum Clock (SSC), the mode energy of a spread spectrum clock is spread over a wider bandwidth, resulting from the frequency modulation technique. The modulation carrier frequency is in the KHz range which makes the modulation process transparent to the oscillator frequency. The controlled modulation process can be on all of one side of the nominal frequency (**DOWN SPREAD**) or equally spread either side of the nominal frequency (**CENTRE SPREAD**) . If **OVER-CLOCKING** is a problem to the system then the down spread is preferred.

Instantaneous Frequencies (100MHz Nominal Frequency)

Total Carood	Down Sp	read	Centre Spread		
Total Spread —	Min	Max	Min	Max	
70	Down Range	Up Range	Down Range	Up Range	
	-0.5%	0%	-0.25%	+0.25%	
0.5	-5000ppm	0ppm	-2500ppm	+2500ppm	
	99.500000	100.000000	99.750000	100.250000	
	-0.75%	0%	-0.375	+0.375	
0.75	-7500	0ppm	-3750	-3750	
	99.250000	100.000000	99.625000	100.375000	
	-1.25%	0%	-0.625%	+0.625	
1.25	-12500	0ppm	-6250	+12650	
	98.750000	100.000000	99.375000	100.625000	
	-2.0%	0%	-1.0%	+1.0%	
2.0	-20000	0ppm	-10000	+10000	
	98.000000	100.000000	-99.000000	101.000000	
	-2.5%	0%	-1.25%	+1.25%	
2.5	-25000	0ppm	-12500	+12500	
	99.000000	100.000000	99.500000	100.500000	
	-3.0%	0%	-1.5%	+1.5%	
3.0**	-30000ppm	0ppm	-15000ppm	+15000ppm	
	97.500000	100.000000	98.750000	101.250000	
	-3.5%	0%	-1.75%	+1.75%	
3.5	-35000ppm	0ppm	-17500	+17500	
	96.500000	100.000000	98.250000	101.750000	
	-3.75%	0%	-1.875%	+1.875%	
3.75	-30000ppm	0ppm	-15000ppm	+15000ppm	
	96.250000	100.000000	98.125000	101.875000	

EMI Reduction Data



ISO9001: 2000 Registered

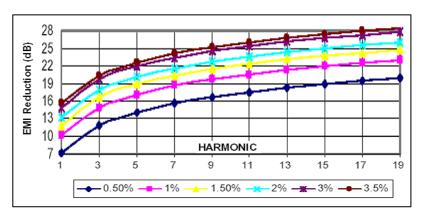
For quotations or further information please contact us at:

3 The Business Centre, Molly Millars Lane, Wokingham, Berks, RG41 2EY, UK

http://www.actcrystals.com

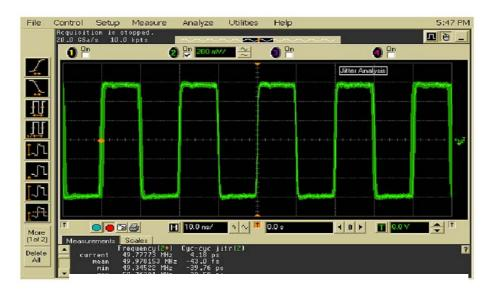


ACT9200SSCL

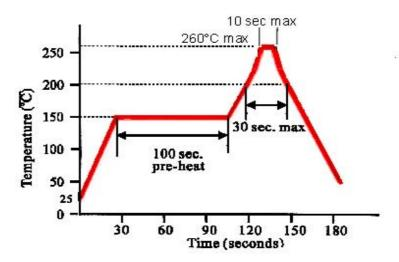


Example Jitter Measurement for 125MHz 9200SSCL

Cycle to Cycle Jitter 32ps min 39.76ps max for 10000 samples



Reflow Data



In line with our ongoing policy of product evolvement and improvement, the above specification is subject to change without notice.

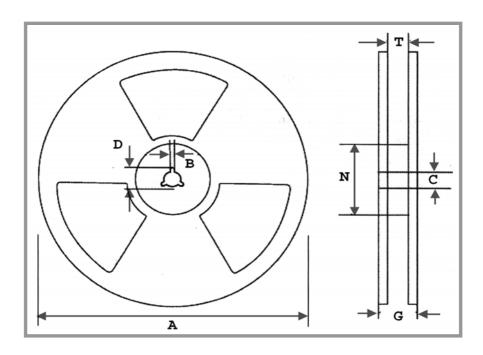
ISO9001: 2000 Registered

For quotations or further information please contact us at: 3 The Business Centre, Molly Millars Lane, Wokingham, Berks, RG41 2EY, UK



ACT9200SSCL TAPE & REEL SPECIFICATIONS

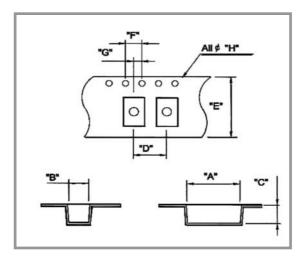
REEL



Α	B±0.5	D±1.0	C±0.2	N±1.0	T±0.1	G±2.0	mm
180	2.2	20.2	13	62	16.5	20.5	

ACT9200SSCL REFLOW SPECIFICATION

TAPE



A±0.1	B±0.1	C±0.1	D±1.0	E±0.1	F±0.1	G±0.05	H+0.1-0	mm
7.7	5.3	1.8	8.0	16.0	4.0	2.0	1.5	

In line with our ongoing policy of product evolvement and improvement, the above specification is subject to change without notice.

ISO9001: 2000 Registered

For quotations or further information please contact us at: 3 The Business Centre, Molly Millars Lane, Wokingham, Berks, RG41 2EY, UK

http://www.actcrystals.com

Issue:4 M6

Date:26/10/05