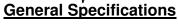


Model RFP-60-50TPR-S





Flanged Termination 60 Watts, 50Ω



Resistive Element

Substrate

Thick film

Beryllium oxide ceramic

Cover

Alumina Ceramic

Mounting Flange

Copper, Nickel plated per QQ-N-290

Lead(s):

99.9% pure silver (.006 thick)

Operating Temperature

-55 to +150°C (see chart)

Features:

- DC 6.0 GHz
- 60 Watts
- **BeO Ceramic**
- **Welded Silver Leads**
- **Non-Nichrome Resistive Element**
- Low VSWR
- 100% Tested

Electrical Specifications

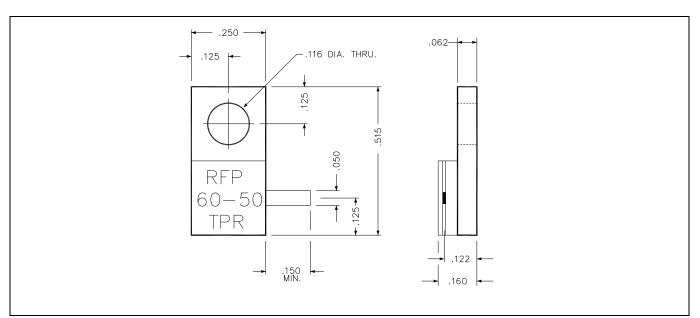
Resistance Value: 50 ohms, ± 5% Frequency Range: DC - 6.0 GHz

Power: 60 Watts V.S.W.R. 1.25:1

Notes: Tolerance is ± 0.010 ", unless otherwise specified. Designed to meet of exceed applicable portions of MIL-E-5400. All dimensions in inches. Lead length 0.150" minimum.

Specifications subject to change without notice.

Outline Drawing



60-50TPR-S (097) Rev B



USA/Canada: Toll Free: Europe:

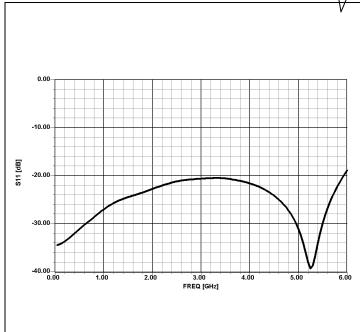
(315) 432-8909 (800) 544-2414 +44 2392-232392

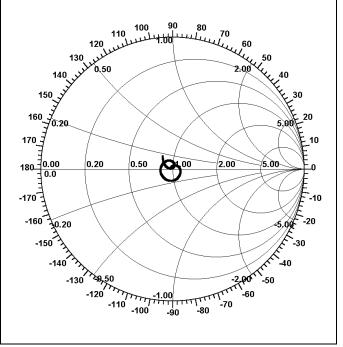
Model RFP-60-50TPR-S





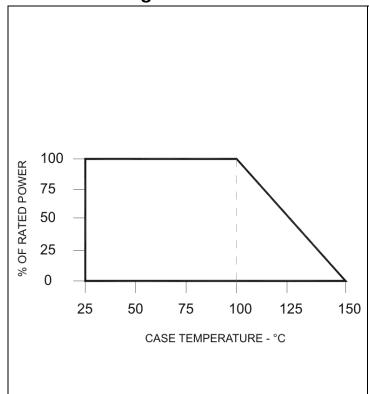
Typical Performance

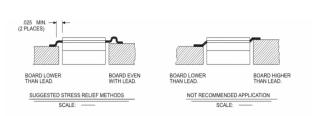




Power Derating







- 1. Make sure that the devices are mounted on flat surfaces (0.001" under the device) to optimize the heat transfer.
- 2. Drill & tap the heatsink for the appropriate thread size to be used.
- 3. Coat the heatsink with a minimum amount of high quality silicone grease (0.001" max. thickness).
- 4. Position the device on mounting surface and secure using socket head screws, flat & split washers. Torque screws to the appropriate value. Make sure that the device is flat against the heatsink. (Care should be taken to avoid upward pressure of the leads toward the lid.
- Solder leads in place using an adequate solder with a controlled temperature iron.

60-50TPR-S (097) Rev B

USA/Canada: Toll Free: Europe: (315) 432-8909 (800) 544-2414 +44 2392-232392

