## MAAM-008198-00A162



# Cascadable Amplifier 10 to 1200 MHz

Rev. V4

#### **Features**

- LOW NOISE: 3.5 dB (TYP.)
- HIGH EFFICIENCY: 15 mA (TYP.) @ +5 Volts
- GOOD DYNAMIC RANGE: 102.5 dB (TYP.) in 1 MHz BW
- LOW VSWR: <1.5:1 (TYP.)</li>

#### **Description**

1

The A16-2 RF amplifier is a discrete thin film hybrid design, which incorporates the use of thin film manufacturing processes for accurate performance and high reliability.

This single stage bipolar transistor feedback amplifier design displays impressive performance over a broadband frequency range. An active DC biasing network is used for temperature-stable performance, in addition to an RF Choke, used for power supply decoupling.

Both TO-8 and Surface Mount packages are hermetically sealed, and MIL-STD-883 environmental screening is available.

#### Ordering Information

Part Number	Package		
MAAM-008198-00A162	TO-8		
MAAM-008198-SMA162	Surface Mount		
MAAM-008198-0CA162	SMA Connectorized **		

<sup>\*\*</sup> The connectorized version is not RoHs compliant.

## Electrical Specifications: $Z_0 = 50\Omega$ , $V_{CC} = +5 V_{DC}$

Parameter	Units	Typical	Guaranteed	
		25°C	0º to 50°C	-54º to +85ºC*
Frequency	MHz	5-1300	10-1200	10-1200
Small Signal Gain (min)	dB	13.0	12.0	11.5
Gain Flatness (max)	dB	±0.2	±0.5	±0.7
Reverse Isolation	dB	16		
Noise Figure (max)	dB	3.5	4.0	4.5
Power Output @ 1 dB comp. (min)	dBm	6.0	5.0	4.5
IP3	dBm	+18		
IP2	dBm	+28		
Second Order Harmonic IP	dBm	+34		
VSWR Input / Output (max)		1.5:1 / 1.5:1	2.2:1 / 2.2:1	2.3:1 / 2.3:1
DC Current @ 15 Volts (max)	mA	15	17	18

#### **Product Image**



#### **Absolute Maximum Ratings**

Parameter	Absolute Maximum	
Storage Temperature	-62°C to +125°C	
Case Temperature	+125°C	
DC Voltage	+8 V	
Continuous Input Power	+13 dBm	
Short Term Input power (1 minute max.)	50 mW	
Peak Power (3 µsec max.)	0.5 W	
"S" Series Burn-In Temperature (case)	+125°C	

#### Thermal Data: $V_{CC} = +5 V_{DC}$

Parameter	Rating
Thermal Resistance $\theta_{jc}$	45°C/W
Transistor Power Dissipation Pd	0.051 W
Junction Temperature Rise Above Case T <sub>jc</sub>	+2°C

<sup>\*</sup> Over temperature performance limits for part number CA16-2, guaranteed from 0°C to +50°C only.

Commitment to produce in volume is not guaranteed.

<sup>•</sup> North America Tel: 800.366.2266 • Europe Tel: +353.21.244.6400

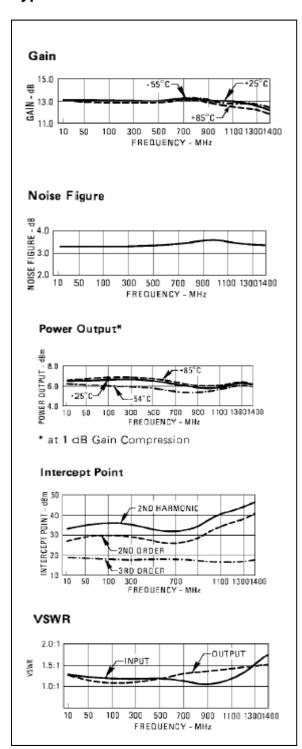
India Tel: +91.80.4155721
 China Tel: +86.21.2407.1588
 Visit www.macomtech.com for additional data sheets and product information.



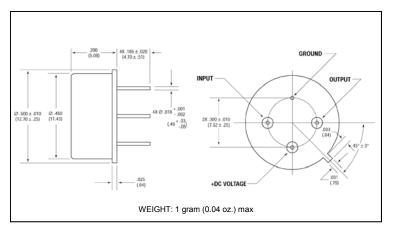
Cascadable Amplifier 10 to 1200 MHz

Rev. V4

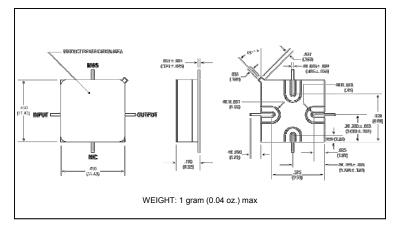
## Typical Performance Curves at +25°C



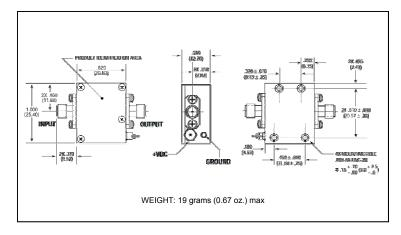
## Outline Drawing: TO-8 \*



### **Outline Drawing: Surface Mount**



## Outline Drawing: SMA Connectorized \*



- \* Dimensions are inches (millimeters) ±0.015 (0.38) unless otherwise specified.
  - North America Tel: 800.366.2266
    India Tel: +91.80.4155721
    China Tel: +86.21.2407.1588
    Visit www.macomtech.com for additional data sheets and product information.