

HA1630S08

Single CMOS High Drive Operational Amplifier

REJ03D0908-0100 Rev.1.00 Feb 22, 2008

Description

HA1630S08 is a low power single CMOS operational amplifier featuring high output current with typical current supply of 170 μ A (2.7 - 5.5 V). This IC designed to operate from a single power supply and have full swing outputs. Available in CMPAK-5 and MPAK-5 package, the miniature size of this IC not only allows compact integration in portable devices but also minimizes distance of signal sources (sensors), thus reducing external noise pick up prior to amplification. This IC exhibit excellent current drive-power ratio capable of 600 Ω load driving and yet resistant to oscillation for capacitive loads up to 400 pF.

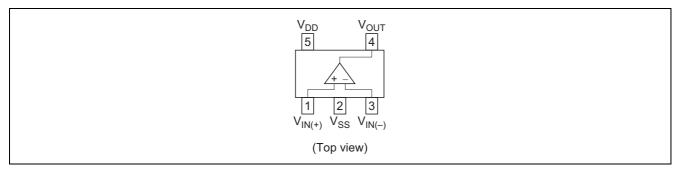
Features

- - $I_{OSINK} = 30 \text{ mA Typ} (V_{DD} = 3.0 \text{ V}, V_{OL} = 0.5 \text{ V})$
- Input common voltage range includes ground

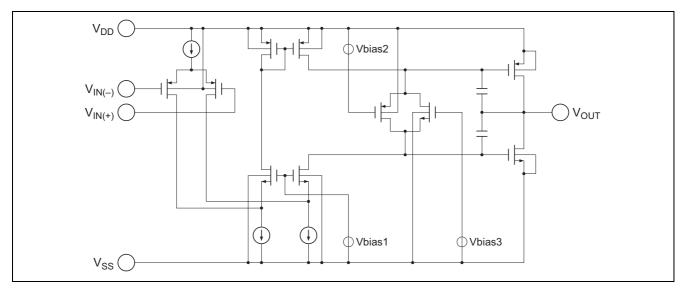
Ordering Information

Part No.	Package Name	Package Code	
HA1630S08CM	CMPAK-5	PTSP0005ZC-A	
HA1630S08LP	MPAK-5	PLSP0005ZB-A	

Pin Arrangement



Equivalent Circuit



Absolute Maximum Ratings

				$(Ta = 25^{\circ}C)$
Item	Symbol	Ratings	Unit	Note
Supply voltage	V _{DD}	7.0	V	
Differential input voltage	V _{IN(diff)}	$-V_{DD}$ to $+V_{DD}$	V	1
Input voltage	V _{IN}	-0.1 to +V _{DD}	V	
Output current	Ι _{ΟUT}	70	mA	
Power dissipation	PT	80 (CMPAK-5)	mW	2
		120 (MPAK-5)		
Operating temperature	Topr	-40 to +85	°C	
Storage temperature	Tstg	-55 to +125	٦°	

Note: 1. Do not apply input voltage exceeding V_{DD} or 7 V.

2. If Ta > 25°C,

CMPAK-5: -0.8 mW/°C MPAK-5: -1.2 mW/°C

Electrical Characteristics

DC Characteristics

 $(Ta = 25^{\circ}C, V_{DD} = 3.0 V, V_{SS} = 0 V)$ Item Symbol Min Тур Max Unit **Test Conditions** m٧ Input offset voltage V_{IO} 6 $V_{IN} = 1.5 \text{ V}, \text{ R}_L = 1 \text{ M}\Omega$ ____ ____ $V_{IN} = 1.5 V$ Input bias current I_{IB} _____ (1) _ pА $V_{IN} = 1.5 V$ Input offset current I_{10} ____ (1) _ pА Common mode input voltage range -0.1 1.8 V V_{CM} Supply current 170 500 μΑ $V_{IN(+)} = 1.0 \text{ V}, \text{ R}_L = \infty$ I_{DD} Vout = 2.5 V Output source current 15 30 _ mΑ IOSOURCE Output sink current 30 mΑ Vout = 0.5 V IOSINK 15 _____ $R_L = 100 \text{ k}\Omega$ 55 80 dB Open loop voltage gain A_{V} _ $V_{IN1} = 0 V, V_{IN2} = 1.8 V$ Common mode rejection ratio CMRR 50 80 dB Power supply rejection ratio PSRR 55 80 dB $V_{DD1} = 2.7 \text{ V}, V_{DD2} = 5.5 \text{ V}$ Output high voltage V_{OH} 2.9 _ _ V $\textrm{R}_{\textrm{L}}$ = 600 Ω to $\textrm{V}_{\textrm{SS}}$ Output low voltage 0.1 V $R_L = 600 \Omega$ to V_{DD} V_{OL} ____ ___

Note: (): Design specification

AC Characteristics

 $(Ta = 25^{\circ}C, V_{DD} = 3.0 V, V_{SS} = 0 V)$

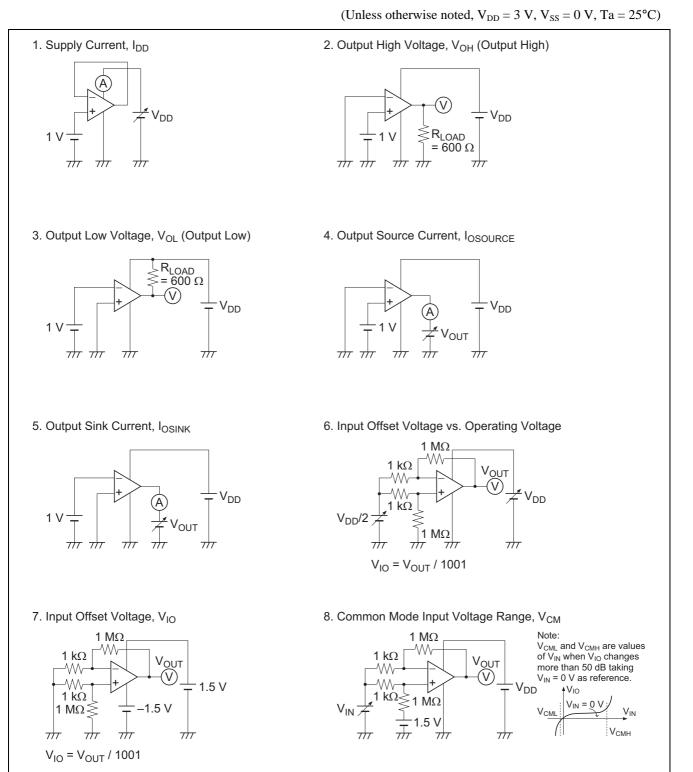
					$(1a - 23 C, V_{DD} - 3.0 V, V_{SS} - 0 V)$			
Item	Symbol	Min	Тур	Max	Unit	Test Conditions		
Slew rate	SRr	_	(1.5)	—	V/µs	$V_{IN} = 1.5 V, C_L = 15 pF$		
	SRf	—	(1.5)	—		$(V_{INL} = 0.2 \text{ V}, V_{INH} = 1.7 \text{ V})$		
Gain bandwidth product	GBW	—	(2.0)	—	MHz	$V_{IN} = 1.5 V, C_L = 15 pF$		

Note: (): Design specification

Table of Graphs

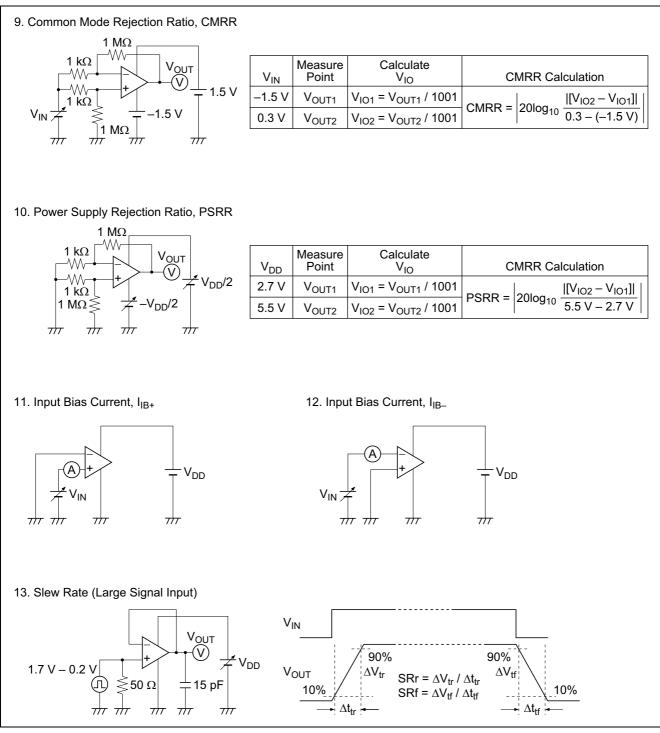
Electrical Cl	Characteristic Curves	Test Circuit No.		
Supply current	I _{DD}	vs. Supply voltage	1	1
		vs. Temperature	2	1
Output high voltage	V _{OH}	vs. Rload	3	2
Output low voltage	V _{OL}	vs. Rload	4	3
Output source current	IOSOURCE	vs. Output high voltage	5	4
		vs. Temperature	6	4
Output sink current	I _{OSINK}	vs. Output low voltage	7	5
		vs. Temperature	8	5
Input offset voltage	V _{IO}	vs. Supply voltage	9	6
		vs. Input voltage	10	6
		vs. Temperature	11	7
Common mode input voltage range	V _{CM}	vs. Supply voltage	12	8
		vs. Temperature	13	8
Common mode rejection ratio	CMRR	vs. Input voltage	14	9
Power supply rejection ratio	PSRR	vs. Supply voltage	15	10
Input bias current	I _{IB}	vs. Input voltage	16	11, 12
		vs. Temperature	17	11, 12
Slew rate (rising)	SRr	vs. Cload	18	13
		vs. Temperature	19	13
		Time waveform	20	13
Slew rate (falling)	SRf	vs. Cload	21	13
		vs. Temperature	22	13
		Time waveform	23	13
Open loop gain	Av	vs. Rload	24	14
		vs. Frequency	25, 26	14
Phase margin	PM	vs. Cload	27	14
Noise input voltage	VNI	vs. Frequency	28	15

Test Circuits



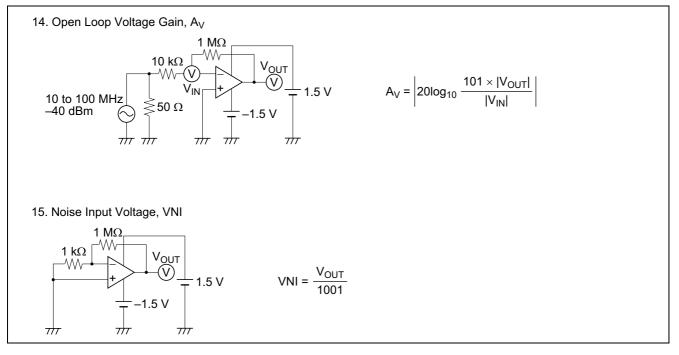
Test Circuits (cont.)

(Unless otherwise noted, $V_{DD} = 3 \text{ V}$, $V_{SS} = 0 \text{ V}$, $Ta = 25^{\circ}\text{C}$)

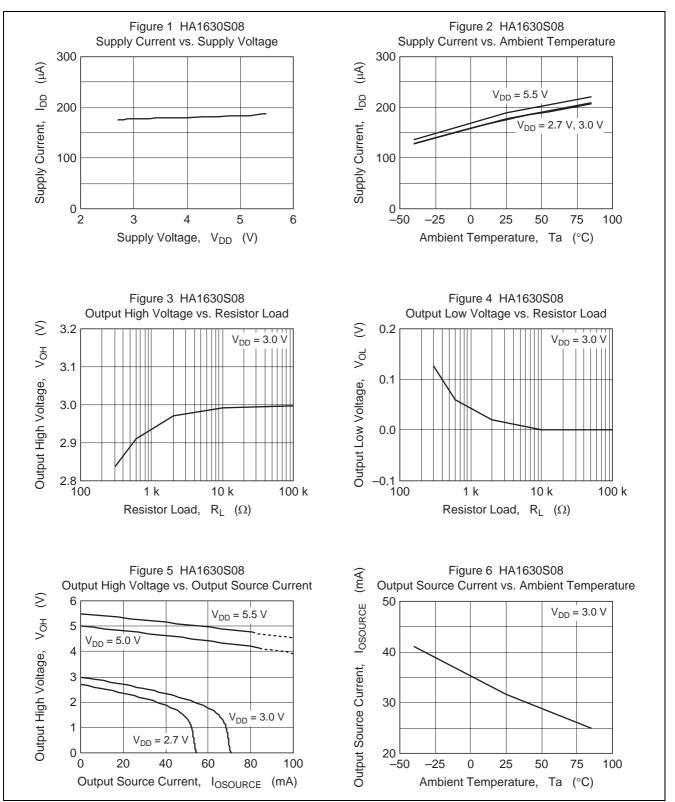


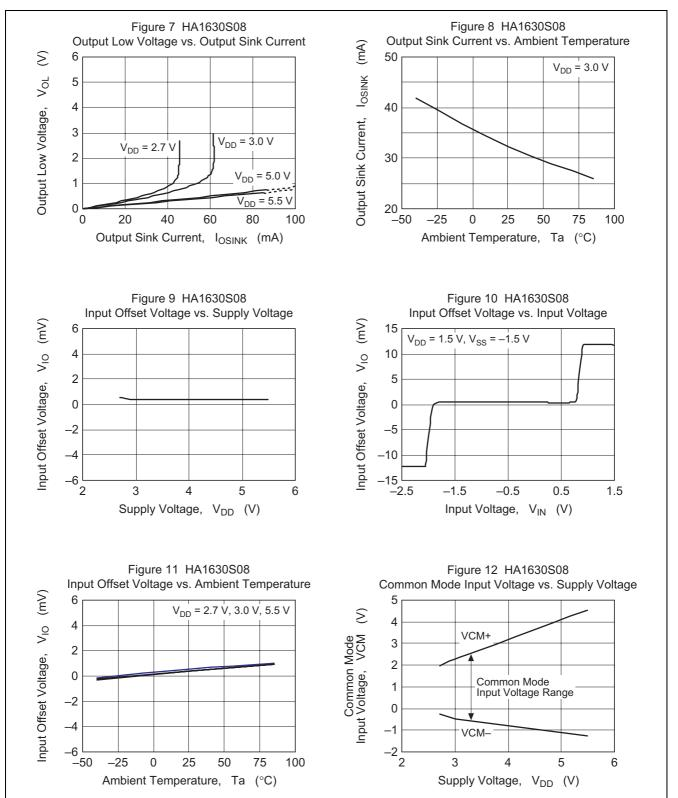
Test Circuits (cont.)

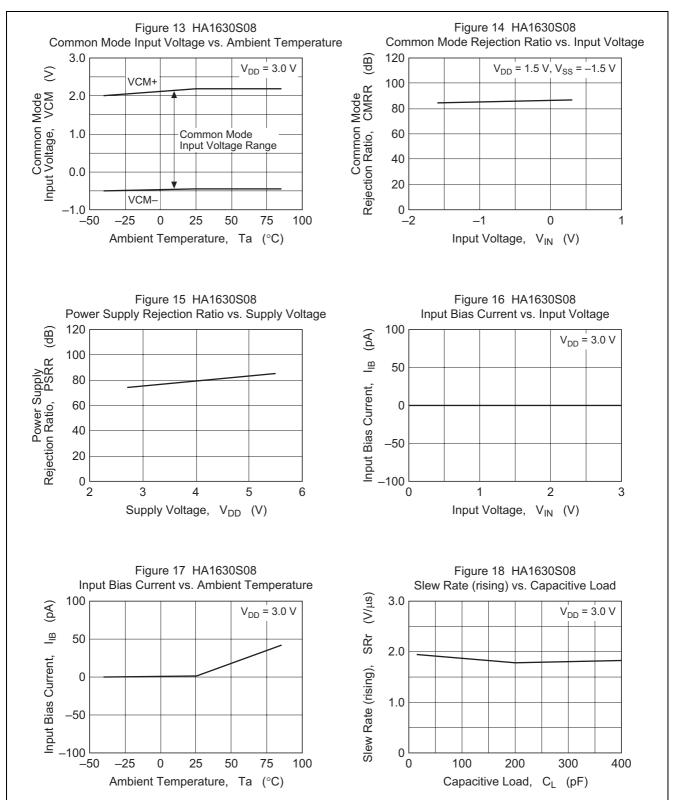
(Unless otherwise noted, $V_{DD} = 3 \text{ V}$, $V_{SS} = 0 \text{ V}$, $Ta = 25^{\circ}\text{C}$)

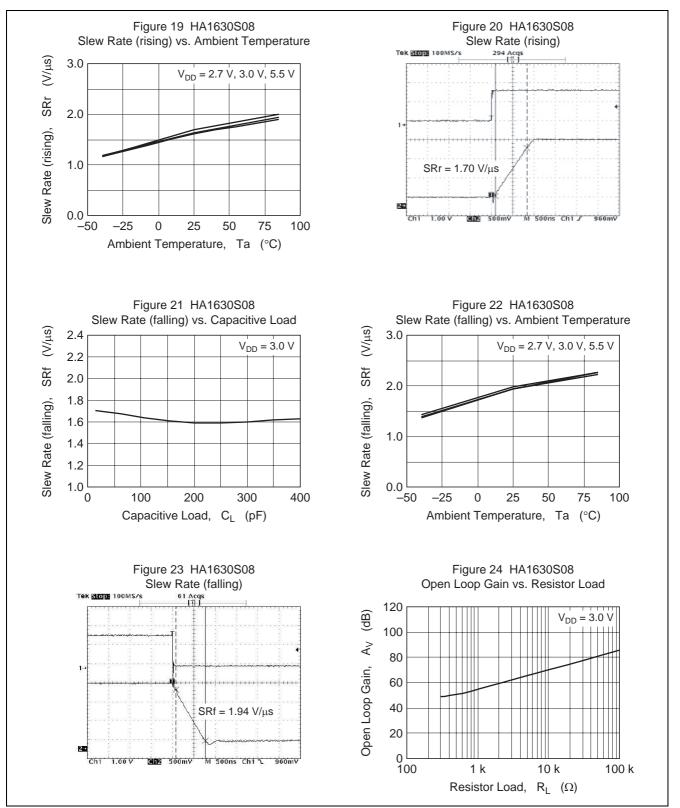


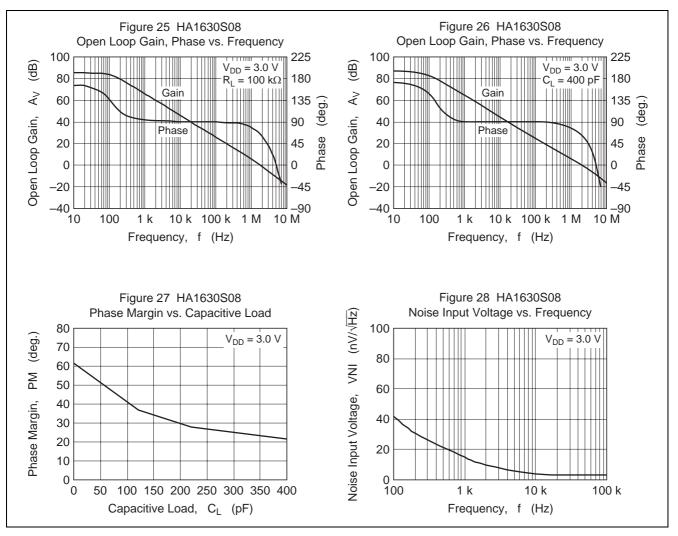
Characteristic Curves



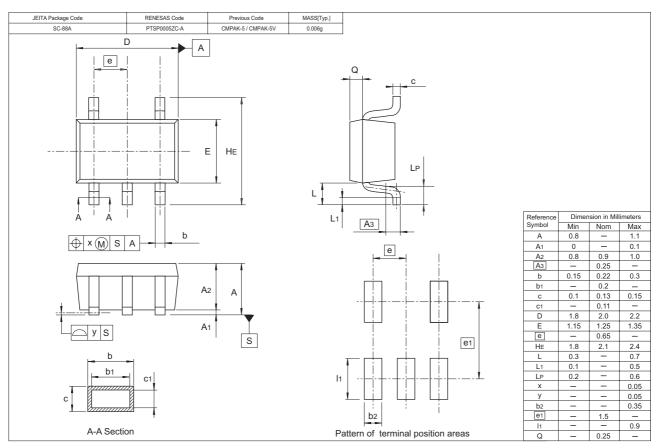


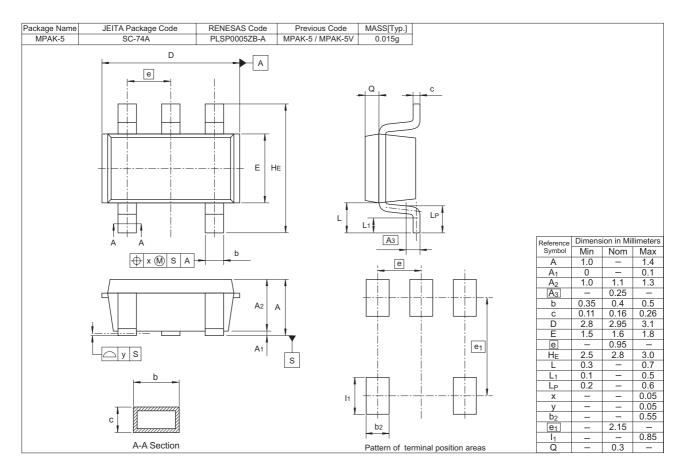




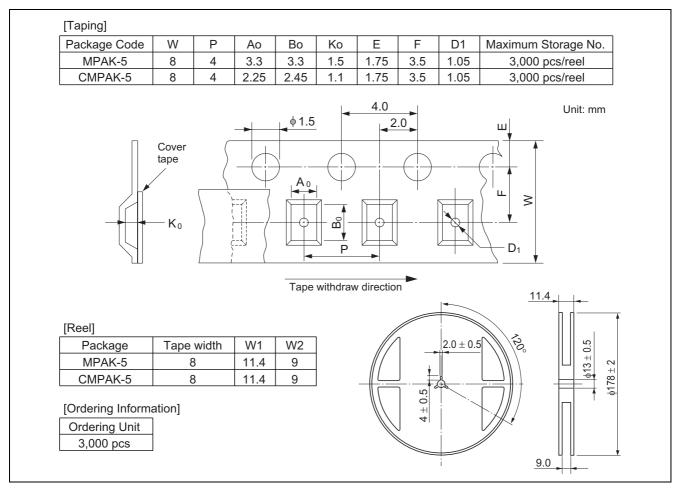


Package Dimensions

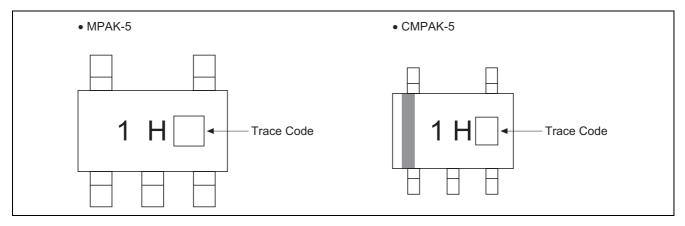




Taping & Reel Specification



Mark Indication



RenesasTechnology Corp. sales Strategic Planning Div. Nippon Bldg., 2-6-2, Ohte-machi, Chiyoda-ku, Tokyo 100-0004, Japan

- Benesas lechnology Corp. sales Strategic Planning Div. Nippon Bldg., 2-6-2, Ohte-machi, Chiyoda-ku, Tokyo 100-0004, Japan
 Pines
 This document is provided for reference purposes only so that Renesas customers may select the appropriate Renesas products for their use. Renesas neither makes warranties or representations with respect to the accuracy or completeness of the information in this document.
 But not infinited to, product data. diagrams, charts, programs, algorithms, and application scuch as the development of weapons of mass and regulations, and proceedures required by such laws and regulation.
 All information in this document, included in this document for the purpose of military application scuch as the development of weapons of mass and regulations, and proceedures required by such laws and regulations.
 All information included in this document such as product data, diagrams, charts, programs, algorithms, and application carcuit examples, is current as of the date this document, when exporting the products or the technology described herein, you should follow the applicable export control laws and regulations, and proceedures required by such laws and regulations.
 Renesas has used reasonable care in compiling the information in this document, but Renesas assumes no liability whattowere for any damages incurred as a fast used in this document, but Renesas assumes no liability whattowere of neitary application states are the explorability of the total system before deciding about the applicability or otherwise in systems the failue on malfunction of which may cause a direct threads for the purpose, leave and mediation in the date this document. Jou should evaluate the information in link document to use and regulations.
 When using or otherwise regulations in the information in this document. Dut Renesas as subletion data and applications and regulations and regulations and regulations.
 When using or otherwise regulation the



RENESAS SALES OFFICES

Refer to "http://www.renesas.com/en/network" for the latest and detailed information.

Renesas Technology America, Inc.

450 Holger Way, San Jose, CA 95134-1368, U.S.A Tel: <1> (408) 382-7500, Fax: <1> (408) 382-7501

Renesas Technology Europe Limited Dukes Meadow, Millboard Road, Bourne End, Buckinghamshire, SL8 5FH, U.K. Tel: <44> (1628) 585-100, Fax: <44> (1628) 585-900

Renesas Technology (Shanghai) Co., Ltd. Unit 204, 205, AZIACenter, No.1233 Lujiazui Ring Rd, Pudong District, Shanghai, China 200120 Tel: <86> (21) 5877-1818, Fax: <86> (21) 6887-7858/7898

Renesas Technology Hong Kong Ltd. 7th Floor, North Tower, World Finance Centre, Harbour City, Canton Road, Tsimshatsui, Kowloon, Hong Kong Tel: <852> 2265-6688, Fax: <852> 2377-3473

Renesas Technology Taiwan Co., Ltd. 10th Floor, No.99, Fushing North Road, Taipei, Taiwan Tel: <886> (2) 2715-2888, Fax: <886> (2) 3518-3399

Renesas Technology Singapore Pte. Ltd.

1 Harbour Front Avenue, #06-10, Keppel Bay Tower, Singapore 098632 Tel: <65> 6213-0200, Fax: <65> 6278-8001

Renesas Technology Korea Co., Ltd. Kukje Center Bldg. 18th Fl., 191, 2-ka, Hangang-ro, Yongsan-ku, Seoul 140-702, Korea Tel: <82> (2) 796-3115, Fax: <82> (2) 796-2145

Renesas Technology Malaysia Sdn. Bhd Unit 906, Block B, Menara Amcorp, Amcorp Trade Centre, No.18, Jln Persiaran Barat, 46050 Petaling Jaya, Selangor Darul Ehsan, Malaysia Tel: <603> 7955-9390, Fax: <603> 7955-9510

http://www.renesas.com