

规格书编号

SPEC NO:

产品规格书 SPECIFICATION

CUSTOMER 客 户:					
PRODUCT 产品:	SAW FILTER				
MODEL NO 型 号:	HDAF389A17Dc SIP5Dc				
PREPARED 编 制:	CHECKED 审 核:				
APPROVED 批准:	DATE 日期	∃: 2008-3-12			
客户确认 CUSTOMER RE	ECEIVED:				
审核 CHECKED	批准 APPROVED	日期 DATE			

无锡市好达电子有限公司 Shoulder Electronics Limited



更改历史记录 History Record

更改日期 Date	规格书编号 Spec. No.	产品型号 Part No.	客户产品型号 Customer No.	更改内容描述 Modify Content	备注 Remark



1.SCOPE

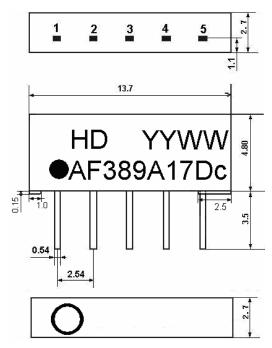
SHOULDER'S SAW filter series have broad line up products meeting all broadcast standard including NTSC,PAL and SECAM systems. These filters are composed of two interdigital transducers on a single-crystal. piezoelectrical chip. they are used in electronic equipments such as TV and so on.

2.Construction

2.1 Dimension and materials

Manufacturer's name: SHOULDER ELECTRONICS Co. LTD(CHINA)

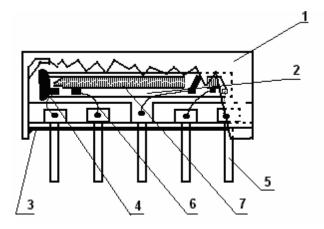
Type: AF389A17Dc



Unit: mm

- 1 Input
- 2 ground
- 3 Chip carrier ground
- 4 Output
- 5 Output

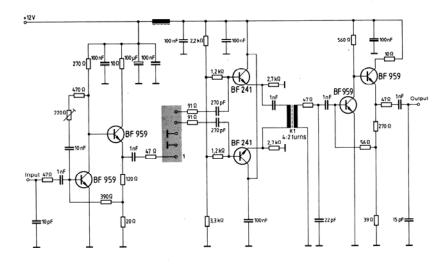
YY:year WW:week



Components	Materials
1.Outer casing	PPS
2.Substrate	Lithium niobate
3.Base	Epoxy resin
4.Absorber	Epoxy resin
5.Lead	Cu alloy+Au plate
6.Bonding wire	AlSi alloy
7.Electrode	Al

OAW HELEK

2.2. Circuit construction, measurement circuit



Test circuit for SIP-5 filter Input impedance of the symmetrical post-amplifier: 2 k $\!\Omega$ in parallel with 3 pF

3. Characteristics

Items	Conditions	Specifications
Standard atmospheric conditions	Unless otherwise specified, the standard rang of atmospheric conditions for making measurements and tests is as follows; Ambient temperature : 15°C to 35°C Relative humidity : 25% to 85% Air pressure : 86kPa to 106kPa	
Operating temperature rang	Operating temperature rang is the rang of ambient temperatures in which the filter can be operated continuously. $-10^{\circ}\text{C} \sim +60^{\circ}\text{C}$	There shall be no damage.
Storage temperature rang	Storage temperature rang is the rang of ambient temperatures at which the filter can be stored without damage. Conditions are as specified elsewhere in these specifications40°C ~+70°C	
Reference temperature	+25°C	



3.1 Maximum Rating

DC voltage	VDC	12	V	Between any terminals
AC voltage	Vpp	10	V	Between any terminals

3.2 Electrical Characteristics

Source impedance $Zs=50 \Omega$

Load impedance $Z_L=2k \Omega //3pF$ $T_A=25 ^{\circ}C$

a impedance		Z _L -2R // 3P1			1 A-25	
Item		Freq	min	typ	max	
Insertion attenuation Reference level		32.40MHz	11.5	13.0	14.5	dB
		33.40MHz	-1.2	-0.2	0.8	dB
			-0.6	0.4	1.4	dB
Dalatina attamuatian		38.90MHz	42.0	61.0	-	dB
Kelative att	Relative attenuation		20.0	30.0	-	dB
			40.0	56.0	-	dB
		40.40MHz	42.0	50.0	-	dB
Sidelobe 25.00		30.90MHz	38.0	44.0	-	dB
Sidelobe	38.90~	45.00MHz	38.0	46.0	_	dB
Temperature coefficient			-72		ppm/k	

3.3Environmental Performance Characteristics

Item	Condition	Specifications
High	The specimen shall be store at a temperature of	
temperature	80 ± 2 °C for 96 ±4 h. Then it shall be subjected to	
	standard atmospheric conditions for 1h, after	
	which measurement shall be made within 1h.	
Low	The specimen shall be store at a temperature of	Mechanical
temperature	-20±3°C for 96±4h. Then it shall be subjected to	characteristics and
	standard atmospheric conditions for 1h, after	specifications in
	which measurement shall be made within 1h.	electrical
Humidity	The specimen shall be store at a temperature of	characteristics shall
	40±2℃ with relative humidity of 90% to 96%	be satisfied. There
	for 96±4h. Then it shall be subjected to standard	shall be no
	atmospheric conditions for 1h, after which	excessive change in
	measurement shall be made within 1h.	appearance.
Thermal	The specimen shall be subjected to 8 continuous	
shock	cycles each as shown below. Then it shall be	
	subjected to standard atmospheric conditions for	
	1h, after which measurement shall be made	
	within 1h.	
	Temperature Duration	



	1	+25°C=>-40°C	0.5h		
	2	-40℃	4h		
	3	-40°C=>+85°C	2h		
	4	+85°C	4h		
	5	+85°C=>+25°C	0.5h		
	6	+25℃	1h		
Resistance to	Reflow	soldering method			
Soldering	Peak: 25	55 ±5 ℃, 220 ±5℃	2, 40s		
heat	At elect	rode temperature of	the specimen.		
	furnace profile f The sp atmosph measure 1.6 mm base epo	Pre-heating 1 to 2 min. 1 to 3 min. 1 to 2 min. 1 to 3 min. 1 to 2 min. 1 to	2 min. or more ed through the r shown in the stored at sta 1h, after whice. Test board sh l shall be glass	reflow above andard th the all be fabric	M. d. 050/ 6
Solder ability	Immerse the pins melt solder at 260°C+5/-0°C			More then 95% of	
	for 5 sec	С.			total area of the
					pins should be
					covered with solder



3.4Mechanical Test

Items	Conditions	Specifications
Vibration	600-3300rpm amplitude 1.5mm	
	3 directions 2 H each	
Drop	On maple plate from 1m high 3 times	
		There shall be no
Lead pull	Pull with 1kg force for 30 seconds	damage.
Lead bend	90° bending with 500g weigh 2 times	

3.5Voltage Discharge Test

Item	Condition	Specifications
Surge	Between any two electrode Table 1000pF 4Mohm	There shall be no damage

3.6 Frequency response

