Type: CS53, CS53N

♦ Product Description

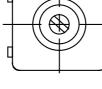
- 6.5×5.9mm Max.(L×W), 3.8mm Max. Height.(CS53)
- 6.2×5.9mm Max.(L×W), 3.8mm Max. Height.(CS53N)
- Inductance: 5 μ H Max.
- · Operating frequency:150MHz Max.
- In addition to the reference versions of parameters shown here, custom designs are available to meet your exact requirements.

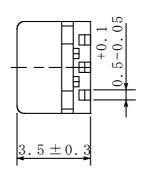
♦ Feature

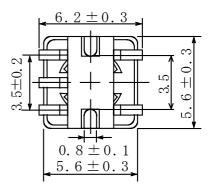
- · Variable type.
- Both shielded(CS53) and unshielded(CS53N) types are available.
- · RoHS Compliance

◆ Dimensions (mm)

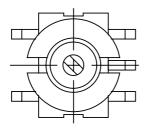


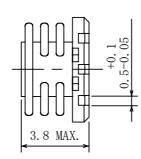


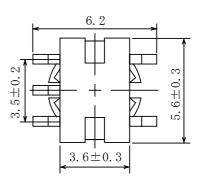




CS53





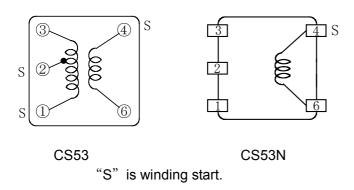


CS53N

- * Dimension does not include solder used on coil.
- * Pin pitch should be measured at the root of terminal.
- * Dimensions without tolerance are approx.

Type: CS53, CS53N

◆ Connection (Bottom View)



◆ Specification(CS53)

	(1-3)	Measuring Conditions	
Inductance	$1.14 \mu \text{ H} \pm 5\%$ Within	7.96MHz	
Unloaded Q	1 8 Ref .	7.96MHz	

◆ Specification(CS53N)

NO.	Part No.	Winding (T) (4-6)	Inductance (Typ.)(4-6)	Tuning Capacitance (4-6) (Within)	Qu(Min.) (4-6)	Measuring Frequency
01	TG-4OP-1298-Ø1	1	5.1nH	73pF±5%	35	120MHz
02	TG-4OP-1298-Ø2	2	27.6nH	59.5pF±1%	35	100MHz
03	TG-4OP-1298-Ø3	3	55.3nH	35.0pF±1%	40	100MHz
04	TG-4OP-1298-Ø4	4	94.6nH	22.1pF±1%	40	100MHz
05	TG-4OP-1298-Ø5	5	149.7nH	14.4pF±1%	40	100MHz