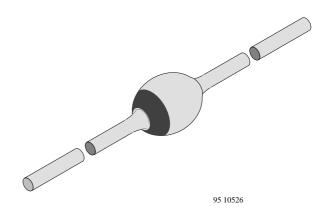


Vishay Telefunken

Fast Soft Recovery Rectifier

Features

- Controlled avalanche characteristics
- Miniature axial leaded
- Glass passivated
- Hermetically sealed glass envelope
- Low reverse current
- High reverse voltage



Applications

General purpose rectifier

Absolute Maximum Ratings

 $T_i = 25^{\circ}C$

Parameter	Test Conditions	Туре	Symbol	Value	Unit
Reverse voltage= Repetitive peak reverse voltage		BYT41A		50	V
		BYT41B		100	
		BYT41D		200	
		BYT41G	V _R = V _{RRM}	400	
		BYT41J		600	
		BYT41K		800	
		BYT41M		1000	
Peak forward surge current	t _p =8.3 ms, half sinewave		I _{FSM}	30	А
Average forward current	Lead length I = 10 mm, $T_L = 25^{\circ}C$		I _{FAV}	1.25	А
Non repetitive reverse avalanche energy	I _{(BR)R} =1A, inductive load		E _R	10	mJ
Junction and storage temperature range			T _j =T _{stg}	-55+175	°C

Maximum Thermal Resistance

 $T_i = 25^{\circ}C$

Parameter	Test Conditions	Symbol	Value	Unit
Junction ambient	Lead length I = 10 mm, T_L = constant	Б	60	· к/W
	on PC board with spacing 25mm	R _{thJA}	110	

Vishay Telefunken



Electrical Characteristics

$T_i = 25^{\circ}C$

Parameter	Test Conditions	Туре	Symbol	Min	Тур	Max	Unit
Forward voltage	I _F = 1 A		V _F			1.1	V
Reverse current	V _R =V _{RRM}		I _R			5	μΑ
	V _R =V _{RRM} , T _j =150°C					150	
Reverse breakdown voltage	I _R =100μΑ	BYT41A	V _{(BR)R}	50			V
		BYT41B		100			
		BYT41D		200			
		BYT41G		400			
		BYT41J		600			
		BYT41K		800			
		BYT41M		1000			
Reverse recovery time	I _F =0.5A, I _R =1A, i _R =0.25A		t _{rr}			2	μs

Characteristics ($T_j = 25^{\circ}C$ unless otherwise specified)

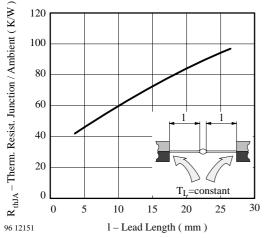
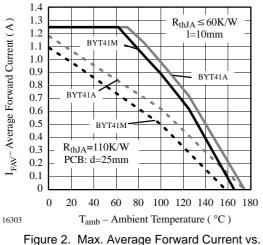
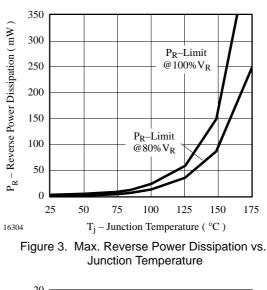


Figure 1. Max. Thermal Resistance vs. Lead Length







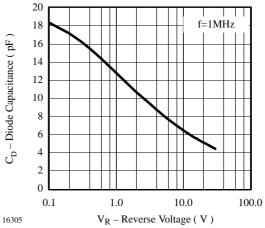


Figure 4. Diode Capacitance vs. Reverse Voltage



BYT41 Vishay Telefunken

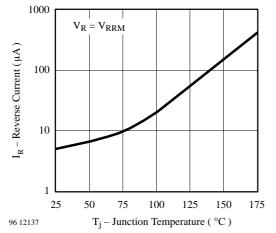


Figure 5. Max. Reverse Current vs. Junction Temperature

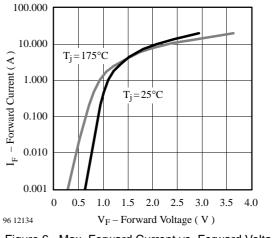
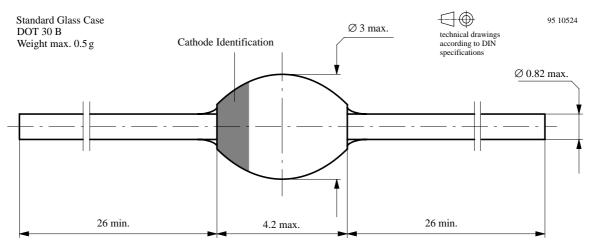


Figure 6. Max. Forward Current vs. Forward Voltage

Dimensions in mm



BYT41

Vishay Telefunken



Ozone Depleting Substances Policy Statement

It is the policy of Vishay Semiconductor GmbH to

1. Meet all present and future national and international statutory requirements.

2. Regularly and continuously improve the performance of our products, processes, distribution and operating systems with respect to their impact on the health and safety of our employees and the public, as well as their impact on the environment.

It is particular concern to control or eliminate releases of those substances into the atmosphere which are known as ozone depleting substances (ODSs).

The Montreal Protocol (1987) and its London Amendments (1990) intend to severely restrict the use of ODSs and forbid their use within the next ten years. Various national and international initiatives are pressing for an earlier ban on these substances.

Vishay Semiconductor GmbH has been able to use its policy of continuous improvements to eliminate the use of ODSs listed in the following documents.

- 1. Annex A, B and list of transitional substances of the Montreal Protocol and the London Amendments respectively
- 2. Class I and II ozone depleting substances in the Clean Air Act Amendments of 1990 by the Environmental Protection Agency (EPA) in the USA
- 3. Council Decision 88/540/EEC and 91/690/EEC Annex A, B and C (transitional substances) respectively.

Vishay Semiconductor GmbH can certify that our semiconductors are not manufactured with ozone depleting substances and do not contain such substances.

We reserve the right to make changes to improve technical design and may do so without further notice.

Parameters can vary in different applications. All operating parameters must be validated for each customer application by the customer. Should the buyer use Vishay-Telefunken products for any unintended or unauthorized application, the buyer shall indemnify Vishay-Telefunken against all claims, costs, damages, and expenses, arising out of, directly or indirectly, any claim of personal damage, injury or death associated with such unintended or unauthorized use.

> Vishay Semiconductor GmbH, P.O.B. 3535, D-74025 Heilbronn, Germany Telephone: 49 (0)7131 67 2831, Fax number: 49 (0)7131 67 2423