Frequency Synthesizer

1550 to 1600 MHz **50**Ω

The Big Deal

- Fractional N synthesizer
- Low phase noise and spurious
- · Robust design and construction
- Small size 0.80" x 0.58" x 0.15"



CASE STYLE: DK801

Product Overview

The KSN-1600A-219+ is a Frequency Synthesizer, designed to operate from 1550 to 1600 MHz for base station application. The KSN-1600A-219+ is packaged in a metal case (size of 0.80" x 0.58" x 0.15") to shield against unwanted signals and noise.

Key Features

Feature	Advantages
Low phase noise and spurious: • Phase Noise: -98 dBc/Hz typ. @ 10 kHz offset • Step Size Spurious: -80 dBc typ. • Comparison Spurious: -100 dBc typ. • Reference Spurious: -100 dBc typ.	Low phase noise and spurious improve system EVM (Error Vector Magnitude).
Robust design and construction	To enhance the robustness of KSN-1600A-219+, each internal component is secured to the substrate with chip bonder, thereby eliminating the risk of tombstoning during subsequent solder reflow operations by the customer.
Small size, 0.80" x 0.58" x 0.15"	The small size enables the KSN-1600A-219+ to be used in compact designs.



IF/RF MICROWAVE COMPONENTS ISO 14001 AS 9100 CERTIFIED OR ROHS compliant P.O. Box 350166, Brooklyn, New York 11235-0003 (718) 934-4500 Fax (718) 332-4661 The Design Engineers Search Engine finds the model you need, Instantly · For detailed performance specs & shopping online see

minicircuits.com

Notes: 1. Performance and quality attributes and conditions not expressly stated in this specification sheet are intended to be excluded and do not form a part of this specification sheet. 2. Electrical specifications and performance data contained herein are based on Mini-Circuit's applicable established test performance criteria and measurement instructions. 3. The parts covered by this specification sheet are subject to Mini-Circuit's applicable established test performance are entitled to the rights and therein and therein. For a full statement of the Standard limited varanty and terms and conditions, (Solice established test) exclusive rights and remedies thereunder, please visit Mini-Circuit's vebsite at www.minicircuits.com/MCLStore/terms.jsp.

Surface Mount **Frequency Synthesizer**

1550 to 1600 MHz 50Ω

Features

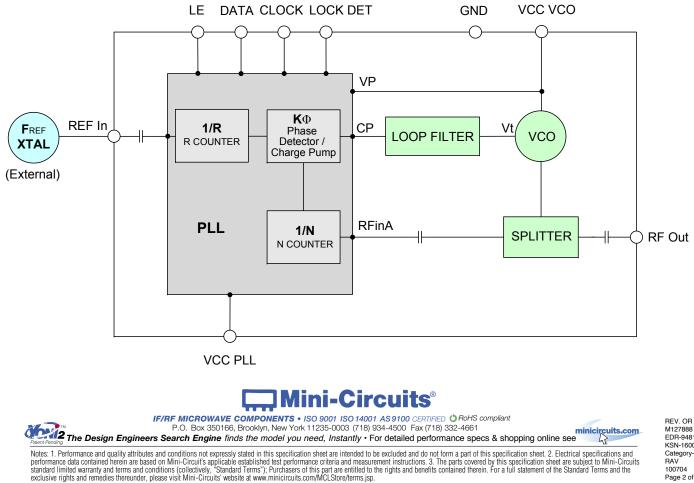
- Fractional N synthesizer
- Integrated VCO + PLL
- Low phase noise and spurious
- Robust design and construction
- Low operating voltage (VCC VCO=+5V, VCC PLL=+3V)
- Small size 0.80" x 0.58" x 0.15"

Applications

Base station

General Description

The KSN-1600A-219+ is a Frequency Synthesizer, designed to operate from 1550 to 1600 MHz for base station application. The KSN-1600A-219+ is packaged in a metal case (size of 0.80" x 0.58" x 0.15") to shield against unwanted signals and noise. To enhance the robustness of KSN-1600A-219+, each internal component is secured to the substrate with chip bonder, thereby eliminating the risk of tombstoning during subsequent solder reflow operations by the customer.



Simplified Schematic

CASE STYLE: DK801 PRICE: \$29.95 ea. QTY (1-9)

+ RoHS compliant in accordance with EU Directive (2002/95/EC)

The +Suffix has been added in order to identify RoHS Compliance. See our web site for RoHS Compliance methodologies and qualifications.



KSN-1600A-219+

EDR-9481F1 KSN-1600A-219+ Category-A1 100704 Page 2 of 10

Electrical Specifications (over operating temperature -40°C to +85°C)

Parameters		Test Conditions	Min.	Тур.	Max.	Units	
Frequency Range	-	1550	-	1600	MHz		
Step Size	-	-	50	-	kHz		
Comparison Frequency		-	-	18	-	MHz	
Settling Time		Within ± 1 kHz	-	10	-	mSec	
Output Power		-	-1.5	+1.7	+4.5	dBm	
		@ 100 Hz offset	-	-72	-		
		@ 1 kHz offset	-	-90	-86	1	
SSB Phase Noise		@ 10 kHz offset	-	-98	-92	dBc/Hz	
		@ 100 kHz offset	-	-123	-118		
		@ 1 MHz offset	-	-144	-139		
Step Size Spurious Suppress	ion	Step Size 50 kHz	-	-80	-66		
0.5 Step Size Spurious Suppr	ression	0.5 Step Size 25 kHz	-	-79	-60		
Reference & Comparison Spu	urious Suppression	Ref. & Comp. Freq. 18 MHz	-	-100	-80	dBc	
Non - Harmonic Spurious Sur	opression	-	-	-90	-	1	
Harmonic Suppression		-	-	-30	-20	1	
VCO Supply Voltage		5.00	4.75	5.00	5.25	v	
PLL Supply Voltage		3.00	2.85	3.00	3.15	- V	
VCO Supply Current		-	-	46	52	4	
PLL Supply Current		-	-	13	22	mA	
	Frequency	18 (square wave)	-	18	-	MHz	
Reference Input	Amplitude	1	-	1	-	V _{P-P}	
(External)	Input impedance	-	-	100	-	ΚΩ	
	Phase Noise @ 1 kHz offset	-	-	-140	-	dBc/Hz	
RF Output port Impedance		-	-	50	-	Ω	
	Input high voltage	-	2.55	-	-	V	
Input Logic Level	Input low voltage	-	-	-	0.55	V	
Digital Look Datast	Locked	-	2.45	-	3.15	V	
Digital Lock Detect	Unlocked	-	-	-	0.40	V	
Frequency Synthesizer PLL		-	ADF4153				
PLL Programming		-	3-wire serial 3V CMOS				
	R0_Register	-	(MSB) 101100000010100000000 (LSB)			SB)	
Degister Map @ 1600 MU-	R1_Register	-	(MSB) 100000100010110100001 (LSB)			SB)	
Register Map @ 1600 MHz	R2_Register	-	(MSB) 11000010 (LSB)				
	R3_Register	-	(MSB) 111	1000111 (LSI	B)		

Absolute Maximum Ratings

Parameters	Ratings
VCO Supply Voltage	5.8V
PLL Supply Voltage	4.0V
VCO Supply Voltage to PLL Supply Voltage	-0.3V to +5.8V
Reference Frequency Voltage	-0.3Vmin, VCC PLL +0.3Vmax
Data, Clock, LE Levels	-0.3Vmin, VCC PLL +0.3Vmax
Operating Temperature	-40°C to +85°C
Storage Temperature	-55°C to +100°C

Permanent damage may occur if any of these limits are exceeded





Notes: 1. Performance and quality attributes and conditions not expressly stated in this specification sheet are intended to be excluded and do not form a part of this specification sheet. 2. Electrical specifications and performance data contained herein are based on Min-Circuit's applicable established test performance criteria and measurement instructions. 3. The parts covered by this specification sheet are subject to Min-Circuit's standard limited warranty and terms and conditions (collectively, "Standard Terms"); Purchasers of this part are entitled to the rights and benefits contained therein. For a full statement of the Standard Terms and the exclusive rights and remedies thereunder, please visit Min-Circuit's website at www.minicircuits.com/MCLStore/terms.jsp.

Typical Performance Data

FREQUENCY	POWER OUTPUT			vc	VCO CURRENT			PLL CURENT		
(MHz)		(dBm)			(mA)			(mA)		
	-45°C	+25°C	+85°C	-45°C	+25°C	+85°C	-45°C	+25°C	+85°C	
1550	1.52	1.66	1.54	44.19	45.63	46.38	13.74	14.22	16.42	
1560	1.53	1.65	1.52	44.11	45.57	46.34	12.10	12.50	14.66	
1575	1.51	1.60	1.48	44.00	45.50	46.31	13.67	14.18	16.38	
1590	1.50	1.74	1.45	43.91	45.83	46.27	13.73	14.21	16.41	
1600	1.49	1.59	1.45	43.84	45.41	46.25	12.10	12.50	14.66	

FREQUENCY		HARMONICS (dBc)					
(MHz)		F2		F3			
	-45°C	+25°C	+85°C	-45°C	+25°C	+85°C	
1550	-31.10	-37.46	-38.39	-28.82	-30.65	-31.93	
1560	-32.96	-39.84	-39.78	-29.23	-31.26	-31.83	
1575	-36.22	-42.97	-44.84	-30.21	-31.68	-32.84	
1590	-39.28	-47.58	-48.12	-30.44	-31.76	-32.79	
1600	-41.85	-47.20	-47.68	-31.82	-31.92	-33.49	

FREQUENCY	PHASE NOISE (dBc/Hz) @OFFSETS								
(MHz)			+25°C						
	100Hz	1kHz	10kHz	100kHz	1MHz				
1550	-70.79	-92.74	-98.63	-122.67	-144.42				
1560	-69.28	-91.55	-98.36	-124.05	-144.47				
1575	-70.13	-93.36	-98.29	-123.21	-144.19				
1590	-73.20	-92.37	-98.30	-123.05	-144.18				
1600	-72.60	-91.01	-97.50	-123.77	-143.94				

FREQUENCY (MHz)	PH	IASE NOIS	E (dBc/Hz -45°C) @OFFSE	TS	FREQUENCY (MHz)	PH	IASE NOIS	E (dBc/Hz +85°C) @OFFSE	TS
. ,	100Hz	1kHz	10kHz	100kHz	1MHz	. ,		1kHz	10kHz	100kHz	1MHz
1550	-72.71	-91.53	-98.92	-125.58	-145.33	1550	-71.64	-90.58	-97.58	-122.50	-143.12
1560	-73.11	-91.83	-97.18	-125.39	-145.89	1560	-73.16	-89.64	-96.67	-122.83	-143.13
1575	-70.33	-92.97	-97.95	-124.97	-145.66	1575	-73.31	-92.34	-96.98	-122.73	-142.98
1590	-73.50	-89.26	-97.88	-124.69	-145.36	1590	-73.07	-89.56	-96.98	-121.32	-142.46
1600	-71.91	-93.36	-98.45	-124.72	-145.19	1600	-72.00	-90.16	-95.97	-122.51	-142.75



IF/RF MICROWAVE COMPONENTS • ISO 9001 ISO 14001 AS 9100 CERTIFIED O RoHS compliant P.O. Box 350166, Brooklyn, New York 11235-0003 (718) 934-4500 Fax (718) 332-4661 P.O. Box 350166, Brooklyn, New York 11235-0003 (718) 934-4500 Fax (718) 332-4661 The Design Engineers Search Engine finds the model you need, Instantly • For detailed performance specs & shopping online see

Notes: 1. Performance and quality attributes and conditions not expressly stated in this specification sheet are intended to be excluded and do not form a part of this specification sheet. 2. Electrical specifications and performance data contained herein are based on Mini-Circuit's applicable established test performance criteria and measurement instructions. 3. The parts covered by this specification sheet are subject to Mini-Circuit's standard Terms'); Purchasers of this part are entitled to the rights and benefits contained therein. For a full statement of the Standard Terms and the exclusive rights and remedies thereunder, please visit Mini-Circuit's website at www.minicircuits.com/MCLStore/terms.jsp.

KSN-1600A-219+

REFERENCE & COMPARISON SPURIOUS ORDER	REFERENCE & COMPARISON SPURIOUS @ Fcarrier 1550MHz+(n*Freference) (dBc) note 1			ier SPURIOUS @ Fcarrier ice) 1575MHz+(n*Freference)			REFERENCE & COMPARISON SPURIOUS @ Fcarrier 1600MHz+(n*Freference) (dBc) note 1		
n	-45°C	+25°C	+85°C	-45°C	+25°C	+85°C	-45°C	+25°C	+85°C
-5	-110.58	-110.10	-112.39	-103.50	-103.76	-107.80	-104.54	-106.97	-119.69
-4	-101.21	-105.53	-103.03	-107.40	-108.05	-108.67	-103.87	-110.09	-117.25
-3	-101.85	-104.07	-101.09	-100.86	-102.01	-102.66	-97.26	-101.93	-107.55
-2	-106.10	-104.53	-100.97	-98.29	-100.28	-99.35	-98.86	-101.05	-103.85
-1	-108.03	-103.56	-102.77	-99.86	-105.92	-101.59	-103.72	-106.40	-104.35
0 ^{note 2}	-	-	-	-	-	-	-	-	-
+1	-115.06	-103.18	-105.50	-103.69	-116.18	-100.91	-99.18	-111.12	-107.86
+2	-112.47	-105.69	-108.77	-104.21	-116.70	-110.78	-101.05	-112.98	-115.65
+3	-111.64	-106.23	-116.11	-107.22	-108.64	-117.29	-105.83	-116.30	-112.86
+4	-108.95	-114.73	-111.79	-110.63	-114.09	-108.53	-111.98	-126.45	-113.41
+5	-112.20	-108.56	-117.69	-98.77	-100.14	-105.58	-98.45	-102.91	-104.14

Note 1: Reference frequency = Comparison frequency = 18 MHz Note 2: All spurs are referenced to carrier signal (n=0).

STEP SIZE SPURIOUS ORDER	0.5 STEP SIZE & STEP SIZE SPURIOUS @Fcarrier 1550MHz+(n*Fstep size) (dBc) note 3			SPU	0.5 STEP SIZE & STEP SIZE SPURIOUS @Fcarrier 1575MHz+(n*Fstep size) (dBc) note 3			0.5 STEP SIZE & STEP SIZE SPURIOUS @ Fcarrier 1600MHz+(n*Fstep size) (dBc) note 3		
n	-45°C	+25°C	+85°C	-45°C	+25°C	+85°C	-45°C	+25°C	+85°C	
-5.0	-100.96	-101.12	-99.89	-94.44	-96.52	-96.76	-98.71	-97.01	-98.68	
-4.5	-96.19	-100.82	-95.29	-91.98	-99.45	-99.16	-95.25	-98.28	-94.97	
-4.0	-97.64	-96.73	-93.57	-95.89	-93.32	-93.77	-96.77	-92.78	-96.20	
-3.5	-94.21	-94.27	-95.71	-90.43	-95.65	-90.41	-92.91	-92.09	-96.38	
-3.0	-93.36	-93.02	-88.58	-93.52	-87.72	-86.99	-91.49	-92.27	-91.15	
-2.5	-86.89	-89.98	-85.57	-87.37	-27.69	-90.00	-85.25	-87.24	-89.27	
-2.0	-82.75	-87.26	-84.25	-82.41	-81.57	-85.62	-88.02	-87.65	-87.67	
-1.5	-85.76	-85.85	-87.08	-83.18	-83.10	-81.60	-84.14	-86.03	-82.26	
-1.0	-79.45	-78.16	-78.61	-85.31	-87.19	-82.89	-75.51	-77.70	-74.72	
-0.5	-83.41	-81.05	-84.33	-66.32	-74.00	-70.50	-84.25	-84.62	-82.35	
0 ^{note 4}	-	-	-	-	-	-	-	-	-	
+0.5	-84.51	-83.27	-82.71	-67.04	-71.61	-70.86	-83.21	-84.53	-86.21	
+1.0	-78.89	-81.72	-77.34	-82.37	-86.86	-86.54	-74.96	-77.62	-73.15	
+1.5	-86.83	-85.21	-85.71	-84.75	-83.85	-85.53	-82.35	-85.47	-86.27	
+2.0	-86.16	-84.15	-85.58	-85.80	-85.93	-86.15	-84.98	-85.51	-86.02	
+2.5	-85.45	-90.47	-88.78	-87.45	-86.53	-88.88	-86.00	-83.46	-90.49	
+3.0	-88.92	-91.98	-91.28	-90.57	-89.67	-91.59	-90.07	-90.76	-90.64	
+3.5	-89.74	-91.53	-92.14	-90.24	-95.11	-90.84	-95.56	-95.13	-93.73	
+4.0	-95.60	-93.68	-91.61	-92.96	-98.40	-97.69	-96.94	-96.75	-95.41	
+4.5	-96.01	-97.48	-100.22	-92.29	-97.10	-97.99	-98.18	-96.76	-100.06	
+5.0	-102.46	-102.72	-100.88	-99.22	-102.43	-97.97	-100.05	-98.66	-97.24	

Note 3: Step size 50 kHz

Note 4: All spurs are referenced to carrier signal (n=0).

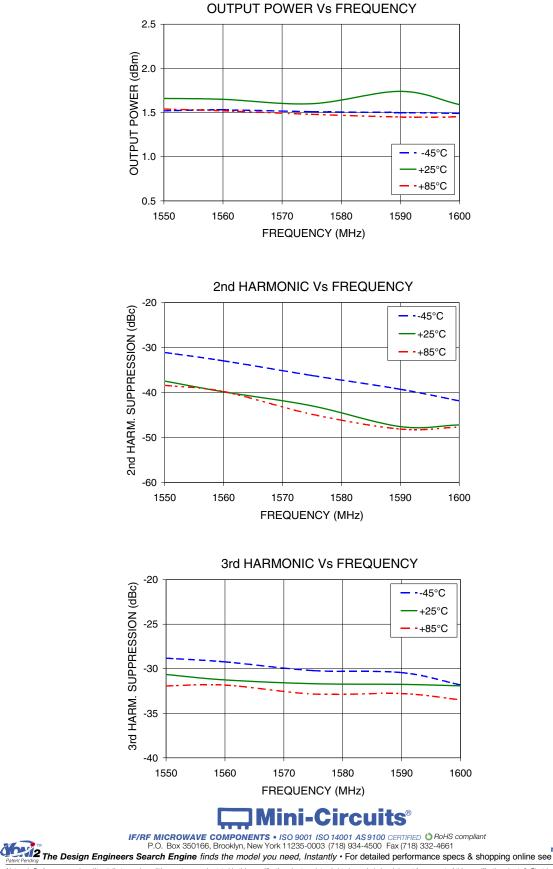


IF/RF MICROWAVE COMPONENTS • ISO 9001 ISO 14001 AS 9100 CERTIFIED O RoHS compliant P.O. Box 350166, Brooklyn, New York 11235-0003 (718) 934-4500 Fax (718) 332-4661

P.O. Box 350166, Brooklyn, New York 11235-0003 (718) 934-4500 Fax (718) 332-4661

Notes: 1. Performance and quality attributes and conditions not expressly stated in this specification sheet are intended to be excluded and do not form a part of this specification sheet. 2. Electrical specifications and performance data contained herein are based on Min-Circuit's applicable established test performance criteria and measurement instructions. 3. The parts covered by this specification sheet are subject to Min-Circuit's standard limited warranty and terms and conditions (collectively, "Standard Terms"); Purchasers of this part are entitled to the rights and benefits contained therein. For a full statement of the Standard Terms and the exclusive rights and remedies thereunder, please visit Min-Circuit's website at www.minicircuits.com/MCLStore/terms.jsp.

Typical Performance Curves

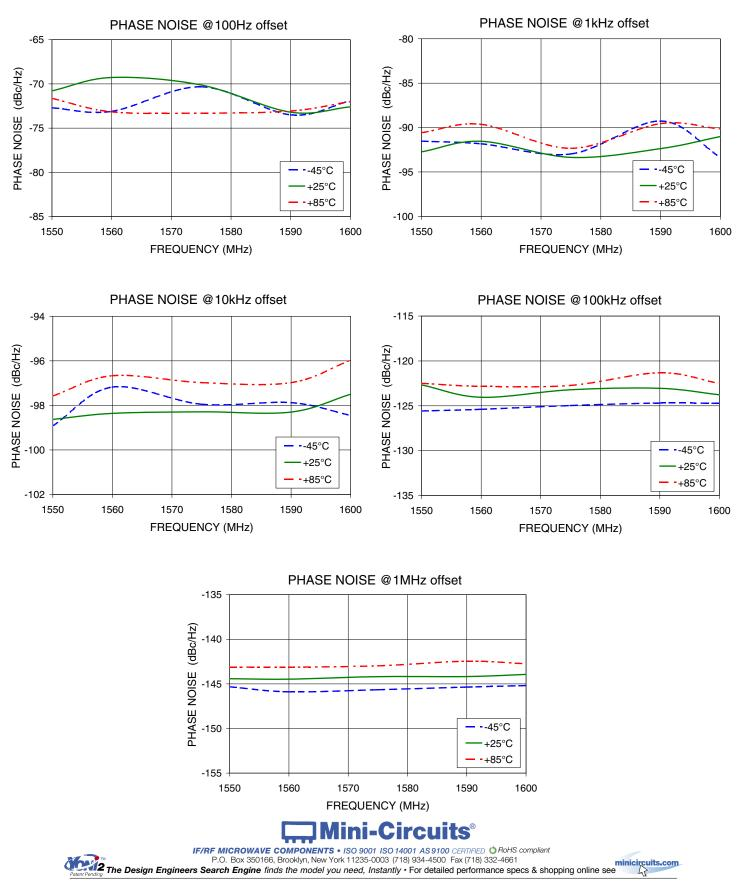


minicircuits.com 43

Notes: 1. Performance and quality attributes and conditions not expressly stated in this specification sheet are intended to be excluded and do not form a part of this specification sheet. 2. Electrical specifications and performance data contained herein are based on Mini-Circuit's applicable established test performance criteria and measurement instructions. 3. The parts covered by this specification sheet are subject to Mini-Circuit's applicable established test performance or thera are entitled to the rights and benefits contained therein. For a full statement of the Standard Terms'); Purchasers of this part are entitled to the rights and benefits contained therein. For a full statement of the Standard Terms and the exclusive rights and remedies thereunder, please visit Mini-Circuit's website at www.minicircuits.com/MCLStore/terms.jsp.

Frequency Synthesizer

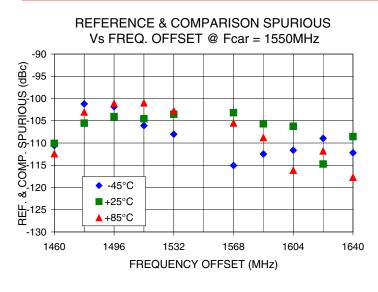
KSN-1600A-219+



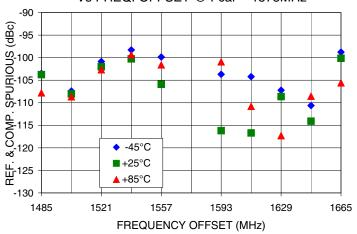
Notes: 1. Performance and quality attributes and conditions not expressly stated in this specification sheet are intended to be excluded and do not form a part of this specification sheet. 2. Electrical specifications and performance data contained herein are based on Mini-Circuit's applicable established test performance criteria and measurement instructions. 3. The parts covered by this specification sheet are subject to Mini-Circuit's standard Terms'); Purchasers of this part are entitled to the rights and benefits contained therein. For a full statement of the Standard Terms and the exclusive rights and remedies thereunder, please visit Mini-Circuit's website at www.minicircuits.com/MCLStore/terms.jsp.

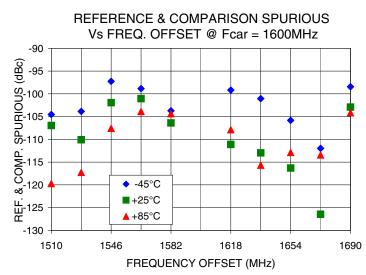
KSN-1600A-219+

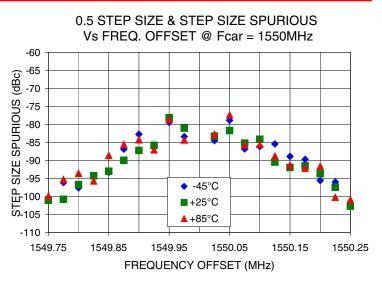
Frequency Synthesizer



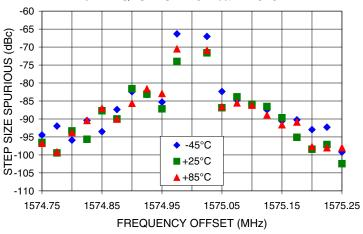
REFERENCE & COMPARISON SPURIOUS Vs FREQ. OFFSET @ Fcar = 1575MHz

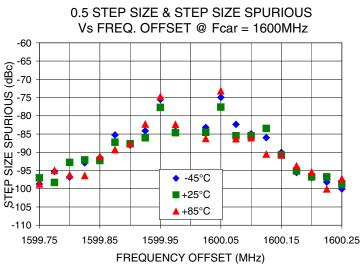






0.5 STEP SIZE & STEP SIZE SPURIOUS Vs FREQ. OFFSET @ Fcar = 1575MHz





'cuits[®]

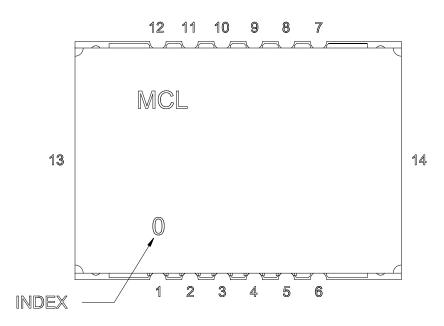
IF/RF MICROWAVE COMPONENTS • ISO 9001 ISO 14001 AS 9100 CERTIFIED O RoHS compliant P.O. Box 350166, Brooklyn, New York 11235-0003 (718) 934-4500 Fax (718) 332-4661 minicircuits.com

43

Notes: 1. Performance and quality attributes and conditions not expressly stated in this specification sheet are intended to be excluded and do not form a part of this specification sheet. 2. Electrical specifications and performance data contained herein are based on Min-Circuit's applicable established test performance criteria and measurement instructions. 3. The parts covered by this specification sheet are subject to Mini-Circuit's applicable established test performance or there and the entity of the parts covered by this specification sheet are subject to Mini-Circuit's splicable established test performance or there are entitled to the rights and benefits contained therein. For a full statement of the Standard Terms'); Purchasers of this part are entitled to the rights and benefits contained therein. For a full statement of the Standard Terms and the exclusive rights and remedies thereunder, please visit Mini-Circuit's website at www.minicircuits.com/MCLStore/terms.jsp.

Frequency Synthesizer

Pin Configuration



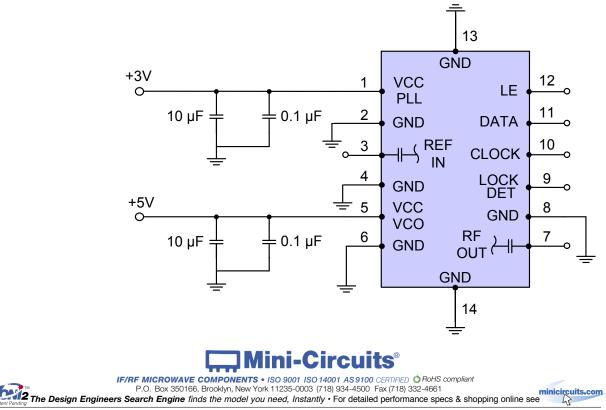
KSN-1600A-219+

Pin Connection

Pin Number	Function
1	VCC PLL
2	GND
3	REF IN
4	GND
5	VCC VCO
6	GND
7	RF OUT
8	GND
9	LOCK DET
10	CLOCK
11	DATA
12	LE
13	GND
14	GND

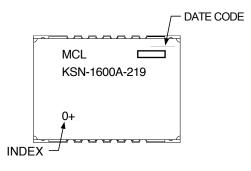
Recommended Application Circuit

Note: REF IN and RF OUT ports are internally AC coupled.



Notes: 1. Performance and quality attributes and conditions not expressly stated in this specification sheet are intended to be excluded and do not form a part of this specification sheet. 2. Electrical specifications and performance data contained herein are based on Min-Circuit's applicable established test performance criteria and measurement instructions. 3. The parts covered by this specification sheet are subject to Min-Circuit's standard limited warranty and terms and conditions (collectively, "Standard Terms"); Purchasers of this part are entitled to the rights and benefits contained therein. For a full statement of the Standard Terms and the exclusive rights and remedies thereunder, please visit Min-Circuit's website at www.minicircuits.com/MCLStore/terms.jsp.

Device Marking



Additional Detailed Technical Information

Additional information is available on our web site. To access this information enter the model number on our web site home page.

Case Style: DK801

Tape & Reel: TR-F28

Suggested Layout for PCB Design: PL-249

Evaluation Board: TB-567-2+

Environment Ratings: ENV03T2



IF/RF MICROWAVE COMPONENTS • ISO 9001 ISO 14001 AS 9100 CERTIFIED ORIGINAT P.O. Box 350166, Brooklyn, New York 11235-0003 (718) 934-4500 Fax (718) 332-4661 The Design Engineers Search Engine finds the model you need, Instantly • For detailed performance specs & shopping online see

ng online see

Notes: 1. Performance and quality attributes and conditions not expressly stated in this specification sheet are intended to be excluded and do not form a part of this specification sheet. 2. Electrical specifications and performance data contained herein are based on Mini-Circuit's applicable established test performance criteria and measurement instructions. 3. The parts covered by this specification sheet are subject to Mini-Circuit's standard Terms"); Purchasers of this part are entitled to the rights and benefits contained therein. For a full statement of the Standard Terms and the exclusive rights and remedies thereunder, please visit Mini-Circuit's website at www.minicircuits.com/MCLStore/terms.jsp.