

#### **Hall Effect Sensor IC**

#### Features:

- Operates from 2.4V to 26V supply voltage with reverse voltage protection
- Operates with magnetic fields from DC to 15kHz
- On-chip Hall Sensor
- On-chip temperature compensation circuitry minimizes shifts in on and off points and hysteresis over temperature and supply voltage
- Ideal sensor for speed measurement, revolution counting, positioning, and DC brushless motors

### Specifications:

- Switching type: latch or non-latch type (S pole)
- Latch: On(L) with magnetic South pole and Off (H) with North pole
- Non-Latch: On (L) with magnetic South pole and Off(H) without magnetic field

#### **Functional Description:**

WSH130 is designed to integrate Hall sensor with output driver together on the same chip, it is suitable for speed measurement, revolution counting, positioning, and DC brushless motors. It includes a temperature compensated voltage regulator, a differential amplifier, a Hysteresis controller and a open-collector output driver capable of sinking up to 20mA current load. An on-chip protection resistor is implemented to prevent reverse power fault.

The temperature-dependent bias increases the supply voltage of the hall plates and adjusts the switching points to the decreasing induction of magnets at higher temperatures. Subsequently, the open collector output switches to the appropriate state. WSH130 are rated for operation over temperature range from –40° C to 125 °C and voltage ranges from 2.4V to 26V.

### **Pin Descriptions:**

Name	P/I/O	Pin#	Description
Vdd	P	1	Positive Power Supply
Gnd	О	2	Ground
Vout	О	3	Output Pin



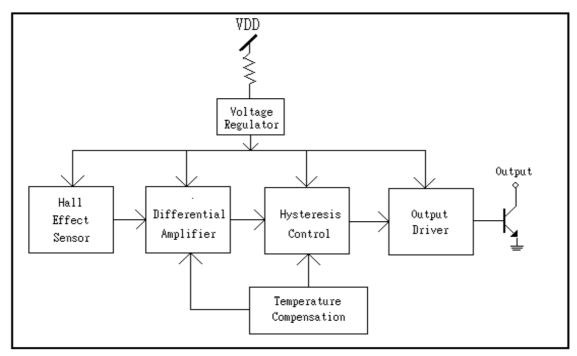
## Absolute Maximum Rating (at Ta=25°C)

Supply Voltage		;	26V	
Output breakdown Voltage		t <sub>(breakdown)</sub>	30V	
Magnetic flux density	В		Unlimited	
Reverse Protection Voltage	Vr		26V	
Output ON Current (continuous)	Ic		25mA	
Operating Temperature Range	Ta		(-40°C to +125°C)	
Storage Temperature Range	Ts		(-65°C to +150°C)	
Package Power Dissipation	Pd		500mw	

### **Electrical Characteristics:**

Characteristic	Symbol	<b>Test Conditions</b>	Min	Тур	Max	Units
Supply Voltage	Vcc	_	2.4		26	V
Output Saturation Voltage	Vout (sat)	Vcc=12V,Ic=10mA B > Bop	_	0.4	0.7	V
Output Leakage Current	Ileakage	Vcc=12V, B <brp< td=""><td>_</td><td>&lt;0.1</td><td>10</td><td>UA</td></brp<>	_	<0.1	10	UA
Supply Current	Isupply	Vcc=12V,Output Open	_	4.0	8	mA
Output Rise Time	Tr	Vcc=12V,RL=2K Ω CL=20Pf		1.0	10	Us
		Vcc=12V,RL=2K Ω CL=20Pf	_	0.3	1.5	Us

# **Function Block:**



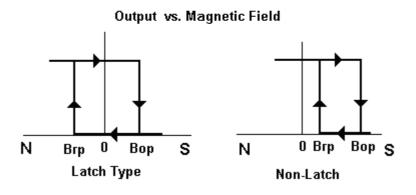


## **Magnetic Characteristics:**

Characteristic	Symbol	Grade	Min.	Тур.	Max.	Unit
Operating Point	Bop	A		+ 30	+ 50	Guass
		В		+ 50	+70	Guass
		NL			+ 150	Guass
Release Point	Brp	A	-50	- 30		Guass
		В	-70	-50		Guass
		NL	0			Guass
Hysteresis Window	Bhys			30	200	Guass

## **Ordering Information:**

WSH130-XPAN □ (TO-92 ) WSH130-XPCN □ (SOT23) □ Grade	Grade: 1: 50 Guass 2: 70 Guass 3: 100 Guass 5: 150 G-NL
--	---

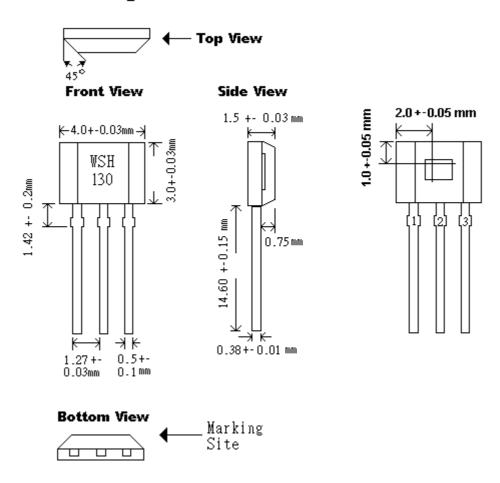




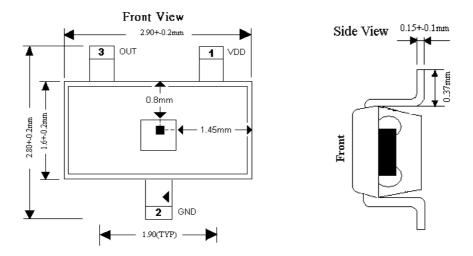
### **Package Information:**

### **Package Dimension**

### **Hall Sensor Location**



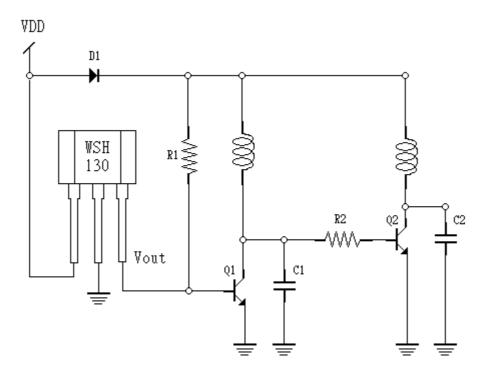
### SOT23:





# **Application Circuit:**

# Fan Application:



## **Magnetic detector:**

