

2SA1980UF

PNP Silicon Transistor

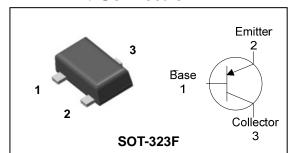
Description

• General small signal amplifier

Features

- Low collector saturation voltage : $V_{CE(sat)}$ =-0.3V(Max.)
- Low output capacitance : Cob=4pF(Typ.)
- Complementary pair with 2SC5343UF

PIN Connection



Ordering Information

Type NO.	Marking	Package Code
2SA1980UF	<u>C</u> <u> </u> <u> </u> <u> </u> <u> </u> 3	SOT-323F

①Device Code ②hFE Rank ③Year&Week Code

Absolute Maximum Ratings

(Ta=25°C)

Characteristic	Symbol	Rating	Unit
Collector-base voltage	V_{CBO}	-50	V
Collector-emitter voltage	$V_{\sf CEO}$	-50	V
Emitter-base voltage	V_{EBO}	-5	V
Collector current	I _C	-150	mA
Collector power dissipation	P _C	200	mW
Junction temperature	T_{j}	150	°C
Storage temperature range	T_{stg}	-55~150	°C

Electrical Characteristics

(Ta=25°C)

Characteristic	Symbol	Test Condition	Min.	Typ.	Max.	Unit
Collector-emitter breakdown voltage	BV _{CEO}	$I_C=-1$ mA, $I_B=0$	-50	-	-	V
Collector cut-off current	I _{CBO}	$V_{CB} = -50V, I_{E} = 0$	-	-	-0.1	μΑ
Emitter cut-off current	I _{EBO}	$V_{EB} = -5V, I_{C} = 0$	-	-	-0.1	μΑ
DC current gain	h _{FE} *	V_{CE} =-6V, I_{C} =-2mA	70	-	700	-
Collector-emitter saturation voltage	V _{CE(sat)}	I _C =-100mA, I _B =-10mA	-	-	-0.3	V
Transition frequency	f _T	V_{CE} =-10V, I_{C} =-1mA	-	80	-	MHz
Collector output capacitance	C _{ob}	V _{CB} =-10V, I _E =0, f=1MHz	-	7	-	рF
Noise figure	NF	V_{CE} =-6V, I_{C} =-0.1mA f=1KHz, Rg =10K Ω	-	10	-	dB

^{*:} h_{FE} rank / $O:70{\sim}140,\,Y:120{\sim}240,\,G:200{\sim}400,\,L:300{\sim}700$

KSD-T5D017-001

Electrical Characteristic Curves

Fig. 1 P_C - T_a

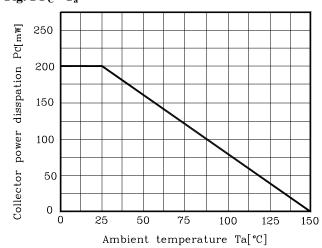


Fig. 2 I_{C} - V_{BE}

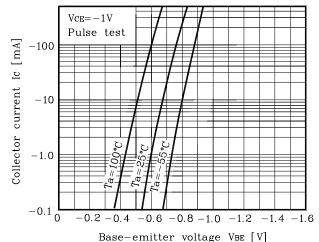


Fig. 3 I_C - V_{CE}



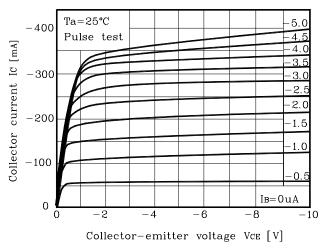


Fig. 4 h_{FE} - I_C

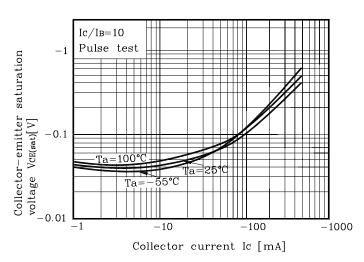
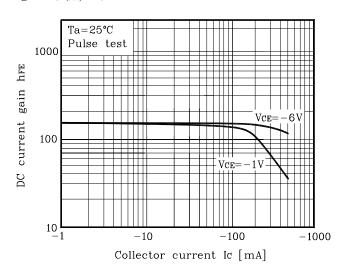
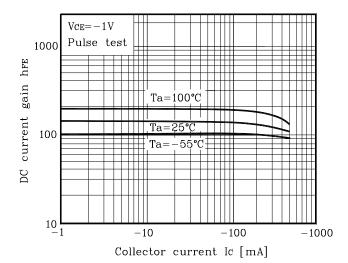


Fig. 5 $V_{CE(sat)}$ - I_C

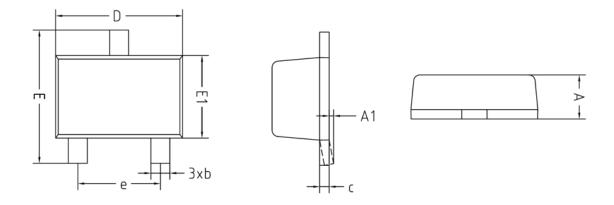




2

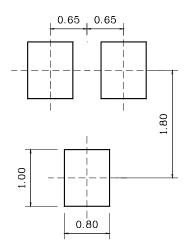
KSD-T5D017-001

Outline Dimension



SYMBOL	1	NOTE		
STITIBUL	MINIMUM	NOMINAL	MAXIMUM	NOTE
Α	0.60	-	0.80	
A1	0.00	-	0.10	
Ь	0.30	-	0.40	
С	0.08	-	0.16	
D	1.90	2.00	2.10	
E	1.95	2.10	2.25	
E1	1.20	1.30	1.40	
е	1.30BSC			

*Recommend PCB solder land [Unit: mm]



KSD-T5D017-001 3

The AUK Corp. products are intended for the use as components in general electronic equipment (Office and communication equipment, measuring equipment, home appliance, etc.).

Please make sure that you consult with us before you use these AUK Corp. products in equipments which require high quality and / or reliability, and in equipments which could have major impact to the welfare of human life(atomic energy control, airplane, spaceship, transportation, combustion control, all types of safety device, etc.). AUK Corp. cannot accept liability to any damage which may occur in case these AUK Corp. products were used in the mentioned equipments without prior consultation with AUK Corp..

Specifications mentioned in this publication are subject to change without notice.

KSD-T5D017-001