

## Commercial CCR-39 Multi-Throw DC-18GHz Latching

The CCR-39 Switch is a broadband, multi-throw, electromechanical coaxial switch designed to switch a microwave signal from a common input to any of 3, 4, 5, or 6 outputs. The characteristic impedance is 50 Ohms. The switches are small using the popular connector spacing on a 1.062" dia. circle. Each position has an individual actuator mechanism allowing random position selection. This also minimizes switching time.

**Specifications** 

**RF Contacts:** Break before make

Actuator Voltage (VDC) 20

Voltage (VDC) 20°C 12 15 28 255 Latching Current (mA) 205 90 Positions Reset Current (mA) 3 765 615 270 4 1020 820 360 5 1275 1025 450 6 540 1530 1230

Switching Time: 20 msec max

Connectors: SMA (f)

Weight: 6 oz. max

Temperature Range: -40°C to +65°C (Operating)

The CCR-39 comes with a latching actuator. The latching switch remains in the last position selected when the switch is de-energized. STD dual command requires a reset pulse before a new selected position. A separate reset circuit allows all positions to be set to an open position. User must provide both reset (clear) and set (select new position) commands.

Shock: MIL-STD-202 Method 213, Condition D (500G

Non Operating)

Vibration: MIL-STD-202 Method 214, Condition D (10G

RMS Non Operating)

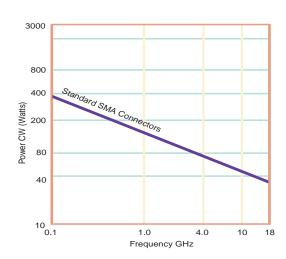
Humidity: Moisture Seal Available

Typical Contact Life: 5 Million Cycles

Insertion Loss Repeatability (1 Million Cycles):

DC to 6 GHz: 0.05 dB DC to 20 GHz: 0.1 dB

**RF Power Handling** 

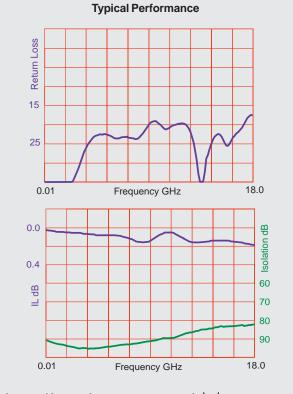


 Specifications
 DC-6 GHz
 6-12 GHz
 12-18 GHz

 VSWR (max)
 1.25:1
 1.40:1
 1.50:1

 Insertion Loss (min)
 0.20 dB
 0.40 dB
 0.50 dB

 Isolation (max)
 70.0 dB
 60.0 dB
 60.0 dB

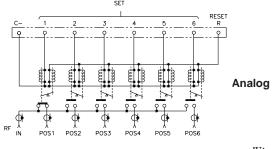


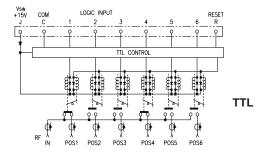


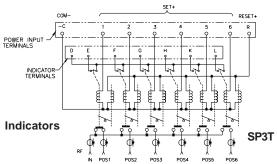
Specifications subject to change without notice.

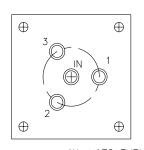
www.teledynecoax.com email: coax@teledyne.com

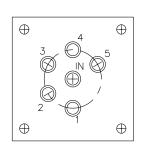
## Commercial CCR-39 Multi-Throw DC-18GHz Latching



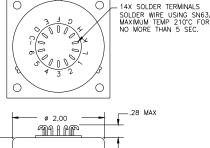


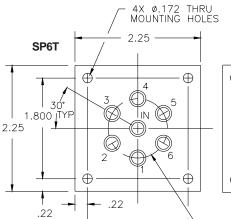




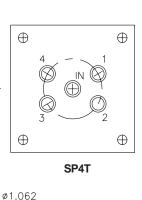


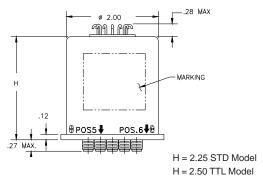
SP5T

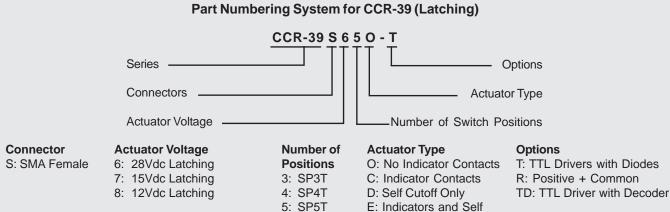




1.800







6: SP6T



For other options contact Factory

Specifications subject to change without notice.

Cutoff

www.teledynecoax.com email: coax@teledyne.com