

KSP44/45

High Voltage Transistor

- Collector-Emitter Voltage: V_{CEO}=KSP44: 400V KSP45: 350V
- Collector Power Dissipation: P_C (max)=625mW



NPN Epitaxial Silicon Transistor

1. Emitter 2. Base 3. Collector

Absolute Maximum Ratings T_a=25°C unless otherwise noted

Symbol	Parameter	Value	Units
V _{CBO}	Collector-Base Voltage		
	: KSP44	500	V
	: KSP45	400	V
V _{CEO}	Collector-Emitter Voltage		
	: KSP44	400	V
	: KSP45	350	V
V _{EBO}	Emitter-Base Voltage	6	V
I _C	Collector Current	300	mA
P _C	Collector Power Dissipation (T _a =25°C)	625	mW
I _C P _C P _C	Collector Power Dissipation (T _C =25°C)	1.5	W
T _J	Junction Temperature	150	°C
T _{STG}	Storage Temperature	-55 ~ 150	°C

Electrical Characteristics T_a=25°C unless otherwise noted

Symbol	Parameter	Test Condition	Min.	Max.	Units
BV _{CBO}	Collector-Base Breakdown Voltage	I _C =100μA, I _B =0			
	: KSP44		500		V
	: KSP45		400		V
BV _{CEO}	* Collector -Emitter Breakdown Voltage	I _C =1mA, I _B =0			
	: KSP44		400		V
	: KSP45		350		V
BV _{EBO}	Emitter-Base Breakdown Voltage	I _E =100μA, I _C =0	6		V
I _{CBO}	Collector Cut-off Current				
	: KSP44	V _{CB} =400V, I _E =0		0.1	μΑ
	: KSP45	$V_{CB}=320V, I_{E}=0$		0.1	μΑ
I _{CES}	Collector Cut-off Current				
	: KSP44	V _{CE} =400V, I _B =0		0.5	μΑ
	: KSP45	V _{CE} =320V, I _B =0		0.5	μΑ
I _{EBO}	Emitter Cut-off Current	V _{EB} =4V, I _C =0		0.1	μΑ
h _{FE}	* DC Current Gain	V _{CE} =10V, I _C =1mA	40		
		V _{CE} =10V, I _C =10mA	50	200	
		V _{CE} =10V, I _C =50mA	45		
		V _{CE} =10V, I _C =100mA	40		
V _{CE} (sat)	* Collector-Emitter Saturation Voltage	I _C =1mA, I _B =0.1mA		0.4	V
		I _C =10mA, I _B =1mA		0.5	V
		I _C =50mA, I _B =5mA		0.75	V
V _{BE} (sat)	* Base-Emitter Saturation Voltage	I _C =10mA, I _B =1mA		0.75	V
C _{ob}	Output Capacitance	V _{CB} =20V, I _E =0, f=1MHz		7	pF

* Pulse Test: PW≤300μs, Duty Cycle≤2%

Typical Characteristics

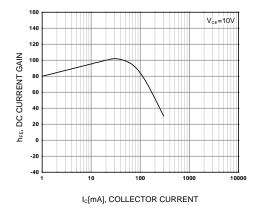


Figure 1. DC current Gain

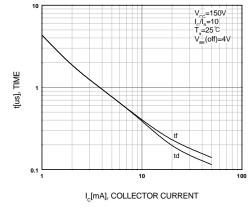


Figure 2. Turn-On Switching Times

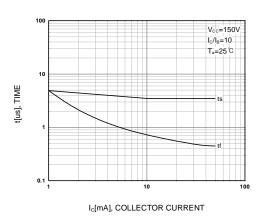


Figure 3. Turn-Off Switching Times

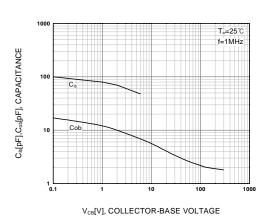


Figure 4. Capacitance

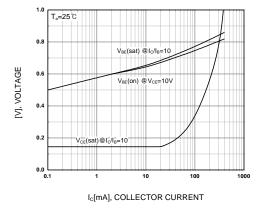


Figure 5. On Voltage

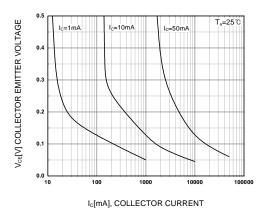


Figure 6. Collector Saturation Region

©2001 Fairchild Semiconductor Corporation Rev. A1, July 2001

Typical Characteristics (Continued)

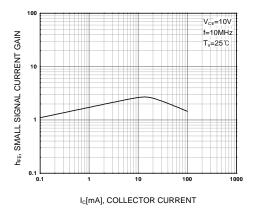


Figure 7. High Frequency Current Gain

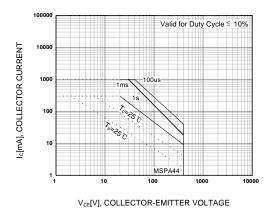
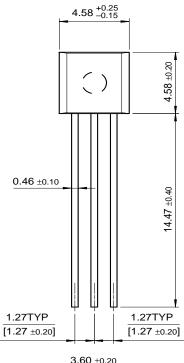
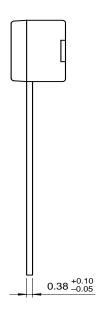


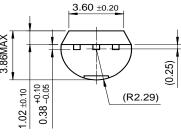
Figure 8. Safe Operating Area

Package Demensions

TO-92







TRADEMARKS

The following are registered and unregistered trademarks Fairchild Semiconductor owns or is authorized to use and is not intended to be an exhaustive list of all such trademarks.

ACEx™	FAST [®]	OPTOPLANAR™	STAR*POWER™
Bottomless™	FASTr™	PACMAN™	Stealth™
CoolFET™	FRFET™	POP™	SuperSOT™-3
$CROSSVOLT^{rM}$	GlobalOptoisolator™	Power247™	SuperSOT™-6
DenseTrench™	GTO™	PowerTrench [®]	SuperSOT™-8
DOME™	HiSeC™	QFET™	SyncFET™
EcoSPARK™	ISOPLANAR™	QS™	TruTranslation™
E ² CMOS™	LittleFET™	QT Optoelectronics™	TinyLogic™
EnSigna™	MicroFET™	Quiet Series™	UHC™
FACT™	MICROWIRE™	SLIENT SWITCHER®	UltraFET [®]
FACT Quiet Series™	OPTOLOGIC™	SMART START™	VCX™

STAR*POWER is used under license

DISCLAIMER

FAIRCHILD SEMICONDUCTOR RESERVES THE RIGHT TO MAKE CHANGES WITHOUT FURTHER NOTICE TO ANY PRODUCTS HEREIN TO IMPROVE RELIABILITY, FUNCTION OR DESIGN. FAIRCHILD DOES NOT ASSUME ANY LIABILITY ARISING OUT OF THE APPLICATION OR USE OF ANY PRODUCT OR CIRCUIT DESCRIBED HEREIN; NEITHER DOES IT CONVEY ANY LICENSE UNDER ITS PATENT RIGHTS, NOR THE RIGHTS OF OTHERS.

LIFE SUPPORT POLICY

FAIRCHILD'S PRODUCTS ARE NOT AUTHORIZED FOR USE AS CRITICAL COMPONENTS IN LIFE SUPPORT DEVICES OR SYSTEMS WITHOUT THE EXPRESS WRITTEN APPROVAL OF FAIRCHILD SEMICONDUCTOR CORPORATION.

As used herein:

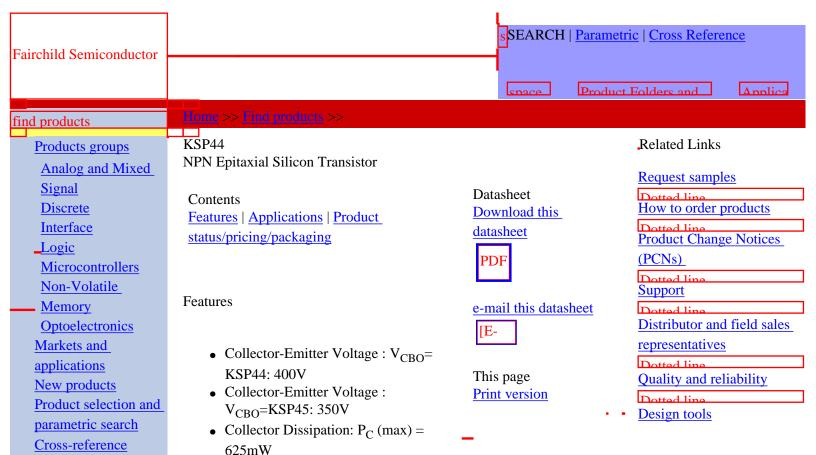
- 1. Life support devices or systems are devices or systems which, (a) are intended for surgical implant into the body, or (b) support or sustain life, or (c) whose failure to perform when properly used in accordance with instructions for use provided in the labeling, can be reasonably expected to result in significant injury to the user.
- 2. A critical component is any component of a life support device or system whose failure to perform can be reasonably expected to cause the failure of the life support device or system, or to affect its safety or effectiveness.

PRODUCT STATUS DEFINITIONS

Definition of Terms

Datasheet Identification	Product Status	Definition
Advance Information	Formative or In Design	This datasheet contains the design specifications for product development. Specifications may change in any manner without notice.
Preliminary	First Production	This datasheet contains preliminary data, and supplementary data will be published at a later date. Fairchild Semiconductor reserves the right to make changes at any time without notice in order to improve design.
No Identification Needed	Full Production	This datasheet contains final specifications. Fairchild Semiconductor reserves the right to make changes at any time without notice in order to improve design.
Obsolete	Not In Production	This datasheet contains specifications on a product that has been discontinued by Fairchild semiconductor. The datasheet is printed for reference information only.

©2001 Fairchild Semiconductor Corporation Rev. H3



technical information

buy products

search

technical support

my Fairchild

company

back to top

Applications

High Voltage Transistor

back to top

Product status/pricing/packaging

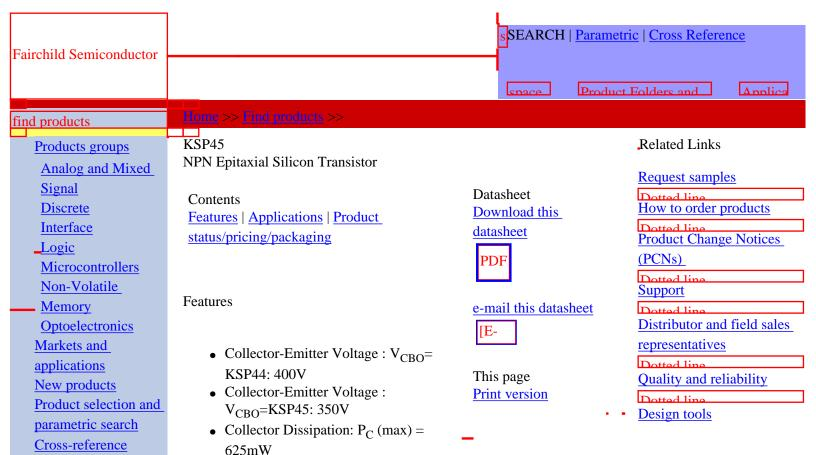
Product	Product status	Pricing*	Package type	Leads	Packing method
KSP44IUBU	Full Production	\$0.08	<u>TO-92</u>	3	BULK
KSP44BU	Full Production	\$0.08	<u>TO-92</u>	3	BULK
KSP44IUTA	Full Production	\$0.08	<u>TO-92</u>	3	TAPE REEL
KSP44TA	Full Production	\$0.08	<u>TO-92</u>	3	TAPE REEL

^{* 1,000} piece Budgetary Pricing

back to top

<u>Home</u> | <u>Find products</u> | <u>Technical information</u> | <u>Buy products</u> | <u>Support</u> | <u>Company</u> | <u>Contact us</u> | <u>Site index</u> | <u>Privacy policy</u>

© Copyright 2002 Fairchild Semiconductor



technical information

buy products

search

technical support

my Fairchild

company

back to top

Applications

High Voltage Transistor

back to top

Product status/pricing/packaging

Product	Product status	Pricing*	Package type	Leads	Packing method
KSP45TA	Full Production	\$0.08	<u>TO-92</u>	3	TAPE REEL
KSP45TF	Full Production	\$0.08	<u>TO-92</u>	3	TAPE REEL
KSP45BU	Full Production	\$0.08	<u>TO-92</u>	3	BULK

^{* 1,000} piece Budgetary Pricing

back to top

<u>Home</u> | <u>Find products</u> | <u>Technical information</u> | <u>Buy products</u> | <u>Support</u> | <u>Company</u> | <u>Contact us</u> | <u>Site index</u> | <u>Privacy policy</u>

© Copyright 2002 Fairchild Semiconductor