## MAGX-000912-125L00





# GaN on SiC HEMT Pulsed Power Transistor 125W Peak, 960-1215 MHz, 128µs Pulse, 10% Duty

# Production V1 18 Aug 11

#### **Features**

- GaN depletion mode HEMT microwave transistor
- Internally matched
- Common source configuration
- Broadband Class AB operation
- RoHS Compliant
- +50V Typical Operation
- MTTF of 114 years (Channel Temperature < 200°C)</li>

## **Applications**

• Avionics: Mode-S, TCAS, JTIDS, DME and TACAN.

## **Product Description**

The MAGX-000912-125L00 is a gold metalized matched Gallium Nitride (GaN) on Silicon Carbide RF power transistor optimized for civilian and military pulsed avionics amplifier applications the 960 MHz to 1215 MHz range such as Mode-S, TCAS, JTIDS, DME and TACAN . Using state of the art wafer fabrication processes, these high performance transistors provide high gain, efficiency, bandwidth, ruggedness over a wide bandwidth for today's demanding application needs. High breakdown voltages allow for reliable and stable operation in extreme mismatched load conditions unparalleled with older semiconductor technologies.



Freq	Pin	Gain	Slope	ld	Eff	Avg-Eff	RL	Droop
(MHz)	(W)	(dB)	(dB)	(A)	(%)	(%)	(dB)	(dB)
960	1.4	19.7	-	3.9	64.4	-	-6.1	0.3
1030	1.3	19.8	-	4.0	61.6	-	-11.9	0.3
1090	1.6	18.9	-	4.1	60.4	-	-9.6	0.3
1150	1.7	18.6	-	4.1	61.4	-	-9.3	0.3
1215	1.6	18.9	1.2	4.0	61.9	61.9	-12.0	0.3

Typical RF performance measured in M/A-COM RF test fixture. Devices tested in common source Class-AB configuration as follows: Vdd=50V, Idq=100mA (pulsed), F=960-1215 MHz, Pulse=128us, Duty=10%.

#### **Ordering Information**

able. Commitment to produce in volume is not guaranteed.

MAGX-000912-125L00 125W GaN Power Transistor MAGX-000912-SB0PPR Evaluation Fixture

**ADVANCED:** Data Sheets contain information regarding a product M/A-COM Technology Solutions is considering for development. Performance is based on target specifications, simulated results, and/or prototype measurements. Commitment to develop is not guaranteed.

PRELIMINARY: Data Sheets contain information regarding a product M/A-COM Technology Solutions has under development. Performance is based on engineering tests. Specifications are typical. Mechanical outline has been fixed. Engineering samples and/or test data may be avail-

- North America Tel: 800.366.2266 / Fax: 978.366.2266
- Europe Tel: 44.1908.574.200 / Fax: 44.1908.574.300
  Asia/Pacific Tel: 81.44.844.8296 / Fax: 81.44.844.8298

product(s) or information contained herein without notice.

Visit www.macomtech.com for additional data sheets and product information.

M/A-COM Technology Solutions and its affiliates reserve the right to make changes to the



1

# MAGX-000912-125L00



# GaN on SiC HEMT Pulsed Power Transistor 125W Peak, 960-1215 MHz, 128µs Pulse, 10% Duty

# Production V1 18 Aug 11

**Absolute Maximum Ratings Table (1, 2, 3)** 

Supply Voltage (V <sub>DD</sub> )	+65V		
	+05 V		
Supply Voltage (V <sub>GS</sub> )	-8 to -2V		
Supply Current (I <sub>D MAX</sub> )	7.1 Apk		
Input Power (P <sub>IN</sub> )	+37dBm		
Absolute Max. Junction/Channel Temp	200°C		
MTTF (TJ<200°C)	114 years		
Pulsed Power Dissipation at 85°C	230 Wpk		
Thermal Resistance, (Tj = 70°C) V <sub>DD</sub> = 50V, I <sub>DQ</sub> = 100mA, Pout = 125W 128us Pulse / 10% Duty	0.5°C/W		
Operating Temp	-40 to +95°C		
Storage Temp	-65 to +150°C		
Mounting Temperature	See solder reflow profile		
ESD Min Machine Model (MM)	50V		
ESD Min Human Body Model (HBM)	>250V		
MSL Level	MSL1		

<sup>(1)</sup> Operation of this device above any one of these parameters may cause permanent damage.

<sup>(3)</sup> For saturated performance it recommended that the sum of (3\*Vdd + abs(Vgg)) <175

Parameter	Test Conditions	Symbol	Min	Тур	Max	Units	
DC CHARACTERISTICS							
Drain-Source Leakage Current	$V_{GS} = -8V, \ V_{DS} = 175V$	I <sub>DS</sub>	-	0.2	6	mA	
Gate Threshold Voltage	$V_{DS} = 5V, I_{D} = 15.0 \text{mA}$	V <sub>GS (th)</sub>	-5	-3.8	-2	V	
Forward Transconductance	$V_{DS} = 5V, I_{D} = 3.5 \text{mA}$	$G_{M}$	2.5	3.6	-	S	
DYNAMIC CHARACTERISTICS							
Input Capacitance	Not applicable—Input internally matched	C <sub>ISS</sub>	N/A	N/A	N/A	pF	
Output Capacitance	$V_{DS} = 50V, \ V_{GS} = -8V, F = 1MHz$	Coss	i	11	1	pF	
Feedback Capacitance	$V_{DS} = 50V, V_{GS} = -8V, F = 1MHz$	C <sub>RSS</sub>	-	1.1	-	pF	

<sup>(2)</sup> Channel temperature directly affects a device's MTTF. Channel temperature should be kept as low as possible to maximize lifetime.

<sup>•</sup> North America Tel: 800.366.2266 / Fax: 978.366.2266

Europe Tel: 44.1908.574.200 / Fax: 44.1908.574.300
 Asia/Pacific Tel: 81.44.844.8296 / Fax: 81.44.844.8298

Visit www.macomtech.com for additional data sheets and product information.

# MAGX-000912-125L00



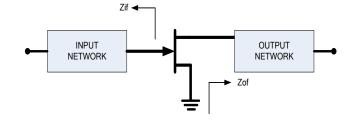
GaN on SiC HEMT Pulsed Power Transistor 125W Peak, 960-1215 MHz, 128µs Pulse, 10% Duty Production V1 18 Aug 11

Electrical Specifications: T<sub>C</sub> = 25 ± 5°C (Room Ambient )

Parameter	Test Conditions	Symbol	Min	Тур	Max	Units
RF FUNCTIONAL TESTS (V <sub>DD</sub> = 50V, I <sub>DQ</sub> = 100mA, 128us / 10% duty, 960-1215MHz)						
Input Power	Pout = 125W Peak (12.5W avg)	P <sub>IN</sub>	-	1.6	2.2	Wpk
Power Gain	Pout = 125W Peak (12.5W avg)	$G_P$	17.5	19.2	-	dB
Drain Efficiency	Pout = 125W Peak (12.5W avg)	$\eta_{\scriptscriptstyle D}$	57	62	-	%
Load Mismatch Stability	Pout = 125W Peak (12.5W avg)	VSWR-S	5:1	-	-	-
Load Mismatch Tolerance	Pout = 125W Peak (12.5W avg)	VSWR-T	10:1	i	-	-

## **Test Fixture Impedance**

F (MHz)	Z <sub>IF</sub> (Ω)	Z <sub>OF</sub> (Ω)
960	3.9 - j7.5	7.6 + j2.6
1030	3.7 - j6.6	8.3 + j1.5
1090	3.6 - j5.6	8.2 + j0.8
1150	4.7 - j6.0	8.0 + j0.6
1215	4.1 - j5.5	8.2 + j0.9



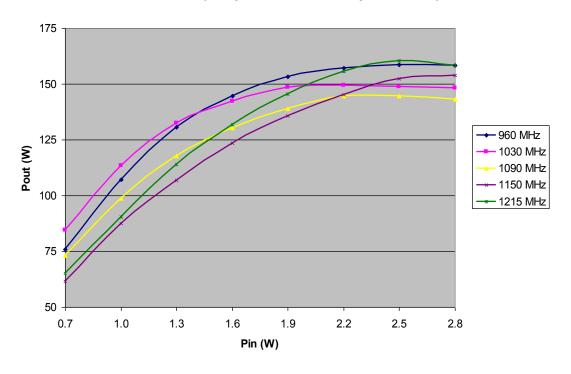
Europe Tel: 44.1908.574.200 / Fax: 44.1908.574.300
 Asia/Pacific Tel: 81.44.844.8296 / Fax: 81.44.844.8298

Visit www.macomtech.com for additional data sheets and product information.

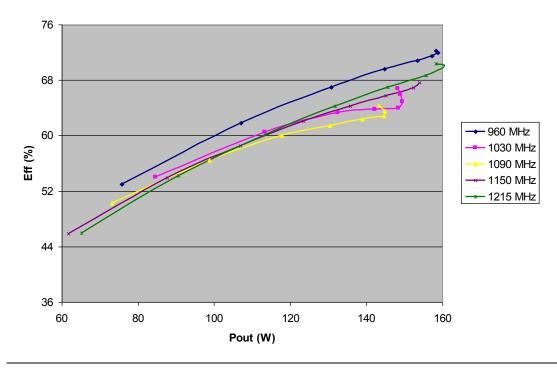


GaN on SiC HEMT Pulsed Power Transistor 125W Peak, 960-1215 MHz, 128µs Pulse, 10% Duty Production V1 18 Aug 11

## RF Power Transfer Curve (Output Power Vs. Input Power)



## RF Power Transfer Curve (Drain Efficiency Vs. Output Power)



**ADVANCED:** Data Sheets contain information regarding a product M/A-COM Technology Solutions is considering for development. Performance is based on target specifications, simulated results, and/or prototype measurements. Commitment to develop is not guaranteed.

PRELIMINARY: Data Sheets contain information regarding a product M/A-COM Technology Solutions has under development. Performance is based on engineering tests. Specifications are typical. Mechanical outline has been fixed. Engineering samples and/or test data may be available. Commitment to produce in volume is not guaranteed.

- North America Tel: 800.366.2266 / Fax: 978.366.2266
- Europe Tel: 44.1908.574.200 / Fax: 44.1908.574.300
- Asia/Pacific Tel: 81.44.844.8296 / Fax: 81.44.844.8298
  Visit www.macomtech.com for additional data sheets and product information.

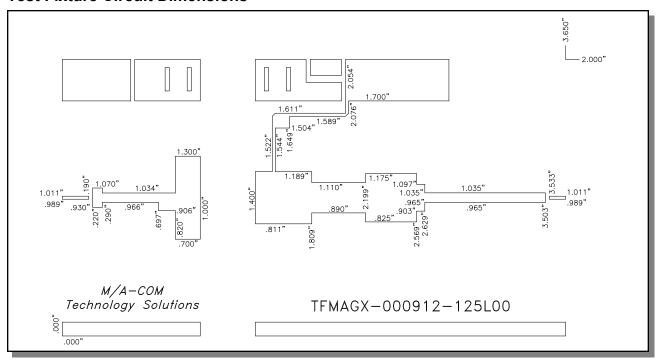
M/A-COM Technology Solutions and its affiliates reserve the right to make changes to the product(s) or information contained herein without notice.



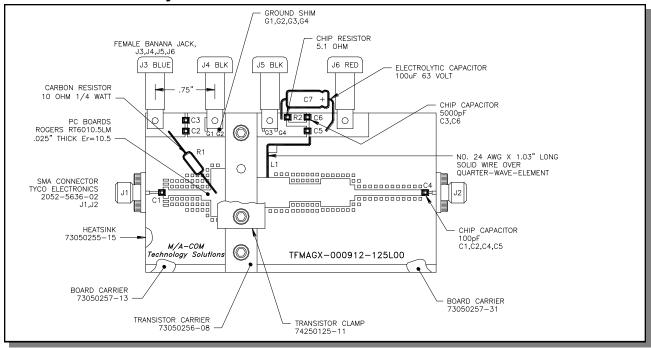
# GaN on SiC HEMT Pulsed Power Transistor 125W Peak, 960-1215 MHz, 128µs Pulse, 10% Duty

# Production V1 18 Aug 11

#### **Test Fixture Circuit Dimensions**



## **Test Fixture Assembly**



5

**ADVANCED:** Data Sheets contain information regarding a product M/A-COM Technology Solutions is considering for development. Performance is based on target specifications, simulated results, and/or prototype measurements. Commitment to develop is not guaranteed.

PRELIMINARY: Data Sheets contain information regarding a product M/A-COM Technology Solutions has under development. Performance is based on engineering tests. Specifications are typical. Mechanical outline has been fixed. Engineering samples and/or test data may be available. Commitment to produce in volume is not guaranteed.

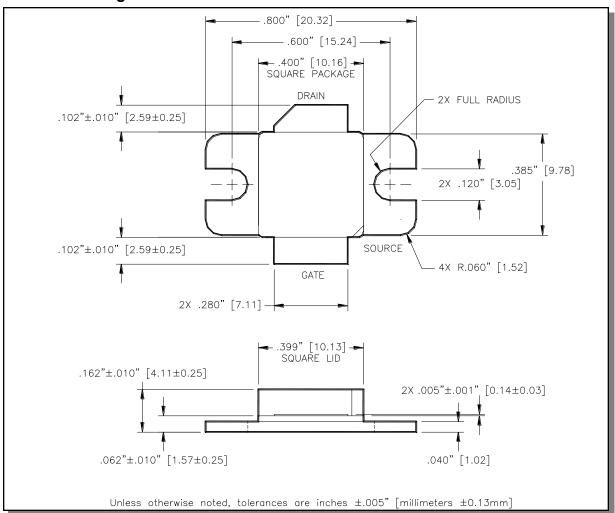
- North America Tel: 800.366.2266 / Fax: 978.366.2266
- Europe Tel: 44.1908.574.200 / Fax: 44.1908.574.300
- Asia/Pacific Tel: 81.44.844.8296 / Fax: 81.44.844.8298
  Visit www.macomtech.com for additional data sheets and product information.

M/A-COM Technology Solutions and its affiliates reserve the right to make changes to the product(s) or information contained herein without notice.



GaN on SiC HEMT Pulsed Power Transistor 125W Peak, 960-1215 MHz, 128µs Pulse, 10% Duty Production V1 18 Aug 11

### **Outline Drawing**



#### CORRECT DEVICE SEQUENCING

#### TURNING THE DEVICE ON

- 1. Set  $V_{GS}$  to the pinch-off  $(V_P)$ , typically -5V
- 2. Turn on V<sub>DS</sub> to nominal voltage (50V)
- 3. Increase V<sub>GS</sub> until the I<sub>DS</sub> current is reached
- 4. Apply RF power to desired level

#### TURNING THE DEVICE OFF

- 1. Turn the RF power off
- 2. Decrease  $V_{\text{GS}}$  down to  $V_{\text{P}}$
- 3. Decrease V<sub>DS</sub> down to 0V
- 4. Turn off V<sub>GS</sub>

6

**ADVANCED:** Data Sheets contain information regarding a product M/A-COM Technology Solutions is considering for development. Performance is based on target specifications, simulated results, and/or prototype measurements. Commitment to develop is not guaranteed.

PRELIMINARY: Data Sheets contain information regarding a product M/A-COM Technology Solutions has under development. Performance is based on engineering tests. Specifications are typical. Mechanical outline has been fixed. Engineering samples and/or test data may be available. Commitment to produce in volume is not guaranteed.

- North America Tel: 800.366.2266 / Fax: 978.366.2266
- Europe Tel: 44.1908.574.200 / Fax: 44.1908.574.300
- Asia/Pacific Tel: 81.44.844.8296 / Fax: 81.44.844.8298
  Visit www.macomtech.com for additional data sheets and product information.