

### **Packages**



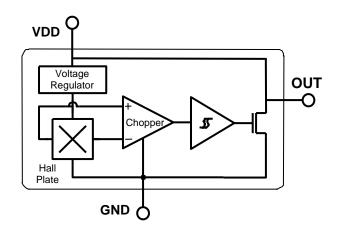
3 pin SOT23 (suffix SO)

3 pin SIP (suffix UA)

#### **Features and Benefits**

- 4.5V to 24V Operation
- -40°C to 150°C Superior temperature operation
- Bipolar technology
- Open-collector 25 mA output
- Reverse battery protection
- Solid-state reliability
- Resistant to physical stress
- Small Size-SOT23 3L or SIP 3L
- Activate with small, commercially available Permanent magnets

### **Functional Block Diagram**



 $\begin{array}{ll} \text{SIP Package} & \text{SOT Package} \\ \text{Pin 1} - \text{V}_{\text{DD}} & \text{Pin 1} - \text{V}_{\text{DD}} \\ \text{Pin 2} - \text{GND} & \text{Pin 2} - \text{OUT} \\ \text{Pin 3} - \text{OUT} & \text{Pin 3} - \text{GND} \end{array}$ 

### **Application Examples**

- Automotive, Consumer and Industrial
- Solid-state switch
- Brushless DC motor commutation
- Speed detection
- Angular position detection
- Linear position detection
- Proximity detection

### **General Description**

The SS129 is a unipolar Hall-effect sensor IC fabricated from bipolar technology. The device integrates a voltage regulator, reverse battery protection diode, Hall sensor with dynamic offset cancellation system, temperature compensation circuitry, small signal amplifier, Schmitt trigger and an open-collector output to sink up to 25 mA. With suitable output pull up, they can be used with bipolar or CMOS logic circuits

These Hall-effect switches are monolithic integrated circuits with tighter magnetic specifications, designed to operate continuously over extended temperatures to  $+150^{\circ}$ C, and are more stable with both temperature and supply voltage changes. The unipolar switching characteristic makes these devices ideal for use with a simple bar or rod magnet.

Thanks to its wide operating voltage range and extended choice of temperature range, it is quite suitable for use in automotive, industrial and consumer applications.

The device is delivered in a Small Outline Transistor (SOT) and in a Plastic Single In Line (SIP 3L flat). Both 3-lead packages are RoHS compliant.



### **Glossary of Terms**

MilliTesla (mT), Gauss Units of magnetic flux density: 1mT = 10 Gauss

RoHS Restriction of Hazardous Substances

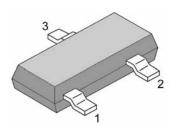
Operating Point (B<sub>OP</sub>) Magnetic flux density applied on the branded side of the package which turns the output

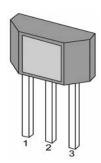
driver ON  $(V_{OUT} = V_{DSon})$ 

Release Point (B<sub>RP</sub>) Magnetic flux density applied on the branded side of the package which turns the output

driver OFF ( $V_{OUT} = high$ )

## Pin Definitions and Descriptions





| SOT Pin № | SIP Pin № | Name | Type   | Function              |
|-----------|-----------|------|--------|-----------------------|
| 1         | 1         | VDD  | Supply | Supply Voltage pin    |
| 2         | 3         | OUT  | Output | Open Drain Output pin |
| 3         | 2         | GND  | Ground | Ground pin            |

Table 1: Pin definitions and descriptions

### **Absolute Maximum Ratings**

| Parameter                 | Symbol           | Value      | Units |  |
|---------------------------|------------------|------------|-------|--|
| Supply Voltage            | $V_{DD}$         | 28         | V     |  |
| Supply Current            | $I_{DD}$         | 50         | mA    |  |
| Output Voltage            | V <sub>OUT</sub> | 28         | V     |  |
| Output Current            | I <sub>OUT</sub> | 50         | mA    |  |
| Storage Temperature Range | $T_S$            | -65 to 170 | °C    |  |

Table 2: Absolute maximum ratings

| <b>Operating Temperature Range</b> | Symbol | Value      | Units |
|------------------------------------|--------|------------|-------|
| Temperature Suffix "E"             | $T_A$  | -40 to 85  | °C    |
| Temperature Suffix "K"             | $T_A$  | -40 to125  | °C    |
| Temperature Suffix "L"             | $T_A$  | -40 to 150 | °C    |

Exceeding the absolute maximum ratings may cause permanent damage. Exposure to absolute-maximum-rated conditions for extended periods may affect device reliability.



## **General Electrical Specifications**

DC Operating Parameters  $T_A = 25^{\circ}\text{C}$ ,  $V_{DD} = 4.5\text{V}$  to 24V (unless otherwise specified)

| Parameter                 | Symbol            | ol Test Conditions                   |     | Тур  | Max | Units |
|---------------------------|-------------------|--------------------------------------|-----|------|-----|-------|
| Supply Voltage            | $V_{DD}$          | Operating                            | 4.5 |      | 24  | V     |
| Supply Current            | $I_{DD}$          | $B < B_{RP}$                         | 4   | 5    | 7   | mA    |
| Output Saturation Voltage | V <sub>DSon</sub> | $I_{OUT} = 20 \text{mA}, B > B_{OP}$ |     | 0.3  | 0.5 | V     |
| Output Leakage Current    | I <sub>OFF</sub>  | $B < B_{RP} V_{OUT} = 24V$           |     | 0.1  | 10  | μA    |
| Output Rise Time          | t <sub>r</sub>    | $R_L = 820\Omega, C_L = 20pF$        |     | 0.04 | 2.0 | μs    |
| Output Fall Time          | $t_{\rm f}$       | $R_{L} = 820\Omega, C_{L} = 20pF$    |     | 0.18 | 2.0 | μs    |

Table 3: Electrical Specifications

## **Magnetic Specifications**

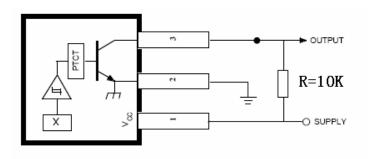
DC Operating Parameters  $V_{DD} = 4.5V$  to 24V (unless otherwise specified)

| SS129     |        |                        |     |   |
|-----------|--------|------------------------|-----|---|
| Parameter | Symbol | <b>Test Conditions</b> | Min | ] |

| Parameter       | Symbol            | Test Conditions                 | Min | Тур | Max | Units |
|-----------------|-------------------|---------------------------------|-----|-----|-----|-------|
| Operating Point | B <sub>OP</sub>   |                                 | 160 | 180 | 200 | G     |
| Release Point   | $B_{RP}$          | Ta=25°C,V <sub>DD</sub> =12V DC | 110 | 140 | 170 | G     |
| Hysteresis      | B <sub>HYST</sub> |                                 |     | 40  |     | G     |

Table 4: Magnetic Specifications

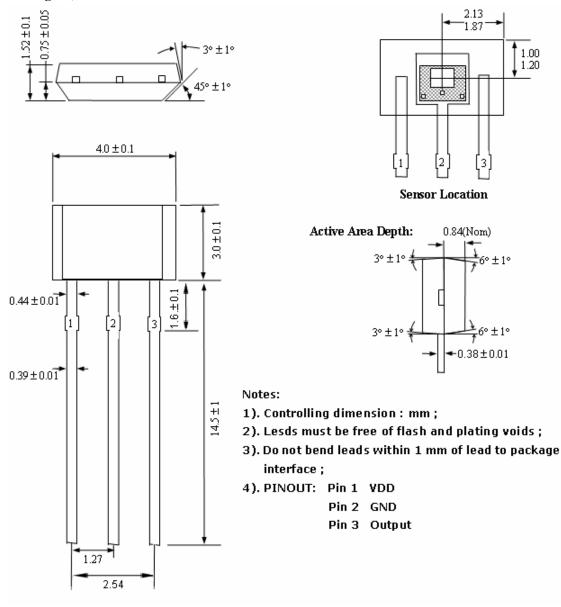
# **Application Information**





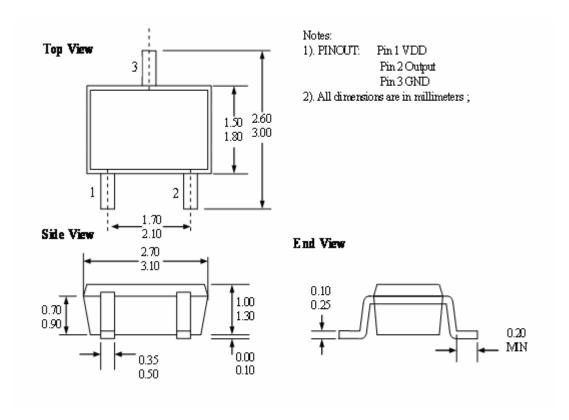
# **Package Information**

### Package A, 3-Pin SIP:





#### Package AT, 3-Pin SOT-23:



# **Ordering Information**

| Part No.  | Pb-free | Temperature Code | Package Code | Packing                      |
|-----------|---------|------------------|--------------|------------------------------|
| SS129ESOT | YES     | -40°C to 85°C    | SOT-23       | 7-in. reel, 3000 pieces/reel |
| SS129EUA  | YES     | -40°C to 85°C    | TO-92        | Bulk, 1000 pieces/bag        |
| SS129KSOT | YES     | -40°C to 125°C   | SOT-23       | 7-in. reel, 3000 pieces/reel |
| SS129KUA  | YES     | -40°C to 125°C   | TO-92        | Bulk, 1000 pieces/bag        |
| SS129LSOT | YES     | -40°C to 150°C   | SOT-23       | 7-in. reel, 3000 pieces/reel |
| SS129LUA  | YES     | -40°C to 150°C   | TO-92        | Bulk, 1000 pieces/bag        |