




N-Channel 20-V (D-S) 175°C MOSFET

PRODUCT SUMMARY				
V _{DS} (V)	$r_{DS(on)}\left(\Omega\right)$	I _D (A) ^a		
20	0.0037 @ V _{GS} = 10 V	37		
	0.0061 @ V _{GS} = 4.5 V	29		



FEATURES

- TrenchFET® Power MOSFET
- 175°C Junction Temperature
- PWM Optimized for High Efficiency
- 100% R_g Tested

APPLICATIONS

- Synchronous Buck Converter
 - Low Side
- Synchronous Rectifier
 - Secondary Rectifier

ABSOLUTE MAXIMUM RATINGS (T _A = 25°C UNLESS OTHERWISE NOTED)						
Parameter		Symbol	Limit	Unit		
Drain-Source Voltage		V _{DS}	20	.,		
Gate-Source Voltage		V_{GS}	±20			
	T _A = 25°C		37 ^a			
Continuous Drain Current ^a	T _C = 25°C	- ' _D -	70 ^b			
Pulsed Drain Current		I _{DM}	100	Α		
Continuous Source Current (Diode Conduction) ^a		I _S	37			
	T _A = 25°C		8.3ª			
Maximum Power Dissipation	T _C = 25°C	P _D	93	W		
Operating Junction and Storage Temperature Range		T _J , T _{stg}	-55 to 175	°C		

THERMAL RESISTANCE RATINGS						
Parameter		Symbol	Typical	Maximum	Unit	
	t ≤ 10 sec	R _{thJA}	15	18	°C/W	
Maximum Junction-to-Ambient ^a	Steady State		40	50		
Maximum Junction-to-Case		R _{thJC}	1.3	1.6		

Notes

a. Surface Mounted on FR4 Board, $t \le 10$ sec.

b. Limited by package

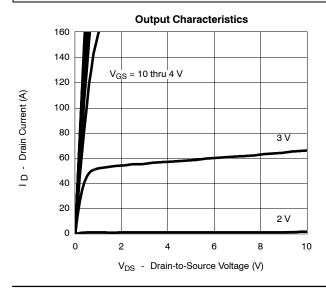
Vishay Siliconix

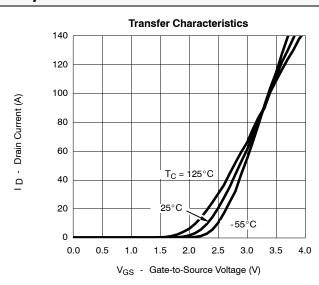


	T T	-					
Parameter	Symbol	Test Condition	Min	Typ ^a	Max	Unit	
Static							
Drain-Source Breakdown Voltage	V _{(BR)DSS}	V_{GS} = 0 V, I_D = 250 μA	20			V	
Gate Threshold Voltage	V _{GS(th)}	$V_{DS} = V_{GS}, I_D = 250 \mu\text{A}$	0.8		3.0		
Gate-Body Leakage	I _{GSS}	$V_{DS} = 0 \text{ V}, V_{GS} = \pm 20 \text{ V}$			±100	nA	
Zero Gate Voltage Drain Current	1	$V_{DS} = 16 \text{ V}, V_{GS} = 0 \text{ V}$			1		
	DSS	$V_{DS} = 16 \text{ V}, V_{GS} = 0 \text{ V}, T_{J} = 125^{\circ}\text{C}$	125°C			- μΑ	
On-State Drain Current ^b	I _{D(on)}	V _{DS} = 5 V, V _{GS} = 10 V	50			Α	
		V _{GS} = 10 V, I _D = 20 A		0.0028	0.0037		
Drain-Source On-State Resistance ^b	r _{DS(on)}	V _{GS} = 10 V, I _D = 20 A, T _J = 125°C			0.0052	Ω	
		$V_{GS} = 4.5 \text{ V}, I_D = 20 \text{ A}$		0.0047	0.0061		
Forward Transconductance ^b	9 _{fs}	$V_{DS} = 15 \text{ V}, I_{D} = 20 \text{ A}$	15			S	
Dynamic ^a							
Input Capacitance	C _{iss}			4500		pF	
Output Capacitance	C _{oss}	$V_{GS} = 0 \text{ V}, V_{DS} = 10 \text{ V}, f = 1 \text{ MHz}$		1520			
Reverse Transfer Capacitance	C _{rss}			800			
Gate Resistance	R _g		0.5	1.1	1.8	Ω	
Total Gate Charge ^c	Qg			34	153	nC	
Gate-Source Charge ^c	Q_{gs}	$V_{DS} = 10 \text{ V}, \ V_{GS} = 4.5 \text{ V}, \ I_D = 50 \text{ A}$		11			
Gate-Drain Charge ^c	Q_{gd}			10			
Turn-On Delay Time ^c	t _{d(on)}			15	25		
Rise Time ^c	t _r	V_{DD} = 10 V, R_L = 0.2 Ω		11	20	ns	
Turn-Off Delay Time ^c	t _{d(off)}	V_{DD} = 10 V, R_L = 0.2 Ω $I_D \cong$ 50 A, V_{GEN} = 10 V, R_G = 2.5 Ω		35	55		
Fall Time ^c	t _f			15	25		
Source-Drain Diode Ratings and	d Characteristi	c (T _C = 25°C)					
Pulsed Current	I _{SM}				100	А	
Diode Forward Voltageb	V _{SD}	$I_F = 50 \text{ A}, V_{GS} = 0 \text{ V}$		1.2	1.5	V	
Source-Drain Reverse Recovery Time	t _{rr}	I _F = 50 A, di/dt = 100 A/μs	1	45	90	ns	

- Guaranteed by design, not subject to production testing. Pulse test; pulse width $\leq 300~\mu s$, duty cycle $\leq 2\%$.
- Independent of operating temperature.

TYPICAL CHARACTERISTICS (25°C UNLESS NOTED)



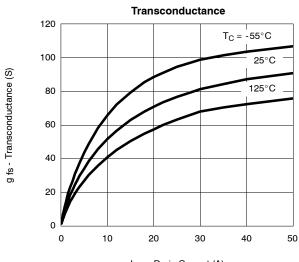




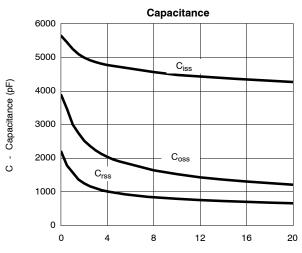


Vishay Siliconix

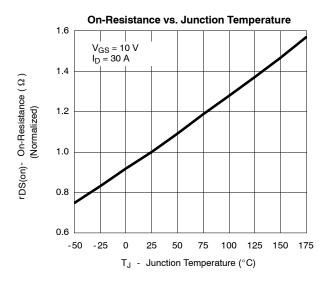
TYPICAL CHARACTERISTICS (25°C UNLESS NOTED)



 I_{D} - Drain Current (A)

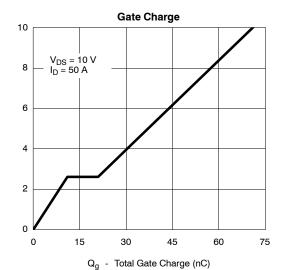


 $V_{DS}\,$ - Drain-to-Source Voltage (V)



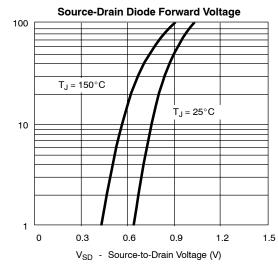
On-Resistance vs. Drain Current 0.007 0.006 rDS(on)- On-Resistance (Ω) 0.005 V_{GS} = 4.5 V0.004 $V_{GS} = 10 \text{ V}$ 0.003 0.002 0.001 0.000 0 20 40 60 80 100

I_D - Drain Current (A)



I S - Source Current (A)

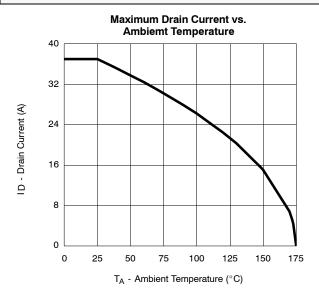
V GS - Gate-to-Source Voltage (V)

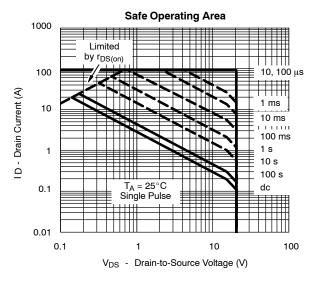


Vishay Siliconix

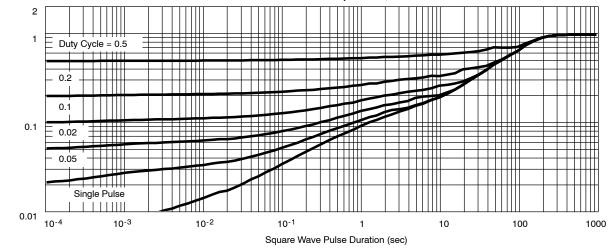


THERMAL RATINGS

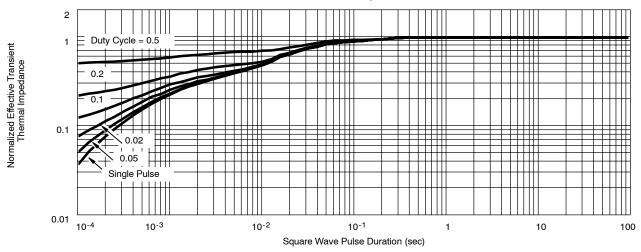




Normalized Thermal Transient Impedance, Junction-to-Ambient



Normalized Thermal Transient Impedance, Junction-to-Case



Normalized Effective Transient Thermal Impedance

Legal Disclaimer Notice



Vishay

Notice

Specifications of the products displayed herein are subject to change without notice. Vishay Intertechnology, Inc., or anyone on its behalf, assumes no responsibility or liability for any errors or inaccuracies.

Information contained herein is intended to provide a product description only. No license, express or implied, by estoppel or otherwise, to any intellectual property rights is granted by this document. Except as provided in Vishay's terms and conditions of sale for such products, Vishay assumes no liability whatsoever, and disclaims any express or implied warranty, relating to sale and/or use of Vishay products including liability or warranties relating to fitness for a particular purpose, merchantability, or infringement of any patent, copyright, or other intellectual property right.

The products shown herein are not designed for use in medical, life-saving, or life-sustaining applications. Customers using or selling these products for use in such applications do so at their own risk and agree to fully indemnify Vishay for any damages resulting from such improper use or sale.

www.vishay.com Revision: 08-Apr-05



Vishay

Disclaimer

All product specifications and data are subject to change without notice.

Vishay Intertechnology, Inc., its affiliates, agents, and employees, and all persons acting on its or their behalf (collectively, "Vishay"), disclaim any and all liability for any errors, inaccuracies or incompleteness contained herein or in any other disclosure relating to any product.

Vishay disclaims any and all liability arising out of the use or application of any product described herein or of any information provided herein to the maximum extent permitted by law. The product specifications do not expand or otherwise modify Vishay's terms and conditions of purchase, including but not limited to the warranty expressed therein, which apply to these products.

No license, express or implied, by estoppel or otherwise, to any intellectual property rights is granted by this document or by any conduct of Vishay.

The products shown herein are not designed for use in medical, life-saving, or life-sustaining applications unless otherwise expressly indicated. Customers using or selling Vishay products not expressly indicated for use in such applications do so entirely at their own risk and agree to fully indemnify Vishay for any damages arising or resulting from such use or sale. Please contact authorized Vishay personnel to obtain written terms and conditions regarding products designed for such applications.

Product names and markings noted herein may be trademarks of their respective owners.

Revision: 18-Jul-08

Document Number: 91000 www.vishay.com