

SDB20150PI

Schottky Barrier Rectifier

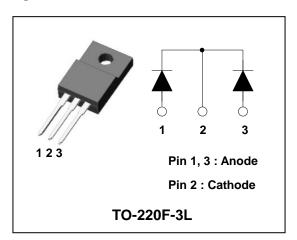
DUAL COMMON CATHODE SCHOTTKY RECTIFIER

Features

- Low forward voltage drop and leakage current
- Low power loss and High efficiency
- High surge capability
- Dual common cathode rectifier
- Full lead(Pb)-free component and RoHS compliant device

Applications

- Power supply Output rectification
- Converter
- Free-wheeling diode
- Reverse battery protection
- Power inverters



Product Characteristics

I _{F(AV)}	2 X 10A
V_{RRM}	150V
V _{FM} at 125℃	0.78V
I _{FSM}	120A

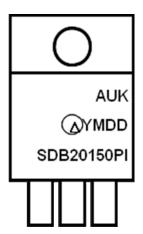
Description

The SDB20150PI has two schottky barriers arranged in a common cathode configuration. Typical applications are in switching power supplies, converters, free-wheeling diodes, and reverse battery protection.

Ordering Information

Device	Marking Code	Package	Packaging
SDB20150PI	SDB20150PI	TO-220F-3L	Tube

Marking Information



AUK = Manufacture Logo

 Δ = Control Code of Manufacture

YMDD = Date Code Marking

-. Y = Year Code

-. M = Monthly Code

-. D = Daily Code

SDB20150PI = Specific Device Code

KSD-D0O008-001

Absolute Maximum Ratings (Limiting Values)

Characteristic		Symbol	Value	Unit
Maximum repetitive reverse voltage Maximum working peak reverse voltage Maximum DC blocking voltage		$egin{array}{c} egin{array}{c} egin{array}{c} V_{RRM} \ V_{R} \end{array}$	150	٧
Maximum average forward rectified current	per diode	I _{F(AV)}	10	A
	total device		20	
Peak forward surge current 8.3ms single half sine-wave superimposed on rated load per diode		I _{FSM}	120	А
Storage temperature range		T _{stg}	-45℃ to +150℃	${\mathbb C}$
Maximum operating junction temperature		T _j	150	${\mathbb C}$

Thermal Characteristics

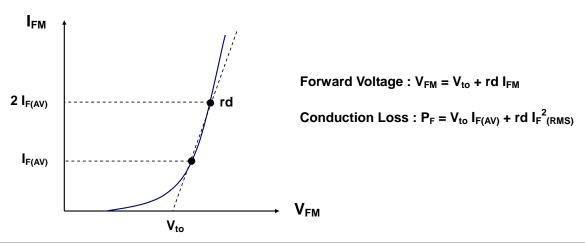
Characteristic		Symbol	Value	Unit
Maximum thermal resistance junction to case	per diode	D	4.0	- ℃/W
	total device	$R_{th(j-c)}$	3.6	

Electrical Characteristics (Per Diode)

Characteristic	Symbol	Test Condition		Min.	Тур.	Max.	Unit
Peak forward voltage drop	V _{FM} ⁽¹⁾	I _{FM} = 10A	T _j =25℃	-	0.80	0.88	V
			T _j =125℃	-	0.75	0.78	V
Doverno lockago ourrent	I _{RM} ⁽¹⁾	$V_R = V_{RRM}$	T _j =25℃	-	-	20	uA
Reverse leakage current			T _j =125℃	-	-	20	mA
Junction capacitance	C _j	$V_R = 4V_{DC}$, f=1MHz		-	220	-	pF

Note : (1) Pulse test : $t_P \le 380~\mu s$, Duty cycle $\le 2\%$

To evaluate the conduction losses use the following equation: P_F = 0.7 $I_{F(AV)}$ + 0.025 $I_{F(RMS)}^{\ 2}$



KSD-D00008-001 2

Rating and Characteristic Curves (Per Diode)

Fig. 1) Typical Forward Characteristics

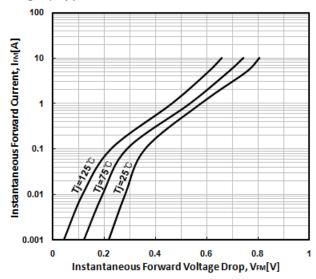


Fig. 3) Maximum Forward Derative Curve

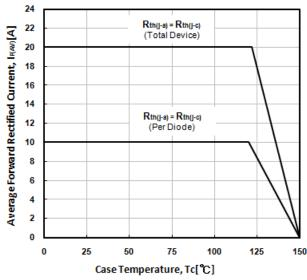


Fig. 5) Maximum Non-Repetitive Peak Forward Surge Current

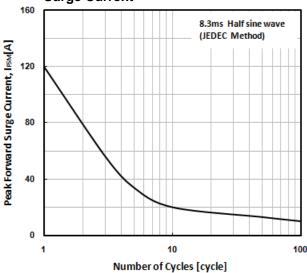


Fig. 2) Typical Reverse Characteristics

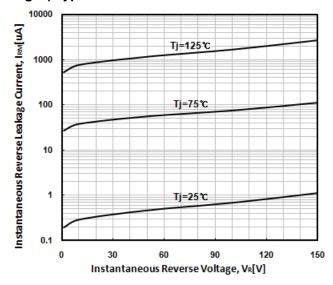


Fig. 4) Forward Power Dissipation

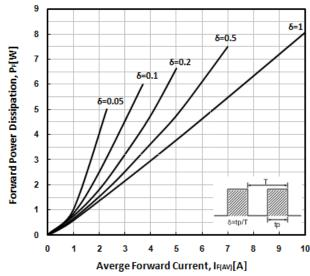
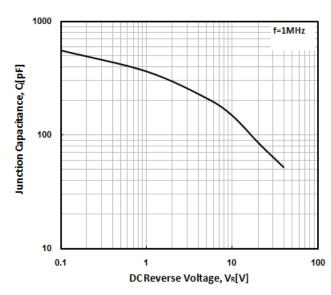


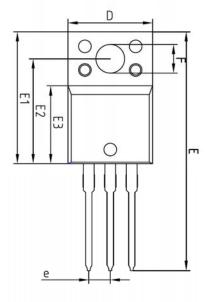
Fig. 6) Typical Junction Capacitance

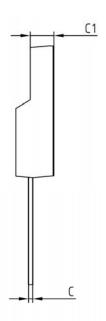


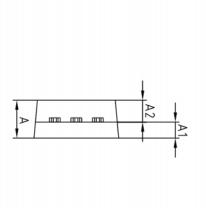
KSD-D00008-001 3

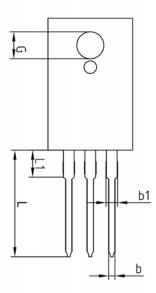
SDB20150PI

Package Outline Dimension









SYMBOL	MINIMUM	NOMINAL	MAXIMUM	NOTE
Α	-	-	4.60	
A1	2.45	2.50	2.55	
A2	1.95	2.00	2.05	
Ь	0.65	0.75	0.85	
b1	1.07	1.27	1.47	
С	0.40	0.50	0.60	
C1	2.70	2.80	2.90	
D	9.90	10.00	10.10	
Ε	28.00	-	28.60	
E1	15.50	15.60	15.70	
E2	12.30	12.40	12.50	
E3	9.15	9.20	9.25	
F	3.30	3.40	3.50	
G	3.10	3.20	3.30	
е	2.54 BSC			
L	12.40	_	13.00	
L1				

SDB20150PI

The AUK Corp. products are intended for the use as components in general electronic equipment (Office and communication equipment, measuring equipment, home appliance, etc.).

Please make sure that you consult with us before you use these AUK Corp. products in equipments which require high quality and / or reliability, and in equipments which could have major impact to the welfare of human life(atomic energy control, airplane, spaceship, transportation, combustion control, all types of safety device, etc.). AUK Corp. cannot accept liability to any damage which may occur in case these AUK Corp. products were used in the mentioned equipments without prior consultation with AUK Corp..

Specifications mentioned in this publication are subject to change without notice.

KSD-D0O008-001 5