## **DIN 41612**

## TYPE HALF Q (REVERSED) - MALE

16 and 32 Contacts


2 Rows

Class 2 and 3

2.54mm(0.1"), 5.08mm(0.2" Half loaded) Pitch

**High Reliability** 

**UL** Approved



# **SPECIFICATION**

### **Material**

Insulator: Glass filled polyester

(PBT, UL flammability 94V-0)

Contacts: Female copper alloy, male brass

Contact finish: Contact area: Gold over nickel (per requirements

of performance class 3, class 2)

Termination area: Tin - plated or Gold-plated for

long wrap post

### Mechanical

Insertion force: 32 contacts max. 30N

16 contacts max. 15N

Withdrawal force per contact: min 0.15N

Temperature range: -55°C to +125°C

Air and creepage distance 1.2mm min.

**Electrical** 

Current rating: 20°C 2A

70°C 1A 100°C 0.5A

Contact resistance: ≤20mΩ (testing current 100mA)

≤40mΩ after 400 mating cycles

Capacitance between

adjacent contacts: Appr. 2pF Insulation resistance:  $\geq 10^{12}\Omega$ 

(between adjacent contacts at 100 VDC)

1,000Vrms between contacts (2.54mm spacing) Test voltage:

1,550Vrms between contacts (5.08mm spacing) 1,550Vrms between contacts and body

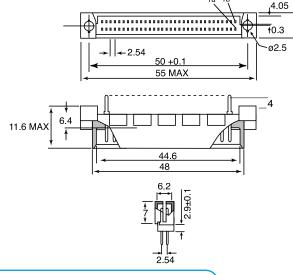
Operating voltage: 250V AC

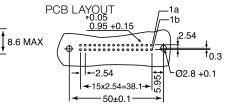
### **Agency approval**

U/L Electric rating: 250V, 2A

Mating Cycles: Class 2 = 400 Class 3 = 50

# **OUTLINE DRAWING**





5.1 **+** +

 $\Phi$ 

Ф Ф



\_ิ 8.3

# a + b a + b a + • + • b + • + • All even no.

## **ORDERING INFORMATION**

DBC Dubilier Connectors DIN Series

DIN 41612

M Connector Type

> M = Male 16 = 16 ways 32 = 32 ways

16

 $N^{\underline{\circ}}$  of Ways

HQ Housing Style

Ф

Φ

Ф

HQ = Half Q

Position of

M2.5/ø2.8

44.8 50±0.1

Contacts A = A rowAB = A+B rows AB1=AB even nº.

Termination Style S = Straight Solder Tail length options available on request

S

Quality Class

3 = class 3 2 = class 2

246



### **DIN 41612**

16 and 32 Contacts


2 Rows

Class 2 and 3

2.54mm(0.1"), 5.08mm(0.2" Half loaded) Pitch

**High Reliability** 

**UL Approved** 



TYPE HALF Q (REVERSED) - FEMALE

## **SPECIFICATION**

**Material** 

Insulator: Glass filled polyester

(PBT, UL flammability 94V-0)

Contacts: Female copper alloy, male brass

Contact finish: Contact area: Gold over nickel (per requirements

of performance class 3, class 2)

Termination area: Tin - plated or Gold-plated for

long wrap post

Mechanical

Insertion force: 32 contacts max. 30N

16 contacts max. 15N

Withdrawal force per contact: min 0.15N

Temperature range: -55°C to +125°C

Air and creepage distance 1.2mm min.

#### **Electrical**

Current rating: 20°C 2A

70°C 1A 100°C 0.5A

Contact resistance:  $\leq 20 \text{m}\Omega$  (testing current 100mA)

≤40mΩ after 400 mating cycles

Capacitance between

adjacent contacts: Appr. 2pF Insulation resistance:  $\geq 10^{12}\Omega$ 

(between adjacent contacts at 100 VDC)

**Test voltage:** 1,000Vrms between contacts (2.54mm spacing)

1,550Vrms between contacts (5.08mm

spacing)

1,550Vrms between contacts and body

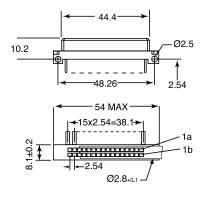
Operating voltage: 250V AC

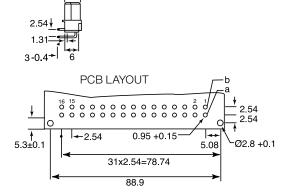
**Agency approval** 

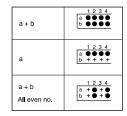
U/L Electric rating: 250V, 2A

Mating Cycles: Class 2 = 400 Class 3 = 50

# **OUTLINE DRAWING**







## **ORDERING INFORMATION**

DBC	DIN	F	16	HQ	Α	RA	3
Dubilier Connectors	Series	Connector Type	Nº of Ways	Housing Style	Position of Contacts	Termination Style	Quality Class
	DIN 41612	F = Female	16 = 16 ways 32 = 32 ways	HQ = Half HQ	A = A row AB = A+B rows AB1=AB even n°.	RA = Right Angled Solder	3 = class 3 2 = class 2