

DO NOT SCALE FROM THIS PRINT

## **DESIGNED & DIMENSIONED** IN MILLIMETERS[INCHES]

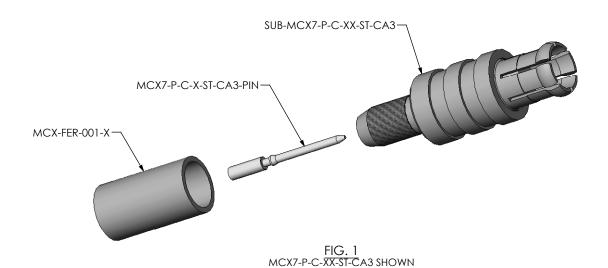
MCX7-P-C-XX-ST-CA3 **GENDER TERMINATION** -P: PLUG -CA3: CABLE (RG179) **ORIENTATION** 

-C: CABLE

PLATING SPECIFICATION -HN: HEAVY GOLD/NICKEL (SEE NOTE 7 & 8) (SUB-MCX7-P-C-FN-ST-CA3) (MCX7-P-C-H-ST-CA3-PIN) (MCX-FER-001-N)

-ST: STRAIGHT

-H: HEAVY GOLD (SEE NOTE 7 & 8) (SUB-MCX7-P-C-F-ST-CA3) (MCX7-P-C-H-ST-CA3-PIN) (MCX-FER-001-F)



## NOTES:

1. © REPRESENTS A CRITICAL DIMENSION.
2. CENTER CONTACT PUSHOUT FORCE: 10 N [2.25 LB] MIN.

3. SEE SHEET 3 FOR TERMINATION INFORMATION.

4. NOTE DELETED.

5. PRODUCT TO BE PACKAGED PER PACKAGING STANDARD CO-HD-WI-3040-M.

6. RoHs COMPLIANT.

7. COMPONENT PLATING DESIGNATIONS:

-H: .000030" MIN. GOLD OVER .000050" MIN. NICKEL. -F: .000003" MIN. GOLD OVER .000050" MIN. NICKEL.

-N: .000100" MIN. NICKEL

8. ASSEMBLY PLATING DESIGNATIONS:

-HN: (CENTER CONTACT)-H: (OUTER CONTACT)-F:

(REMAINING METÁL PARTS)-N:

-H: (CENTER CONTACT)-H:

(OUTER CONTACT)-F: (REMAINING METAL PARTS)-F:



F:\DWG\MISC\MKTG\MCX7-P-C-XX-ST-CA3-MKT.SLDDRW

UNLESS OTHERWISE SPECIFIED, DIMENSIONS ARE IN MILLIMETERS [INCHES]. TOLERANCES ARE:

DECIMALS **ANGLES** 2 °

.X: ±0.3 [.01] .XX: ±0.13 [.005] .XXX: ±0.051 [.0020]

## PROPRIETARY NOTE

THIS DOCUMENT CONTAINS INFORMATION CONFIDENTIAL AND PROPRIETARY TO SAMTEC, INC. AND SHALL NOT BE REPRODUCED OR TRANSFERRED TO OTHER DOCUMENTS OR DISCLOSED TO OTHERS OR USED FOR ANY PURPOSE OTHER THAN THAT WHICH IT WAS OBTAINED WITHOUT THE EXPRESSED WRITTEN CONSENT OF SAMTEC, INC.

SHELL, FERRULES: BRASS **CONTACT: BRASS** DIELECTRIC: PTFE



RECOMMENDED CABLE STRIPPING

2.0[.079]

520 PARK EAST BLVD, NEW ALBANY, IN 47150 PHONE: 812-944-6733 FAX: 812-948-5047 e-Mail info@SAMTEC.com

MCX STRAIGHT CABLE PLUG, RG179-75 OHM

MCX7-P-C-XX-ST-CA3

BY: R MUSSER

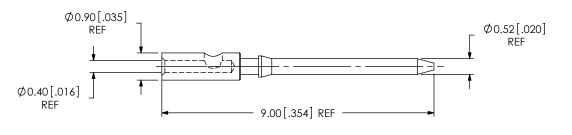
02/06/2008

SHEET 1 OF 3

3.9[.154]

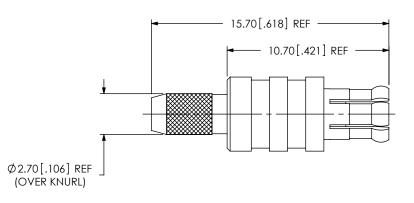
9.1 [.358]

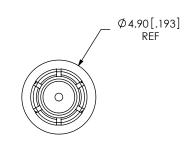




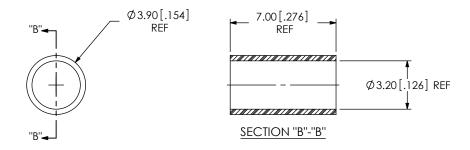
SAMTEC PART NUMBER	ITEM
MCX7-P-C-X-ST-CA3-PIN	PIN

**SCALE 8:1** 





SAMTEC PART NUMBER	ITEM
SUB-MCX7-P-C-XX-ST-CA3	SUB ASSEMBLY



SAMTEC PART NUMBER	ITEM
MCX-FER-001-X	OUTER FERRULE

F:\DWG\MISC\MKTG\MCX7-P-C-XX-ST-CA3-MKT.SLDDRW

## PROPRIETARY NOTE

INSTITUTE THE TOTAL THE TO

DO NOT SCALE DRAWING

SHEET SCALE: 4:1



520 PARK EAST BLVD, NEW ALBANY, IN 47150 PHONE: 812-944-6733 FAX: 812-948-5047 e-Mail info@SAMTEC.com code 55322

DESCRIPTION

MCX STRAIGHT CABLE PLUG, RG179-75 OHM

DWG

MCX7-P-C-XX-ST-CA3

BY: R MUSSER 02/06/2008 SHEET 2 OF 3

