# SOLAHD

## Silver Line Series - Single & Multi-Output Linears

The Silver Line series follows the industry accepted footprint for open frame, linear power supplies. Standard screw terminal connections and optional covers are offered for safety considerations.

### Applications

- Industrial Control Circuits and Components
- Instrumentation
- Drives
- CNC Machinery
- Equipment for food industry
- Microprocessor Circuits
- Analog Circuits
- Noise sensitive Circuitry and Sensors

## Features

- Easy-to-install screw terminal connections
- Cover options
- Industry standard footprint
- Universal input and approvals (115/230 Vac)
- Low noise, extremely quiet DC output. For noise sensitive or analog circuitry.
- Fast transient response. Ideal for test applications.
- Built-in OVP on 5 V models and optional on 12, 15 and 24 V models
- Automatic resetting overload protection
- Short circuit protected
- Two year limited warranty

## **Certifications and Compliances**

- c Sus Recognized Component, ITE - UL 60950-1
- 🚯 Certified, ITE
- CSA C22.2 CSA 60950-1
- . (E
  - IEC60950-1



## Specifications

Parameter	Condition	Limit				
	Input					
Input Voltage	100/120/220/2 Vac Select					
Input Frequency		47-63 Hz				
	Output					
Line Regulation	for 10% change	0.05%				
Load Regulation	for 50% change	0.05%				
Ripple		3.0 mV maximum Peak-to-Peak				
DC Output Adjustment Range		±5% Minimum				
Overvoltage Protection		All 5-Volt outputs include build-in OVP as standard (setting is 6.2 V ±0.4 V) OVP is optionally available on other types				
Transient Response Time	at 50% Load Changes	50 msec.				
Overload Protection		Automatic current limit foldback				
Remote Sensing	Available to compensate for output voltage drop on selected models.	0.5 Vdc				
	General					
Operating Temperature Range	Derate to 40% at +70°C	0 to +50°C				
Storage Temperature Range		-25°C to +85°C				
Temperature Coefficient (Typical)		0.01% 0°C				
Stability	After warm-up	±.5%				
EMI/RFI	Linear power supplies have inherently low conducted and radiate noise levels	For most system applications they will meet requirements of FCC Class B and VDE 0871 for Class B				
Cover Option	Derate power by an additi	onal 15%				
Cooling	Forced air. 20 CFM required for full rating Derate 30% without cooling					

Specifications are typical. Load Regulation on outputs without Remote Sense, .1% typical.

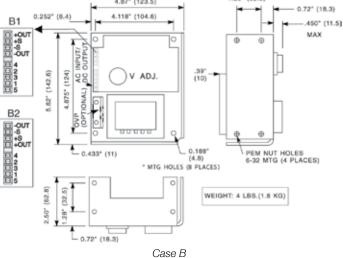
# SOLAHD

**Dimensions - inches (mm)** 

## SL Series Selection Table

Catalog Number	Output 1	Output 2	Output 3	Case
SLS-05-030-1T	5 V @ 3 A * <sup>2</sup>	_	-	А
SLS-05-060-1T	5 V @ 6 A * 2	_	_	B1
SLS-05-090-1T			-	С
SLS-05-120-1T	5 V @ 12 A *2	-	-	12
SLS-12-017T1	12 V @ 1.7 A <sup>2</sup> or 15 V @ 1.5 A	_	_	А
SLS-12-034T	12 V @ 3.4 A <sup>2</sup>	-	-	B1
SLS-12-051T	12 V @ 5.1 A <sup>2</sup>	-	-	С
SLS-12-068T	12 V @ 6.8 A <sup>2</sup>	-	-	12
SLS-15-045T	15 V @ 4.5 A <sup>2</sup>	-	-	С
SLS-15-060T	15 V @ 6 A <sup>2</sup>	-	-	12
SLS-24-012T	24 V @ 1.2 A v	-	-	А
SLS-24-024T	24 V @ 2.4 A <sup>2</sup>	-	-	B2
SLS-24-036T	24 V @ 3.6 A <sup>2</sup> –		-	С
SLS-24-048T	24 V @ 4.8 A <sup>2</sup>			12
SLS-24-072T	24 V @ 7.2 A <sup>2</sup>	-	-	К
SLS-24-120T	24 V @ 12.0 A <sup>2</sup>	-	-	L
SLD-12-1010-12T <sup>1</sup>	12 V @ 1 A or 15 V @ .8 A	-12 V @ 1 A or -15 V @ .8	-	H1
SLD-12-1818-12T <sup>1</sup>	12 V @ 1.8 A or 15 V @ 1.5 A	-12 V @ 1.8 A or -15 V @ 1.5 A	-	D
SLD-12-3434-12T	12 V @ 3.4 A <sup>2</sup>	-12 V @ 3.4 A <sup>2</sup>	_	13
SLD-15-3030-15T	15 V @ 3 A <sup>2</sup>	-15 V @ 3 A <sup>2</sup> –		13
SLD-12-6034-05T	5 V @ 6 A * 2	12 V @ 3.4 A <sup>2</sup>	-	11
SLD-12-3015-05T	5 V @ 3 A * 2	12 V@ 1.5 A –		C1
SLT 12-20404-12T 1	5 V @ 2 A * 2	12 V @ .4 A or 15 V @ .4 A	-12 V @ .4 A or -15 V @ .4 A	H2
SLT 12-31010-12T1	5 V @ 3 A * 2	12 V @ 1 A <sup>2</sup> or 15 V @ .8 A	-12 V @ 1 A <sup>2</sup> or -15 V @ .8 A	F
SLT 12-61818-12T1	5V @ 6A *2	12 V @1.8 A or 15 V @1.5 A	-12 V @ 1.8 A or -15 V @ 1.5 A	G2
	Over Voltage	Protector (OVP)		
SL0-12-000-1	6.2 V to 34 V Adjustable @ 8 A	For Cases B through K		J1
SL0-12-000-TB	6.2 V to 34 V Adjustable @ 8 A	For Case A or Cases B through K (when used with a cover)		

#### to °o 4.843\* (123) 1.62" (41) 0.48" (12.2) 4.142" (105.2) .744\* (18.9) AC INPUT/ DC OUTPUT 8**3** 6 0 াল 000 000 3.992" (101.4) OVP (OPTIONAL) (85.6) V ADJ. 3.370" 6 1 á 0.188\* ' MTG HOLES (6 PLACES) (14-8) (18.9)WEIGHT: 2.43 LBS. (1.1 KG) 58. 744\* PEM NUT HOLES 6-32 MTG (4 PLACES) Å .450" (11.5) MAX Case A 1.28" (32.5) 4.87" (123.5)



### **Cover Options**

Catalog Number	Description	Catalog Number	Description
SLCASA-CVR	Cover for Case A	SLCASI-CVR	Cover for Cases I1, I2, & I3
SLCASB-CVR	Cover for Case B	SLCASK-CVR	Cover for Case K
SLCASC-CVR	Cover for Case C	SLCASL-CVR	Cover for Case L

Note:

Covers are sold separately. When used, derate the power supply by 15% of its rated value.

*	With Built-In OVP
1.	12/15 Volt models are factory set for 12 Volt operation. 15 Volt operation
	is field adjustable.

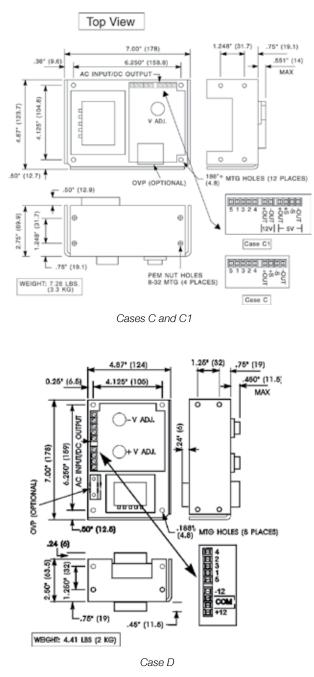
2. With Remote Sense (R.S.)

Notes:

## Contact **Technical Services** at **(800) 377-4384** with any questions. Visit our website at www.solahd.com.

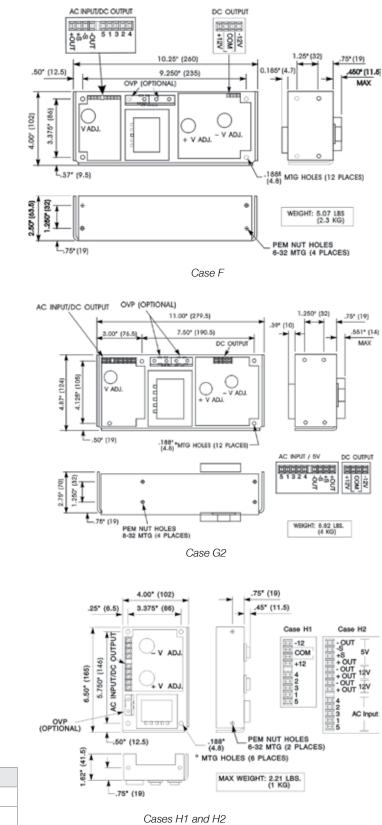
# SOLAHD

## Silver Line Dimensions (inches/mm)

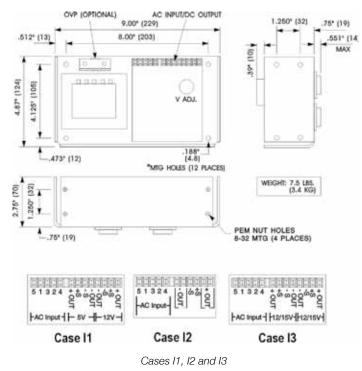


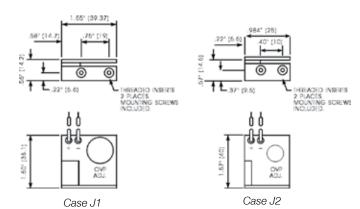
## **AC Input Jumper Connections**

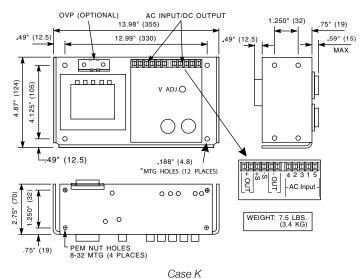
For use at:	100 Vac	120 Vac	220 Vac	230/240 Vac
Connect:	1-3, 2-4	1-3, 2-4	2-3	2-3
Apply AC:	1&5	1 & 4	1&5	1 & 4

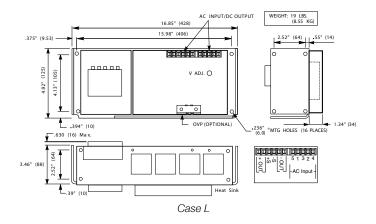


## Silver Line Dimensions (inches/mm)









Contact **Technical Services** at **(800) 377-4384** with any questions. Visit our website at www.solahd.com.

All dimensions in inches (mm). Dimensions may change and should not be used for construction purposes.

Be sure to specify the complete part number when ordering. Orders may be placed with your local SolaHD distributor.

## **Mouser Electronics**

Authorized Distributor

Click to View Pricing, Inventory, Delivery & Lifecycle Information:

Sola/Hevi-Duty:

SLS-05-060-1TSLS-15-060TSLT-12-20404-12TSLS-05-120-1TSLO-12-000-1SLO-12-000-TBSLS-24-012TSLS-24-036TSLS-24-120TSLD-12-1010-12TSLS-15-045TSLS-24-072TSLS-24-048TSLS-12-034TSLD-12-1818-12TSLS-12-051TSLD-12-3015-05TSLS-05-030-1TSLT-12-61818-12TSLS-05-090-1TSLD-15-3030-15TSLS-24-024TSLT-12-31010-12TSLS-12-017TSLD-12-3434-12TSLCASK-CVR