TOSHIBA Field Effect Transistor Silicon P Channel MOS Type

SSM6P36FE

○ Power Management Switches

- 1.5-V drive
- Low ON-resistance: $R_{on} = 3.60 \Omega (max) (@V_{GS} = -1.5 V)$ $R_{on} = 2.70 \Omega (max) (@V_{GS} = -1.8 V)$ $R_{on} = 1.60 \Omega (max) (@V_{GS} = -2.8 V)$
 - $R_{on} = 1.31 \Omega (max) (@V_{GS} = -2.6 V)$ $R_{on} = 1.31 \Omega (max) (@V_{GS} = -4.5 V)$

Absolute Maximum Ratings (Ta = 25 °C) (Common to the Q1, Q2)

Characteristics		Symbol	Rating	Unit	
Drain-source voltage		V _{DSS}	-20	V	
Gate-source voltage		V _{GSS}	±8	V	
Drain current	DC	I _D	-330	mA	
	Pulse	I _{DP}	-660		
Drain power dissipation		P _D (Note1)	150	mW	
Channel temperature		T _{ch}	150	°C	
Storage temperature range		T _{stg}	–55 to 150	°C	

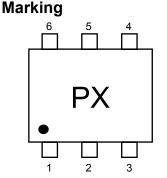
Note: Using continuously under heavy loads (e.g. the application of high temperature/current/voltage and the significant change in temperature, etc.) may cause this product to decrease in the reliability significantly even if the operating conditions (i.e. operating temperature/current/voltage, etc.) are within the absolute maximum ratings.

Please design the appropriate reliability upon reviewing the Toshiba Semiconductor Reliability Handbook ("Handling Precautions"/"Derating Concept and Methods") and individual

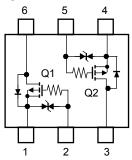
reliability data (i.e. reliability test report and estimated failure rate, etc). Note 1: Total rating

Mounted on an FR4 board

(25.4 mm \times 25.4 mm \times 1.6 mm, Cu Pad: 0.135 mm² \times 6)



Equivalent Circuit (top view)



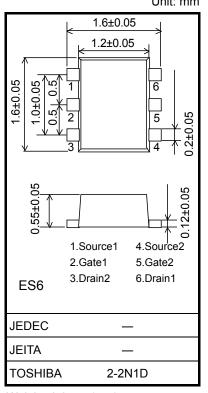
Handling Precaution

When handling individual devices (which are not yet mounted on a circuit board), ensure that the environment is protected against static electricity. Operators should wear anti-static clothing, and containers and other objects that come into direct contact with devices should be made of anti-static materials.

Usage Considerations

Let V_{th} be the voltage applied between gate and source that causes the drain current (I_D) to below (–1 mA for the SSM6P36FE). Then, for normal switching operation, V_{GS(on)} must be higher than V_{th}, and V_{GS(off)} must be lower than V_{th}. This relationship can be expressed as: V_{GS(off)} < V_{th} < V_{GS(on)}.

Take this into consideration when using the device.



Weight: 3.0 mg (typ.)

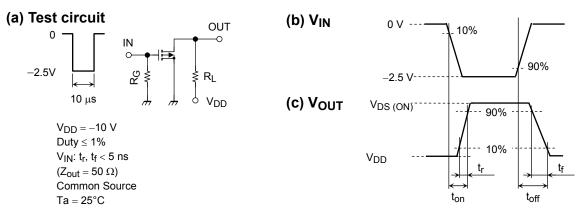
Unit: mm

Electrical Characteristics (Ta = 25°C) (Q1, Q2 Common)

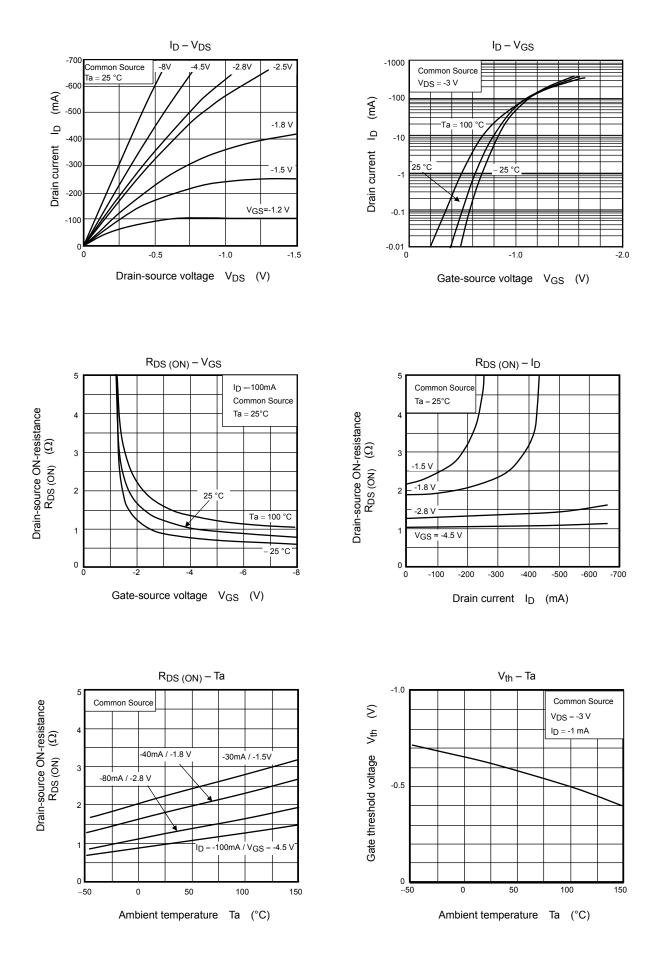
Character	istics	Symbol	Test Conditions	Min	Тур.	Max	Unit
Drain source breakdown voltege	V (BR) DSS	$I_D = -1 \text{ mA}, V_{GS} = 0 \text{ V}$	-20		_	V	
Drain-source breakdown voltage		V (BR) DSX	$I_D = -1 \text{ mA}, V_{GS} = 8 \text{ V}$	-12	—		
Drain cutoff current		I _{DSS}	$V_{DS} = -16 V, V_{GS} = 0 V$	—	—	-10	μA
Gate leakage currer	nt	I _{GSS}	$V_{GS} = \pm 8 \text{ V}, V_{DS} = 0 \text{ V}$	—	_	±1	μA
Gate threshold volta	ige	V _{th}	$V_{DS} = -3 V, I_D = -1 mA$	-0.3	_	-1.0	V
Forward transfer ad	mittance	Y _{fs}	$V_{DS} = -3 V, I_D = -100 mA$ (Note2)	190	_	_	mS
Drain-source ON-resistance	R _{DS (ON)}	$I_D = -100 \text{mA}, V_{GS} = -4.5 \text{ V}$ (Note2)	—	0.95	1.31	Ω	
		$I_D = -80 \text{mA}, V_{GS} = -2.8 \text{ V}$ (Note2)	—	1.22	1.60		
		$I_D = -40 \text{mA}, V_{GS} = -1.8 \text{ V}$ (Note2)	—	1.80	2.70		
		$I_D = -30 \text{mA}, V_{GS} = -1.5 \text{ V}$ (Note2)	—	2.23	3.60		
Input capacitance Output capacitance		C _{iss}	V _{DS} = -10 V, V _{GS} = 0 V, f = 1 MHz	—	43	_	pF
		C _{oss}			10.3	_	
Reverse transfer capacitance		C _{rss}			6.1		
Total Gate Charge Q _g			—	1.2			
Gate-Source Charge		Q_{gs}	V _{DS} = -10 V, I _{DS} = -330mA V _{GS} = -4 V	—	0.85	_	nC
Gate-Drain Charge		Q_{gd}			0.35	—	
Switching time	Turn-on time	t _{on}	V_{DD} = -10 V, I_{D} = -100mA V_{GS} = 0 to -2.5 V, R_{G} = 50 Ω	_	90	_	ns
	Turn-off time	t _{off}			200		
Drain-source forward voltage		V _{DSF}	$I_D = 330 \text{mA}, V_{GS} = 0 \text{ V}$ (Note2)	_	0.88	1.2	V

Note2: Pulse test

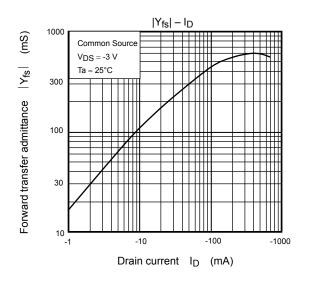
Switching Time Test Circuit

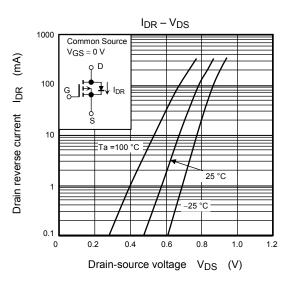


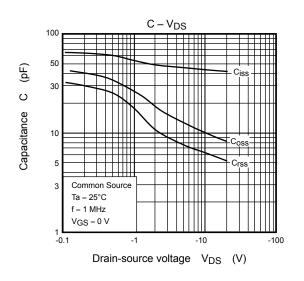
TOSHIBA

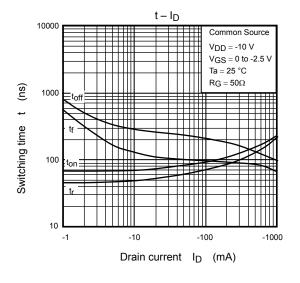


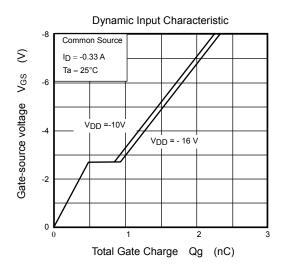
TOSHIBA



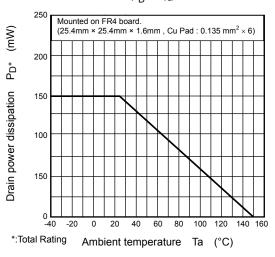








P_D∗ – Ta



RESTRICTIONS ON PRODUCT USE

- Toshiba Corporation, and its subsidiaries and affiliates (collectively "TOSHIBA"), reserve the right to make changes to the information in this document, and related hardware, software and systems (collectively "Product") without notice.
- This document and any information herein may not be reproduced without prior written permission from TOSHIBA. Even with TOSHIBA's written permission, reproduction is permissible only if reproduction is without alteration/omission.
- Though TOSHIBA works continually to improve Product's quality and reliability, Product can malfunction or fail. Customers are responsible for complying with safety standards and for providing adequate designs and safeguards for their hardware, software and systems which minimize risk and avoid situations in which a malfunction or failure of Product could cause loss of human life, bodily injury or damage to property, including data loss or corruption. Before creating and producing designs and using, customers must also refer to and comply with (a) the latest versions of all relevant TOSHIBA information, including without limitation, this document, the specifications, the data sheets and application notes for Product and the precautions and conditions set forth in the "TOSHIBA Semiconductor Reliability Handbook" and (b) the instructions for the application that Product will be used with or for. Customers are solely responsible for all aspects of their own product design or applications, including but not limited to (a) determining the appropriateness of the use of this Product in such design or applications; (b) evaluating and determining the applicability of any information contained in this document, or in charts, diagrams, programs, algorithms, sample application circuits, or any other referenced documents; and (c) validating all operating parameters for such designs and applications. TOSHIBA ASSUMES NO LIABILITY FOR CUSTOMERS' PRODUCT DESIGN OR APPLICATIONS.
- Product is intended for use in general electronics applications (e.g., computers, personal equipment, office equipment, measuring equipment, industrial robots and home electronics appliances) or for specific applications as expressly stated in this document. Product is neither intended nor warranted for use in equipment or systems that require extraordinarily high levels of quality and/or reliability and/or a malfunction or failure of which may cause loss of human life, bodily injury, serious property damage or serious public impact ("Unintended Use"). Unintended Use includes, without limitation, equipment used in nuclear facilities, equipment used in the aerospace industry, medical equipment, equipment used for automobiles, trains, ships and other transportation, traffic signaling equipment, equipment used to control combustions or explosions, safety devices, elevators and escalators, devices related to electric power, and equipment used in finance-related fields. Do not use Product for Unintended Use unless specifically permitted in this document.
- Do not disassemble, analyze, reverse-engineer, alter, modify, translate or copy Product, whether in whole or in part.
- Product shall not be used for or incorporated into any products or systems whose manufacture, use, or sale is prohibited under any
 applicable laws or regulations.
- The information contained herein is presented only as guidance for Product use. No responsibility is assumed by TOSHIBA for any
 infringement of patents or any other intellectual property rights of third parties that may result from the use of Product. No license to
 any intellectual property right is granted by this document, whether express or implied, by estoppel or otherwise.
- ABSENT A WRITTEN SIGNED AGREEMENT, EXCEPT AS PROVIDED IN THE RELEVANT TERMS AND CONDITIONS OF SALE FOR PRODUCT, AND TO THE MAXIMUM EXTENT ALLOWABLE BY LAW, TOSHIBA (1) ASSUMES NO LIABILITY WHATSOEVER, INCLUDING WITHOUT LIMITATION, INDIRECT, CONSEQUENTIAL, SPECIAL, OR INCIDENTAL DAMAGES OR LOSS, INCLUDING WITHOUT LIMITATION, LOSS OF PROFITS, LOSS OF OPPORTUNITIES, BUSINESS INTERRUPTION AND LOSS OF DATA, AND (2) DISCLAIMS ANY AND ALL EXPRESS OR IMPLIED WARRANTIES AND CONDITIONS RELATED TO SALE, USE OF PRODUCT, OR INFORMATION, INCLUDING WARRANTIES OR CONDITIONS OF MERCHANTABILITY, FITNESS FOR A PARTICULAR PURPOSE, ACCURACY OF INFORMATION, OR NONINFRINGEMENT.
- Do not use or otherwise make available Product or related software or technology for any military purposes, including without limitation, for the design, development, use, stockpiling or manufacturing of nuclear, chemical, or biological weapons or missile technology products (mass destruction weapons). Product and related software and technology may be controlled under the Japanese Foreign Exchange and Foreign Trade Law and the U.S. Export Administration Regulations. Export and re-export of Product or related software or technology are strictly prohibited except in compliance with all applicable export laws and regulations.
- Please contact your TOSHIBA sales representative for details as to environmental matters such as the RoHS compatibility of Product. Please use Product in compliance with all applicable laws and regulations that regulate the inclusion or use of controlled substances, including without limitation, the EU RoHS Directive. TOSHIBA assumes no liability for damages or losses occurring as a result of noncompliance with applicable laws and regulations.