

## Cree® XLamp® XQ-A LEDs




#### **PRODUCT DESCRIPTION**

The XLamp<sup>®</sup> XQ-A LED brings a mid-power, cost-effective option to the proven, compact ceramic XQ package, enabling lighting manufacturers to quickly and easily expand their product portfolio by leveraging a common XQ design. Unlike plastic mid-power LEDs, the ceramic-based XQ-A LEDs are designed to deliver the long-term calculated lifetimes of Cree's other high-power LEDs. The XQ-A LED's combination of optical symmetry and consistency across all colors improves color mixing and simplifies the production process for lighting manufacturers. Available in both white and color configurations, the XQ-A LED family opens up new design possibilities for a wide spectrum of lighting applications, such as portable, directional, architectural and vehicle lighting.







#### FEATURES

- Cree's smallest lighting class LED: 1.6 X 1.6 mm
- Available in 70-, 80- & 90-CRI white, and royal blue, blue, green, PC amber, red-orange & red
- Maximum drive current: white: 300 mA, color: 250 mA
- Wide viewing angle: white: 100°, royal blue, blue, PC amber: 105°, green, red-orange, red: 110°
- Reflow solderable JEDEC
  J-STD-020C compatible
- Unlimited floor life at ≤ 30 °C/85% RH
- RoHS-compliant
- UL<sup>®</sup> recognized component (E349212)



## TABLE OF CONTENTS

Characteristics2
Flux Characteristics - White3
Flux Characteristics - Color4
Relative Spectral Power Distribution6
Relative Flux vs. Junction Temperature.7
Electrical Characteristics8
Relative Flux vs. Current9
Relative Chromaticity vs. Current and
Temperature11
Typical Spatial Distribution12
Thermal Design13
Reflow Soldering Characteristics14
Notes15
Mechanical Dimensions17
Tape and Reel18
Packaging19

# CREE 🔶

#### **CHARACTERISTICS**

Characteristics	Unit	Minimum	Typical	Maximum
Thermal resistance, junction to solder point - white	°C/W		20	
Thermal resistance, junction to solder point - royal blue, blue	°C/W		17	
Thermal resistance, junction to solder point - green	°C/W		30	
Thermal resistance, junction to solder point - PC amber	°C/W		20	
Thermal resistance, junction to solder point - red-orange, red	°C/W		18	
Viewing angle (FWHM) - white	degrees		100	
Viewing angle (FWHM) - royal blue, blue, PC amber	degrees		105	
Viewing angle (FWHM) - green, red-orange, red	degrees		110	
Temperature coefficient of voltage - white	mV/°C		-2.8	
Temperature coefficient of voltage - royal blue, blue	mV/°C		-4	
Temperature coefficient of voltage - green	mV/°C		-4.3	
Temperature coefficient of voltage - PC amber	mV/°C		-4.2	
Temperature coefficient of voltage - red-orange, red	mV/°C		-2.0	
ESD withstand voltage (HBM per Mil-Std-883D) - white, royal blue, blue, green, red-orange, red			Class 3A	
ESD classification (HBM per Mil-Std-883D) - PC amber			Class 2	
DC forward current-white	mA			300
DC forward current - color	mA			250
Reverse voltage	V			5
Forward voltage (@ 175 mA, 85 °C) - white	V		3.0	3.3
Forward voltage (@ 175 mA, 25 °C) - royal blue, blue	V		3.25	3.6
Forward voltage (@ 175 mA, 25 °C) - green	V		3.4	3.6
Forward voltage (@ 175 mA, 25 °C) - PC amber	V		3.4	3.7
Forward voltage (@ 175 mA, 25 °C) - red-orange, red	V		2.2	2.6
LED junction temperature	°C			150

## FLUX CHARACTERISTICS - WHITE ( $T_{J}$ = 85 °C)

The following table provides several base order codes for XLamp XQ-A white LEDs. It is important to note that the base order codes listed here are a subset of the total available order codes for the product family. For more order codes, as well as a complete description of the order-code nomenclature, please consult the XLamp XQ Family LEDs Binning and Labeling document.

Color	CCT Range		Minimum	Luminous Flux	@ 175 mA	Calculated Minimum Luminous Flux (Im) @ 85 °C**	Order Code			
	Minimum	Maximum	Group	Flux (lm) @ 85 °C	Flux (lm) @ 25 °C*	300 mA				
			M3	45.7	52.6	65.6	XQAAWT-00-0000-00000L3E2			
Cool White	5000 K	8300 K	N2	51.7	59.5	74.2	XQAAWT-00-0000-00000L4E2			
			N3	56.8	65.3	81.6	XQAAWT-00-0000-00000L5E2			
70-CPI	70-CRI Minimum 3700 K					M3	45.7	52.6	65.6	XQAAWT-00-0000-00000B3E2
		K 8300 K	N2	51.7	59.5	74.2	XQAAWT-00-0000-00000B4E2			
Winte			N3	56.8	65.3	81.6	XQAAWT-00-0000-00000B5E2			
Neutral	3700 K	5300 K	M2	39.8	45.8	57.1	XQAAWT-00-0000-00000L2E4			
White	3700 K	5500 K	M3	45.7	52.6	65.6	XQAAWT-00-0000-00000L3E4			
Warm White	2700 K	3500 K	К3	35.2	40.5	50.5	XQAAWT-00-0000-00000LZE7			
wann winte	2700 K	3300 K	M2	39.8	45.8	57.1	XQAAWT-00-0000-00000L2E7			
80-CRI Minimum	2700 K	3500 K	К3	35.2	40.5	50.5	XQAAWT-00-0000-00000HZE7			
White	27001		M2	39.8	45.8	57.1	XQAAWT-00-0000-00000H2E7			
90-CRI Minimum		3000 K	J2	23.5	26.6	37.3	XQAAWT-00-0000-00000UYE7			
White	2000 1	U K 3000 K	K2	30.6	35.2	43.9	XQAAWT-00-0000-00000UZE7			

Notes:

- Cree maintains a tolerance of ±7% on flux and power measurements, ±0.005 on chromaticity (CCx, CCy) measurements and ±2 on CRI measurements. See the Measurements section (page 15).
- Typical CRI for Cool White (5000 K 8300 K CCT) is 70.
- Typical CRI for Neutral White (3700 K 5300 K CCT) is 75.
- Typical CRI for Warm White (2600 K 3700 K CCT) is 80.
- Minimum CRI for 70-CRI Minimum White is 70.
- Minimum CRI for 80-CRI Minimum White is 80.
- Minimum CRI for 90-CRI Minimum White is 90.
- \* Flux values @ 25 °C are calculated and for reference only.
- \*\* Calculated flux values at 350 mA are for reference only.

## **FLUX CHARACTERISTICS - COLOR (T<sub>J</sub> = 25 °C)**

The following table provides several base order codes for XLamp XQ-A color LEDs. It is important to note that the base order codes listed here are a subset of the total available order codes for the product family. For more order codes, as well as a complete description of the order-code nomenclature, please consult the XLamp XQ Family LEDs Binning and Labeling document.

	Dominant Wavelength Range				Minimum Redion	t Flux @ 175 mA			
Color	Minimum		Maximum			it Flux @ 175 IIIA	Order Code		
	Group	DWL (nm)	Group	DWL (nm)	Group	Flux (mW)			
Devel Dive	D36	450	D57	46E	11	210	XQAROY-00-0000-000000601		
Royal Blue	D30	450		D57 465	D57	057	D57 465	12	250

	Do	minant Wav	elength Ran	ge	Minian		
Color	Minimim		Maximum			us Flux @ 175 mA	Order Code
	Group	DWL (nm)	Group	DWL (nm)	Group	Flux (lm)	
Blue	B3	465	Dć	405	F2	10.7	XQABLU-00-0000-000000T01
ыце	53	465	B6	485	G2	13.9	XQABLU-00-0000-00000000

	Dominant Wavelength Range													
Color	Minimum		m Maximum			us Flux @ 175 mA	Order Code							
	Group	DWL (nm)	Group	DWL (nm)	Group	Flux (lm)								
			G4	G4	520 G4		К2	30.6	XQAGRN-00-0000-000000Y01					
		500					~ .	~ .	505	0.4 F05			35.2	XQAGRN-00-0000-000000Z01
Green	G2	520				G4 535	M2	39.8	XQAGRN-00-0000-000000201					
													М3	45.7

Color	Color Bin	Minimum Lumino	Order Code	
Color		Group	Flux (lm)	order code
	Y2	J3	26.8	XQAAPA-00-0000-000000X01
PC Amber		К2	30.6	XQAAPA-00-0000-000000Y01
		КЗ	35.2	XQAAPA-00-0000-000000Z01

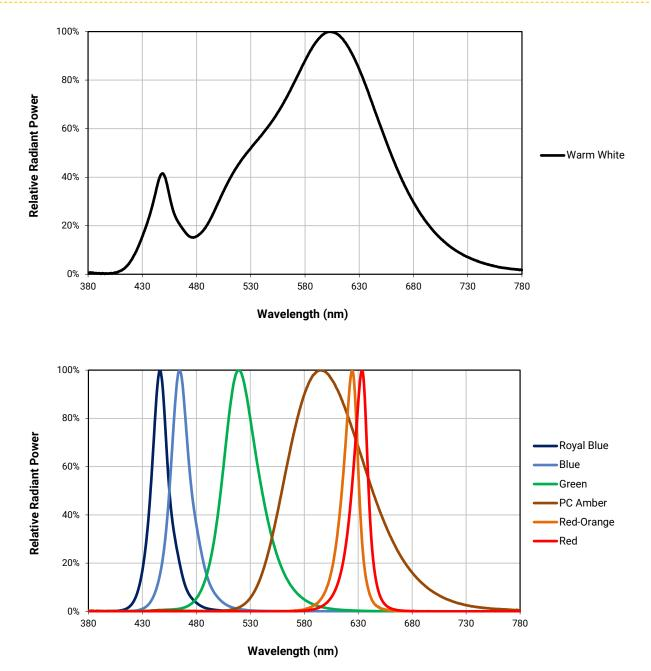
	Dominant Wavelength Range				ua Flux @ 175 m A										
Color	Minimum		Maximum			us Flux @ 175 mA	Order Code								
	Group	DWL (nm)	Group	DWL (nm)	Group	Flux (lm)									
			04	04 6										K2 30.6	XQARDO-00-0000-000000Y01
Red-Orange	03	610			620	КЗ	35.2	XQARDO-00-0000-000000Z01							
									M2	39.8	XQARDO-00-0000-000000201				

## FLUX CHARACTERISTICS - COLOR (T<sub>J</sub> = 25 °C) - CONTINUED

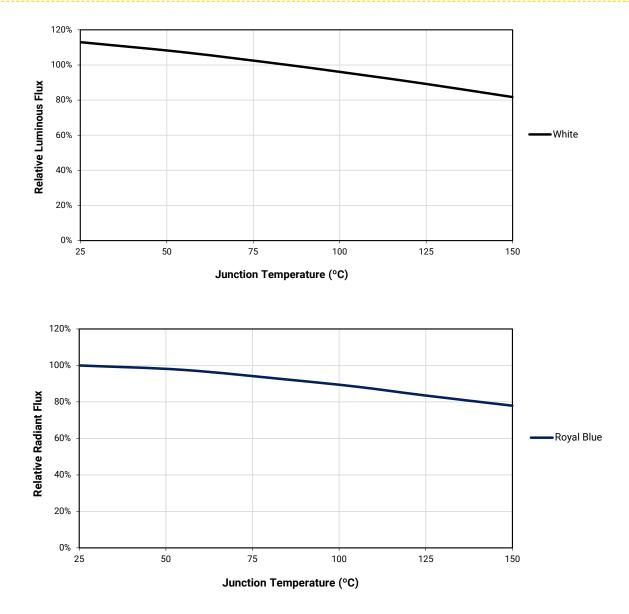
	Dominant Wavelength Range					us Flux @ 175 mA						
Color	Minimum		Maximum			us Flux @ 175 IIIA	Order Code					
	Group	DWL (nm)	Group	DWL (nm)	Group	Flux (lm)						
										J2	23.5	XQARED-00-0000-0000000001
Red	R2	620	R3	R3	R3 630	630	J3	26.8	XQARED-00-0000-000000X01			
			К2	30.6	XQARED-00-0000-000000Y01							

Note: Cree maintains a tolerance of  $\pm 7\%$  on flux and power measurements and  $\pm 1$  nm on dominant wavelength measurements. See the Measurements section (page 15).

## **RELATIVE SPECTRAL POWER DISTRIBUTION**

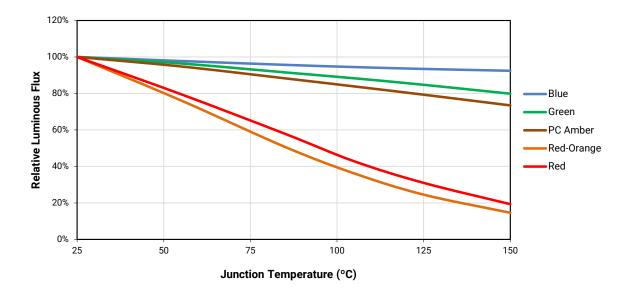


## **RELATIVE FLUX VS. JUNCTION TEMPERATURE** ( $I_F = 175 \text{ mA}$ )

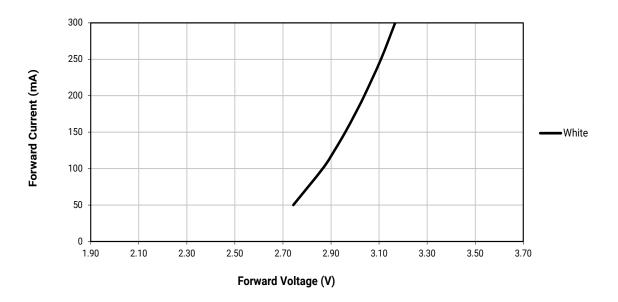




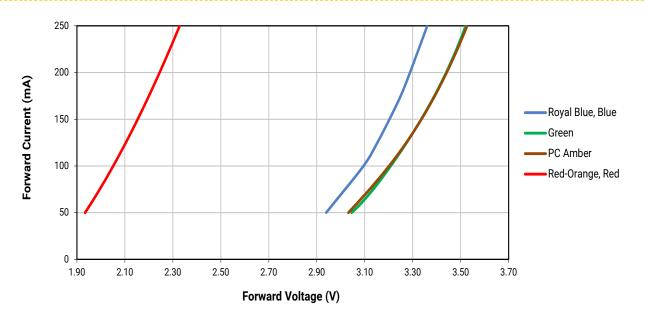
## **RELATIVE FLUX VS. JUNCTION TEMPERATURE** ( $I_F = 175 \text{ mA}$ ) - CONTINUED



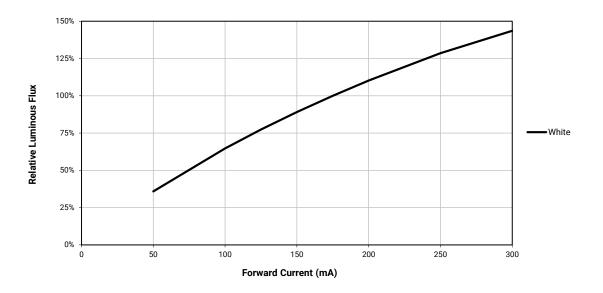
## ELECTRICAL CHARACTERISTICS (T<sub>1</sub> = 85 °C)



## **ELECTRICAL CHARACTERISTICS (T<sub>J</sub> = 25 °C)**

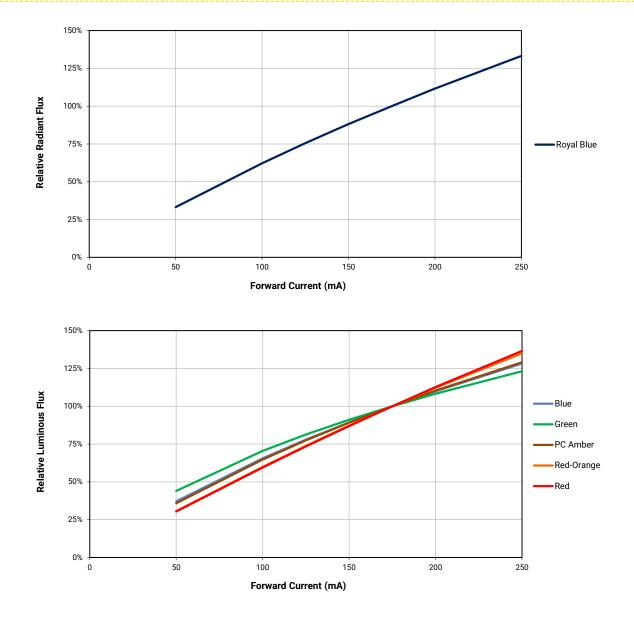


## **RELATIVE FLUX VS. CURRENT** ( $T_{J}$ = 85 °C)



CREE 🔶

## **RELATIVE FLUX VS. CURRENT** ( $T_J = 25 °C$ )



XLAMP<sup>®</sup> XQ-A LED

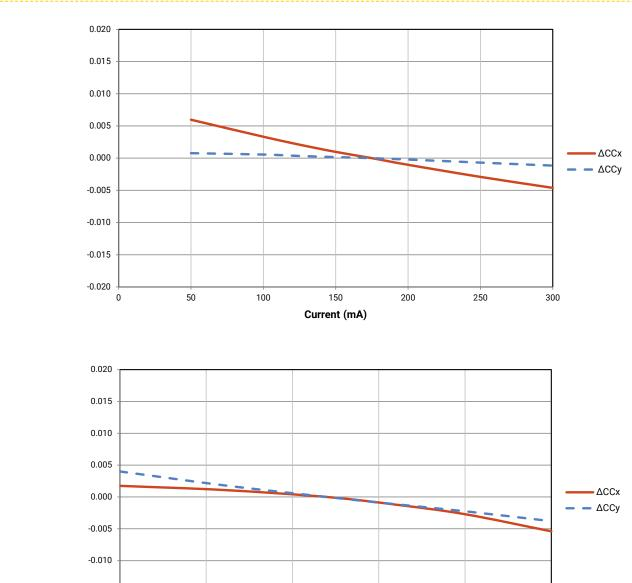


-0.015

-0.020

25

50



## RELATIVE CHROMATICITY VS. CURRENT AND TEMPERATURE (WARM WHITE)

Copyright © 2016 Cree, Inc. All rights reserved. The information in this document is subject to change without notice. Cree® and XLamp® are registered trademarks and the Cree logo is a trademark of Cree, Inc. UL® and the UR logo are registered trademarks of UL LLC.

Tsp (°C)

100

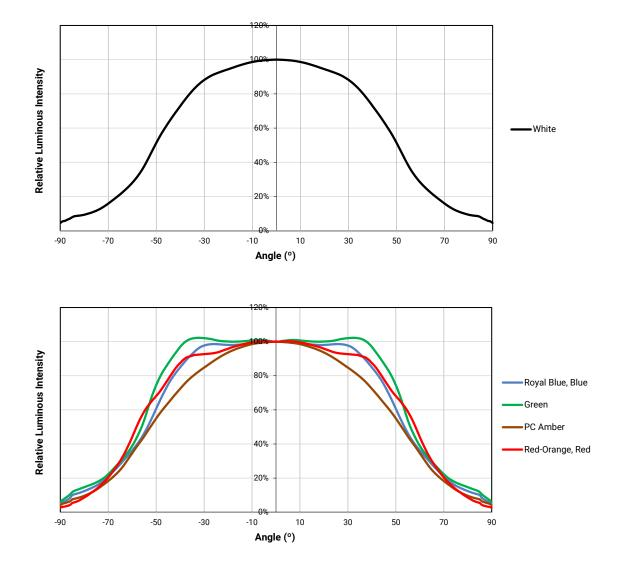
125

150

75

CREE 🚖

## **TYPICAL SPATIAL DISTRIBUTION**

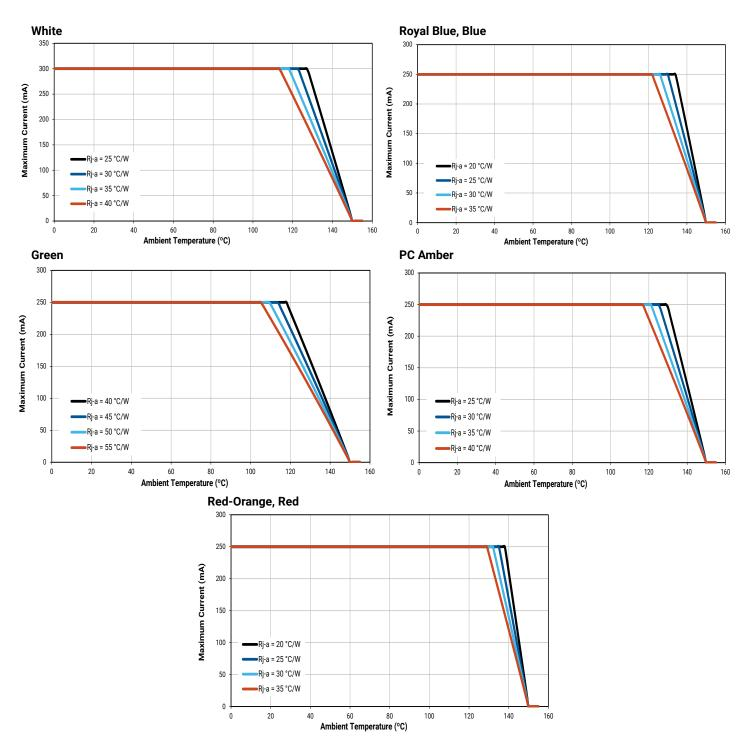


XLAMP<sup>®</sup> XQ-A LED



### **THERMAL DESIGN**

The maximum forward current is determined by the thermal resistance between the LED junction and ambient. It is crucial for the end product to be designed in a manner that minimizes the thermal resistance from the solder point to ambient in order to optimize lamp life and optical characteristics.

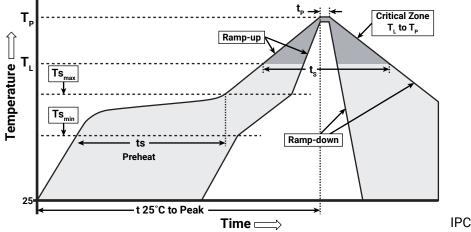


Copyright © 2016 Cree, Inc. All rights reserved. The information in this document is subject to change without notice. Cree® and XLamp® are registered trademarks and the Cree logo is a trademark of Cree, Inc. UL® and the UR logo are registered trademarks of UL LLC.

#### **REFLOW SOLDERING CHARACTERISTICS**

In testing, Cree has found XLamp XQ-A LEDs to be compatible with JEDEC J-STD-020C, using the parameters listed below. As a general guideline, Cree recommends that users follow the recommended soldering profile provided by the manufacturer of the solder paste used.

Note that this general guideline may not apply to all PCB designs and configurations of reflow soldering equipment.



IPC/JEDEC J-STD-020C

Profile Feature	Lead-Free Solder
Average Ramp-Up Rate (Ts <sub>max</sub> to Tp)	1.2 °C/second
Preheat: Temperature Min (Ts <sub>min</sub> )	120 °C
Preheat: Temperature Max (Ts <sub>max</sub> )	170 °C
Preheat: Time (ts <sub>min</sub> to ts <sub>max</sub> )	65-150 seconds
Time Maintained Above: Temperature $(T_L)$	217 °C
Time Maintained Above: Time $(t_L)$	45-90 seconds
Peak/Classification Temperature (Tp)	235 - 245 °C
Time Within 5 °C of Actual Peak Temperature (tp)	20-40 seconds
Ramp-Down Rate	1 - 6 °C/second
Time 25 °C to Peak Temperature	4 minutes max.

Note: All temperatures refer to topside of the package, measured on the package body surface.

#### **NOTES**

#### Measurements

The luminous flux, radiant power, chromaticity and CRI measurements in this document are binning specifications only and solely represent product measurements as of the date of shipment. These measurements will change over time based on a number of factors that are not within Cree's control and are not intended or provided as operational specifications for the products. Calculated values are provided for informational purposes only and are not intended as specifications.

#### **Pre-Release Qualification Testing**

Please read the LED Reliability Overview for details of the qualification process Cree applies to ensure long-term reliability for XLamp LEDs and details of Cree's pre-release qualification testing for XLamp LEDs. Cree did not perform Room Temperature Operating Life (RTOL) testing on the XQ-A LED.

#### Lumen Maintenance

Cree now uses standardized IES LM-80-08 and TM-21-11 methods for collecting long-term data and extrapolating LED lumen maintenance. For information on the specific LM-80 data sets available for this LED, refer to the public LM-80 results document.

Please read the Long-Term Lumen Maintenance application note for more details on Cree's lumen maintenance testing and forecasting. Please read the Thermal Management application note for details on how thermal design, ambient temperature, and drive current affect the LED junction temperature.

#### **Moisture Sensitivity**

Cree recommends keeping XLamp LEDs in the provided, resealable moisture-barrier packaging (MBP) until immediately prior to soldering. Unopened MBPs that contain XLamp LEDs do not need special storage for moisture sensitivity.

Once the MBP is opened, XLamp XQ-A LEDs may be stored as MSL 1 per JEDEC J-STD-033, meaning they have unlimited floor life in conditions of  $\leq$  30 °C/85% relative humidity (RH). Regardless of storage condition, Cree recommends sealing any unsoldered LEDs in the original MBP.

#### **RoHS Compliance**

The levels of RoHS restricted materials in this product are below the maximum concentration values (also referred to as the threshold limits) permitted for such substances, or are used in an exempted application, in accordance with EU Directive 2011/65/EC (RoHS2), as implemented January 2, 2013. RoHS Declarations for this product can be obtained from your Cree representative or from the Product Documentation sections of www.cree.com.

#### **UL® Recognized Component**

Level 1 enclosure consideration. The LED package or a portion thereof has not been investigated as a fire enclosure or a fire and electrical enclosure per ANSI/UL 8750.



#### **NOTES - CONTINUED**

#### **Vision Advisory**

WARNING: Do not look at an exposed lamp in operation. Eye injury can result. For more information about LEDs and eye safety, please refer to the LED Eye Safety application note.

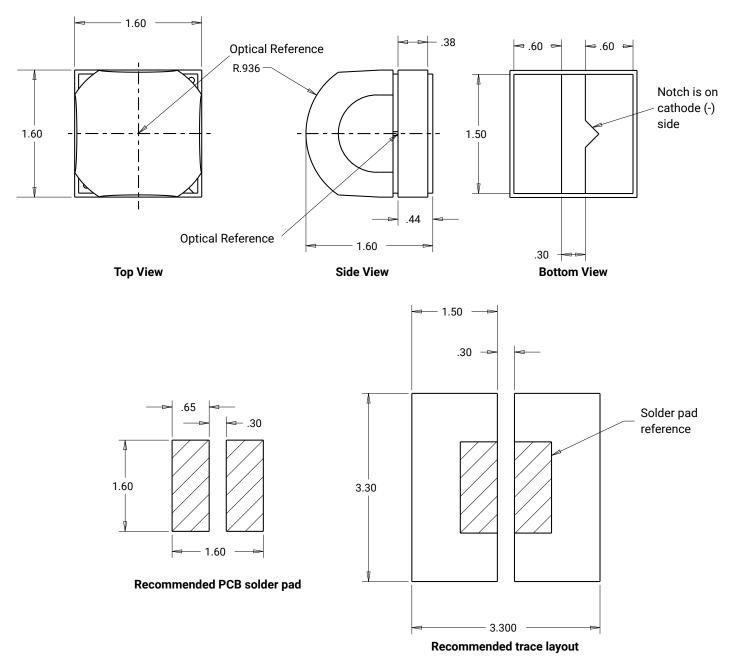
CREE 🔶

#### **MECHANICAL DIMENSIONS**

Thermal vias, if present, are not shown on these drawings.

All dimensions in mm.

Measurement tolerances unless indicated otherwise: ±.13 mm

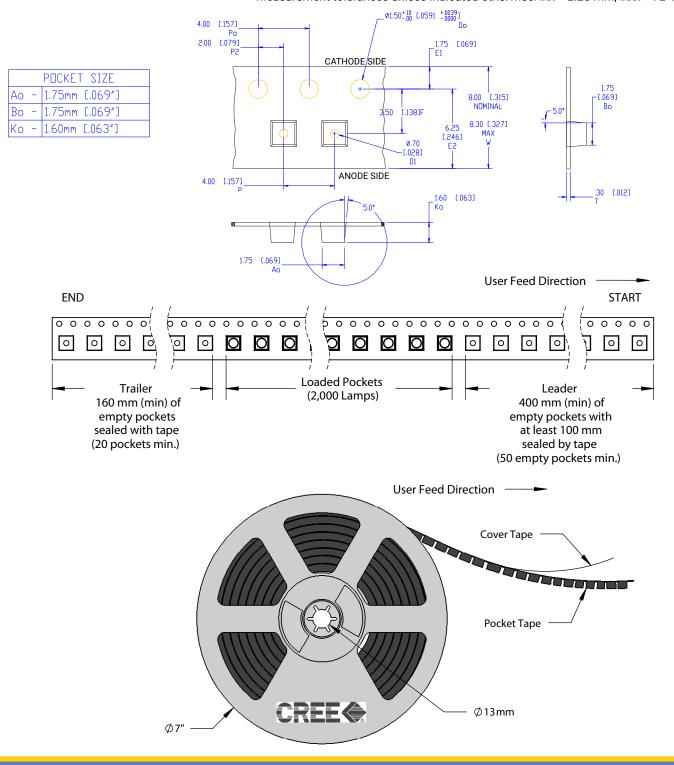


#### **TAPE AND REEL**

All Cree carrier tapes conform to EIA-481D, Automated Component Handling Systems Standard.

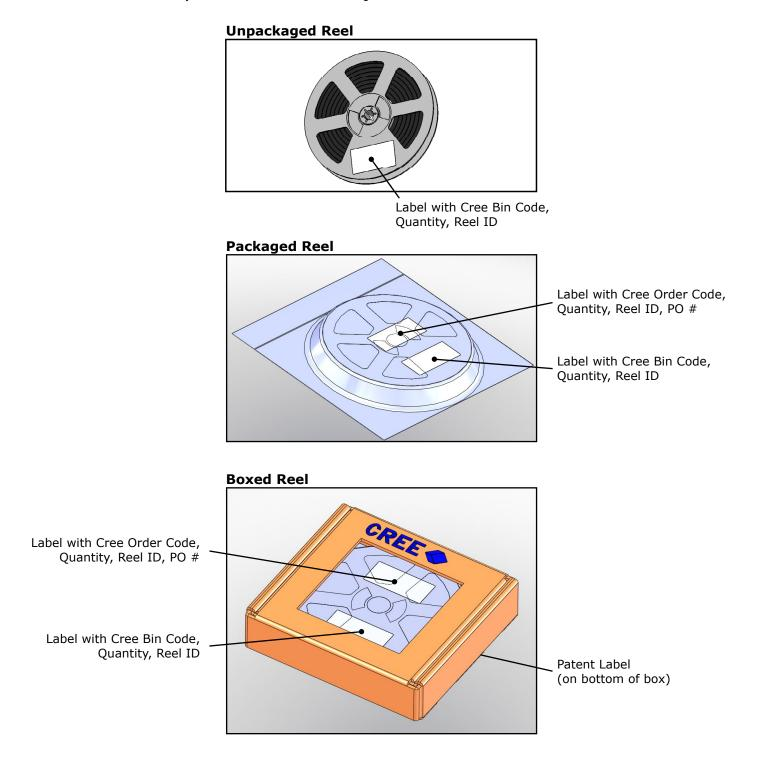
Except as noted, all dimensions in mm [in].

Measurement tolerances unless indicated otherwise: .xx = ±.25 mm, .xxx = . ± 125 mm



#### PACKAGING

The diagrams below show the packaging and labels Cree uses to ship XLamp XQ-A LEDs. XLamp XQ-A LEDs are shipped in tape loaded on a reel. Each box contains only one reel in a moisture barrier bag.



Copyright © 2016 Cree, Inc. All rights reserved. The information in this document is subject to change without notice. Cree® and XLamp® are registered trademarks and the Cree logo is a trademark of Cree, Inc. UL® and the UR logo are registered trademarks of UL LLC.