



CONTENTS

1.	Introduction	P 2
2.	Performance Characteristics	P 3
3.	Mechanical Dimensions	P 5
4.	Characteristic Curves	P 6
5.	Reliability	P 9
6.	Packing Specification	P 10
7.	Precaution	P 11
8.	Warranty	P 14
9.	Action for failed product	P 14
10.	Others	P 14
11.	Use of this Product	P 15

CITIZEN ELECTRONICS CO., LTD.

1-23-1, Kamikurechi, Fujiyoshida-shi, Yamanashi, 403-0001, Japan Tel. +81-555-23-4121 http://ce.citizen.co.jp Copyright © 2010 CITIZEN ELECTRONICS CO., LTD. All Rights reserved.





<u>CLC241</u> -	09 100	27	<u>3 M1</u> - B001 Z				
[1]	[2] [3]	[4]	[5] [6]				
[1] Product	shape	CLC241					
[2] Power D	Dissipation		07 : 7W 09 : 9W				
[3] Luminou	ıs Flux		075 : 750 lm 100 : 1000 lm				
[4] Nominal	I CCT		2700K				
[5] Chromat	ticity range	3-step MacAdam Ellipse					
[6] CRI (Ra))	Min.80					

1. Introduction

1-1. Product Description

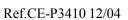
AC Series is the new type of LED package AC-Driver embedded in the standard COB(Chip on Board) package. AC Series does not require AC/DC converters associated with other standard COB types.

1-2. Features

- Mechanical Dimensions
- Package Structure
- Ceramic Base
- Reference Assembly
- CRI (Ra)
- Nominal CCT
- Chromaticity Range
- Thermal Resistance
- RoHS compliant

- : 26.0 x 19.0 x 1.6 (mm)
- : Ceramic Base Chip on Board
- : material AZ214T(Certificate Number 20140905-E356524)
 - : By Holder + M3screw, Thermally conductive glue
 - : Min.80, Min.90
 - : 2,700K, 3,000K, 4,000K, 5,000K (CRI(Ra) 80Min.) 2,700K, 3,000K, 4,000K (CRI(Ra) 90Min.)
 - : 3-step MacAdam Ellipse, the center refers to ANSI C78.377:2011.
- : 3.7C/W
- CITIZEN ELECTRONICS CO., LTD.

CITIZEN ELECTRONICS CO., LTD.





2. Performance Characteristics

									(Vop=23	0V[RM	S], Tc=65C)
Product code	Nominal CCT			Luminous flux (lm)		Power Dissipation (W)			Power Factor		Thermal Resistance Rj-c	
		Min.	Typ.	Min.	Тур.	Max.	Min.	Тур.	Max.	Min.	Тур.	(C/W)
CLC241-09100273M1-B001Z	2700K	80	-	930	1,000	1,070	-	10.1	11.1	0.95	-	3.7
CLC241-09100303M1-B002Z	3000K	80	-	930	1,000	1,070	-	9.6	10.6	0.95	-	3.7
CLC241-09100403M1-B003Z	4000K	80	-	930	1,000	1,070	-	9.3	10.2	0.95	-	3.7
CLC241-09100503M1-B004Z	5000K	80	-	930	1,000	1,070	-	9.1	10.0	0.95	-	3.7
CLC241-11100273H3-B013Z	2700K	90	-	930	1,000	1,070	-	12.5	13.8	0.95	-	3.7
CLC241-11100303H3-B014Z	3000K	90	-	930	1,000	1,070	-	11.7	12.9	0.95	-	3.7
CLC241-11100403H3-B015Z	4000K	90	-	930	1,000	1,070	-	10.7	11.8	0.95	-	3.7

2-1. Electro Optical Characteristics

(Vop=230V[RMS], Tc=65C)

Product code	Nominal CRI (Ra)		Lui	Luminous flux (lm)		Power Dissipation (W)			Power Factor		Thermal Resistance Rj-c	
		Min.	Typ.	Min.	Typ.	Max.	Min.	Тур.	Max.	Min.	Typ.	(C/W)
CLC241-07075273M1-B022Z	2700K	80	-	698	750	803	-	7.2	7.9	0.95	-	3.7
CLC241-07075303M1-B023Z	3000K	80	-	698	750	803	-	7.1	7.8	0.95	-	3.7
CLC241-07075403M1-B024Z	4000K	80	-	698	750	803	-	6.7	7.4	0.95	-	3.7
CLC241-07075503M1-B025Z	5000K	80	-	698	750	803	-	6.6	7.3	0.95	-	3.7
CLC241-08075273H3-B034Z	2700K	90	-	638	750	803	-	8.8	9.7	0.95	-	3.7
CLC241-08075303H3-B035Z	3000K	90	-	638	750	803	-	8.2	9.0	0.95	-	3.7
CLC241-08075403H3-B036Z	4000K	90	-	638	750	803	-	7.9	8.7	0.95	_	3.7

Notes :

1. The tolerance of measurement at our tester is Luminous flux +/-10%, Chromaticity (x, y) +/-0.005 and Ra +/-1.

2-2. Absolute Maximum Ratings

Parameter	Symbol	Rating	Unit	
Input Voltage	V _{op}	264.0	V[RMS]	
Power Dissipation	P _d	15.0	W	
Operating Temperature	T _{op}	- 30 ~ +60	С	
Storage Temperature	T _{st}	$-40 \sim \pm 100$	С	
Case Temperature	T _c	85	С	*1
Junction Temperature	Tj	140	С	*2
Insulation Voltage	V _{iso} [RMS]	1.5	kV	

*1. Refer to 3. Mechanical Dimensions for Tc measurement point.

*2. $T_i = T_c + R_{i-c} \times P_d$



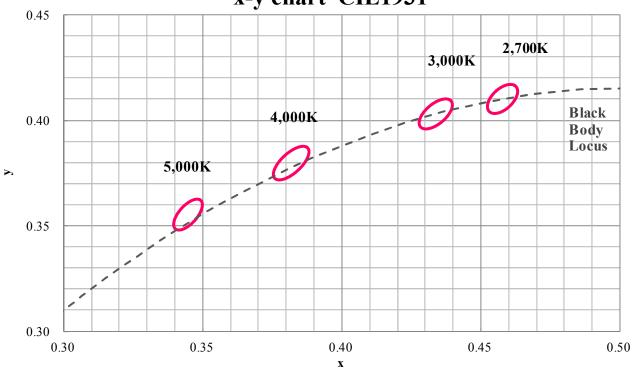


2-3. Chromaticity Characteristics

					(Tc=65C)
				Oval parameter	
Color Region	Nominal CCT	Center Point (x, y)	Major Axis a	Minor Axis b	Ellipse Rotation Angle 0
	2700K	(0.4577, 0.4098)	0.00774	0.00411	57.28
2 aton MaaA dam allinga	3000K	(0.4339, 0.4032)	0.00834	0.00408	53.17
3-step MacAdamellipse	4000K	(0.3818, 0.3796)	0.00939	0.00402	54.00
	5000K	(0.3446, 0.3551)	0.00822	0.00354	59.62

* Color region stay within MacAdam 3-step ellipse from the chromaticity center.

* θ is the angle between the major axis of the ellipse and the x-axis, and a and b are the major and minor semi-axes of an ellipse. (Ref. IEC 60081:1997 AnnexD)

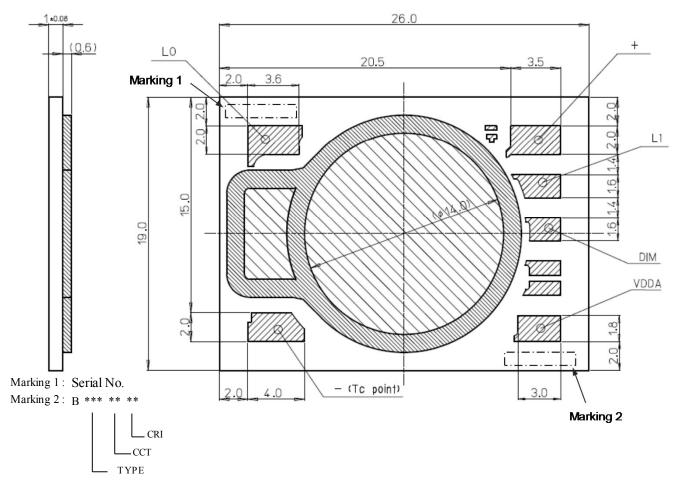


x-y chart CIE1931



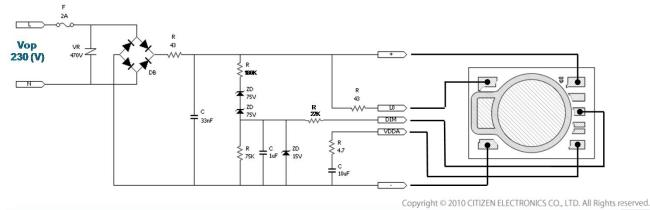


3. Mechanical Dimensions



Unit : mm Tolerances unless otherwise specified : +/-0.3

Reference circuit



CITIZEN ELECTRONICS CO., LTD.

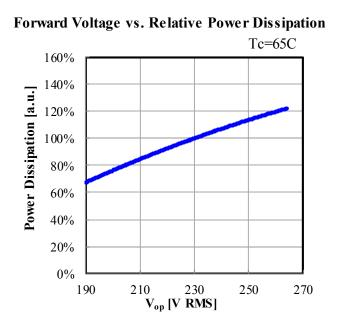
1-23-1, Kamikurechi, Fujiyoshida-shi, Yamanashi, 403-0001, Japan Tel. +81-555-23-4121 http://ce.citizen.co.jp

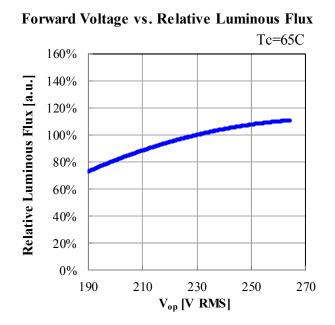


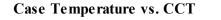


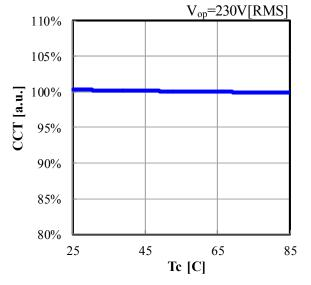
4. Characteristic Curves

4-1. Forward Voltage Characteristics / Temperature Characteristics [Representative Characteristics Ra80 3000K]

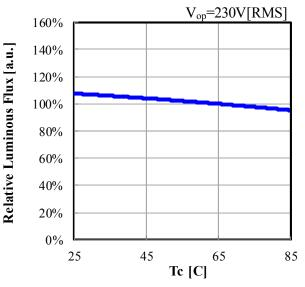








Case Temperature vs. Relative Luminous Flux



Copyright © 2010 CITIZEN ELECTRONICS CO., LTD. All Rights reserved.

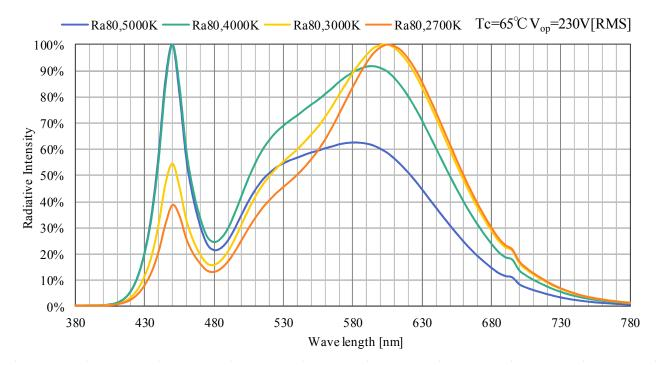


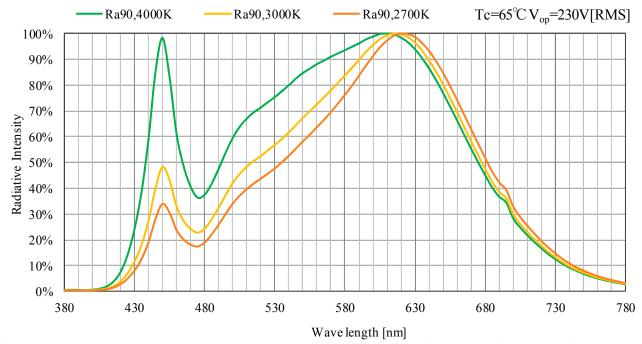
CITIZEN ELECTRONICS CO., LTD. 1-23-1, Kamikurechi, Fujiyoshida-shi, Yamanashi, 403-0001, Japan Tel. +81-555-23-4121 http://ce.citizen.co.jp



4-2. Optical Characteristics

Spectrum : CRI(Ra) 80Min.





Spectrum : CRI(Ra) 90Min.

Copyright © 2010 CITIZEN ELECTRONICS CO., LTD. All Rights reserved.

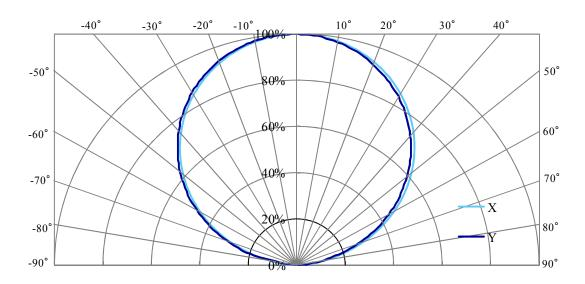
CITIZEN Micro HumanTech

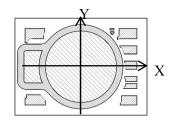
CITIZEN ELECTRONICS CO., LTD. 1-23-1, Kamikurechi, Fujiyoshida-shi, Yamanashi, 403-0001, Japan Tel. +81-555-23-4121 http://ce.citizen.co.jp



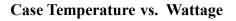
4-2. Optical Characteristics (continued)

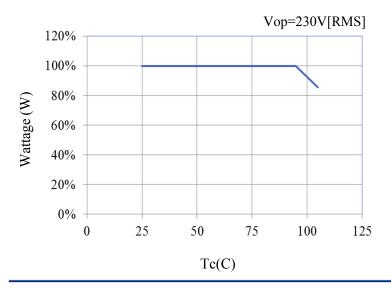
Radiation Characteristic





4-3. Derating Characteristics









TIZEN



5. Reliability

5-1. Reliability Test

Test Condition				
V_{op} = 230 V[RMS] T_a =25C \times 1000 hours				
V_{op} = 230 V[RMS] T _j =150C × 1000 hours				
T_a =-40 C × 1000 hours				
T_a =100 C × 1000 hours				
$\rm T_a{=}60~C$, 95% RH $\times500~\rm hours$				
-30 C \times 30 minutes – 85 C \times 30 minutes , 100 cycle				

5-2. Failure Criteria

(Tc=25C)

Measuring Item	Symbol	Measuring Condition	Failure Criteria
Forward Voltage	Vf	Vop = 230 V[RMS]	>U × 1.2
Total Luminous Flux	$\Phi_{\rm V}$	Vop = 230 V[RMS]	$<$ S \times 0.8

U defines the upper limit of the specified characteristics. S defines the initial value.

Note : Measurement shall be taken between 2 hours and 24 hours, and the test pieces should be return to the normal ambient conditions after the completion of each test.






6. Packing Specification

6-1. Packing

An empty tray is placed on top of a 6-tier tray which contain 40 pieces each. (Smallest packing unit: 240 pieces)

A label with product name, quantity and lot number is placed on the upper empty tray.

Tray (Dimensions: 310 x 210 x 12 mm/ Materials: Electrically conductive PS)



Product 40pcs/tray

Example of indication label

-	1. TYPE e.g. CLC241
	2. P.No. (Cutomer's P/N)
	3. Lot No.
CUSTOMER TYPE : CLC***_***** (1) P.NO : ***** (2) Lot No : ***** (3) Q'ty : *** (4)	e.g. $\frac{1}{(1)} \frac{6}{(2)} \frac{5}{(3)} \frac{0}{(3)}$ (1) Last digit of the year 16 : year 2016 (2) Production month 4 : April Note: October, November and December are designated X,Y and Z
CITIZEN ELECTRONICS CO., LTD.	(3) CE's control number

4. Quantity





7. Precaution

7-1. Handling with care for this product

-Both the light emitting area and white dam over the light emitting area is composed of resin materials. Please avoid the resin area from being pressed, stressed, rubbed, come into contact with sharp metal nail (e.g. edge of reflector part) because the function, performance and reliability of this product are negatively impacted.

-Please be aware that this product should not come into contact with any other parts while incorporating in your lighting apparatus or your other products.

7-2. Countermeasure against static electricity

-Handling of this product needs countermeasures against static electricity because this is a semiconductor product.

-Please take adequate measures to prevent any static electricity being produced

such as the wearing of a wristband or anti-static gloves when handling this product.

-Every manufacturing facility in regard to the product (plant, equipment, machine, carrier machine

and conveyance unit) should be connected to ground and please avoid the product to be electric-charged.

7-3. Caution of product assembly

-Regarding this product assembling on the heat sink, it is recommended to use thermal conductivity glue or grease, and please optimize the assembly conditions according to

the specifications of the thermal conductivity glue or grease.

Please don't fix this product on Heat sink by screw directly to prevent breaking ceramic substrate.

In addition, please don't press with excess stress on the product while the assembly.

And, the surfaces of thermal conductivity glue or grease, should be kept clean,

therefore please remove pollution, fluid and oil on the surfaces.

-Roughness, unevenness and burr of surface negatively impact thermal bonding

between the product and heat sink and increase heat thermal resistance between them.

Confidence of thermally and mechanical coupling between the product and heat sink might be confirmed

by checking the mounting surface and measuring the case temperature of the product.

-Heat sink should be covered under the yellow resin area locating on the side of center light emitting area because it generates heat as same as emitting area.





7-4. Thermal Design

-The thermal design to draw heat away from the LED junction is most critical parameter for an LED illumination system. High operating temperatures at the LED junction adversely affect the performance of LED's light output and lifetime. Therefore the LED junction temperature should not exceed the absolute maximum rating in LED illumination system.

-The LED junction temperature while operation of LED illumination system depends upon thermal resistance of internal LED package (Rj-c), outer thermal resistances of LED package, power loss and ambient temperature. Please take both of the thermal design specifications and ambient temperature conditions into consideration for the setting of driving conditions. -For more information, please refer to application note "Thermal Management".

7-5. Driving Voltage

-Stable full rectified AC Voltage is recommended as an applying driving voltage to this product. -Electrical transient might apply excess voltage, excess current and reverse voltage to the product(s). They also affect negative impact on the product(s) therefore please make sure that no excess voltage, excess current and reverse voltage is applied to the product(s).

7-6. Electrical Safety

-Please attach a varistor and Fuse for protecting surge according to reference circuit.
-Please note LED modules run on high voltage so use caution when near the leads
or if a dome is inadvertently removed while circuit is active

-Please do not touch any of the circuit board, components or terminals with
bare hands or metal while circuit is electrically active.
-Please do not add or change wires while LED modules circuit is active.
-Please do not touch wire on solder pad at driving AC source.
-This product is designed and produced according to IEC 62031:2008
(IEC 62031:2008 LED modules for general lighting. Safety specification)
-Dielectric voltage withstand test has been conducted on this product to see any failure
after applying voltage between active pads and ceramic section of the product, and to pass at least 1500V.
-Considering conformity assessment for IEC62031:2008, almost all items of the specification
depend upon your final product of LED illumination system.

Therefore, please confirm with your final product for electrical safety of your product.
As well, the products comply with the criteria of IEC62031:2008 as single LED package.





7-7. Recommended soldering Condition (This product is not adaptable to reflow process.)

-For manual soldering

Please use lead-free soldering. Soldering shall be implemented using a soldering bit at a temperature lower than 380C, and shall be finished within 5 seconds for one land.

No external force shall be applied to resin part while soldering is implemented.

Next process of soldering should be carried out after the product has return to ambient temperature. -For soldering correction

Regarding soldering correction, above conditions shall be applied.

Contacts number of soldering bit should be within twice for each terminal as a correction.

* Citizen Electronics cannot guarantee if usage exceeds these recommended conditions. Please use it after sufficient verification is carried out on your own risk if absolutely necessary.

7-8. Eye Safety

-The International Electrical Commission (IEC) published in 2006 IEC 62471 "2006 Photobiological safety of lamps and lamp systems " which includes LEDs within its scope. When sorting single LEDs according to IEC 62471, almost all white LEDs can be classified as belonging to either Exempt Group (no hazard) or Risk Group 1 (low risk). -However, Optical characteristics of LEDs such as radiant flux, spectrum and light distribution are factors that affect the risk group determination of the LED, and especially a high-power LED, that emits light containing blue wavelengths, might have properties equivalent to those of Risk Group 2 (moderate risk). -Great care should be taken when directly viewing an LED that is driven at high current, has multiple uses as a module or when focusing the light with optical instruments, as these actions might greatly increase the hazard to your eyes. -It is recommended to regard the evaluation of stand-alone LED packages as a reference and to evaluate your final product.

7-9. This product is not designed for usage under the following conditions.

If the product might be used under the following conditions, you shall evaluate its effect

and appropriate them. In places where the product might:

-directly and indirectly get wet due to rain and/or at place with the fear.

-be damage by seawater and/or at place with the fear

-be exposed to corrosive gas (such as Cl2, H2S, NH3, SOx, NOx and so on) and/or at place with the fear. -be exposed to dust, fluid or oil and/or at place with the fear.

-be put in the enclosed space with halogenated substance and/or gas (such as Br, Cl and so on).





8, Warranty

- CITIZEN ELECTRONICS guarantees the term of the reliability test results and elementary substances of the supplies to be within the set conditions.
 Please note that any accident/damage that occurs during or because of usage that deviates from the conditions contained in the specifications are not warrantable.
- (2) Although CITIZEN ELECTRONICS will deliver products of quality assured by the terms included in these specifications, incorporation in actual machines, lifetime in actual use and another quality shall be confirmed sufficiently by customers. Customers are responsible for ensuring quality and to meet the specifications such as with regard to the security / the performance to standards of safety / reliability of the finished product.
 (2) The performance to standards of safety / reliability of the finished product.
- (3) The use of this product is intended for use in general electronics such as business machines, communication equipment, audio-visual equipment, household electrical appliances and measurement devices, etc.
- (4) If this product is considered to be used in applications where high reliability is required and failure or malfunction have a direct influence on human life or health such as aerospace instrument, medical equipment, atomic energy control devices and so on, please contact Citizen Electronics beforehand.

9. Action for failed product

- (1) If a failed product is found, action shall be taken after consultation between both sides. However, in cases where it is obvious that the relevant failed product is attributed to CITIZEN ELECTRONICS, action will be limited to product replacement delivery.
- (2) When a failed product is returned, the failure phenomenon should be specified in writing and attached. CITIZEN ELECTRONICS will review the condition promptly and report the result to the customer.

10. Others

- (1) All matters of this product's quality with regard to the customer are mentioned in these specifications, and any matters which are not mentioned in these specifications in items stated prior to receipt shall lose efficacy.
- (2) When a question occurs about the contents of these specifications, please contact CITIZEN ELECTRONICS. In addition, if there is any discrepancy in the contents of these specifications, both sides shall handle the matter with gentlemanlike discussion.
 (3) Please do not conduct any actions equal to reverse-engineering such as the disassembling or
- (3) Please do not conduct any actions equal to reverse-engineering such as the disassembling or the analysis of this product without CITIZEN's permission.
 Please context CITIZED directly without disassembling in any way if a failure is found in this

Please contact CITIZEN directly without disassembling in any way if a failure is found in this product.

(4) If this product is not returned within three weeks after this specification has been published, it is judged that the contents have been accepted.

CITIZEN Micro HumanTech is a registered trademark of Citizen Holding Co., Japan. CITILED is a registered trademark of CITIZEN ELECTRONICS CO., LTD. Japan





11, Use of this product

- (1) This document is provided for reference purposes only so that CITIZEN ELECTRONICS' products are used as intended. CITIZEN ELECTRONICS neither makes warranties or representations with respect to the accuracy or completeness of the information contained in this document nor grants any license to any intellectual property rights or any other rights of CITIZEN ELECTRONICS or any third party with respect to the information in this document.
- (2) All information included in this document such as product data, diagrams, charts, is current as of the date this document is issued. Such information, however, is subject to change without any prior notice. Before purchasing or using any CITIZEN ELECTRONICS' products listed in this document, please confirm the latest product information with a CITIZEN ELECTRONICS' sales office, and formal specifications must be exchanged and signed by both parties prior to mass production.
- (3) CCITIZEN ELECTRONICS has used reasonable care in compiling the information included in this document, but CITIZEN ELECTRONICS assumes no liability whatsoever for any damages incurred as a result of errors or omissions in the information included in this document.
- (4) Absent a written signed agreement, except as provided in the relevant terms and conditions of sale for product, and to the maximum extent allowable by law, CITIZEN ELECTRONICS assumes no liability whatsoever, including without limitation, indirect, consequential, special, or incidental damages or loss, including without limitation, loss of profits, loss of opportunities, business interruption and loss of data, and disclaims any and all express or implied warranties and conditions related to sale, use of product, or information, including warranties or conditions of merchantability, fitness for a particular purpose, accuracy of information, or no infringement.
- (5) Though CITIZEN ELECTRONICS works continually to improve products' quality and reliability, products can malfunction or fail. Customers are responsible for complying with safety standards and for providing adequate designs and safeguards to minimize risk and avoid situations in which a malfunction or failure of a product could cause loss of human life, bodily injury or damage to property, including data loss or corruption. In addition, customers are also responsible for determining the appropriateness of use of any information contained in this document such as application cases not only with evaluating by their own but also by the entire system. CITIZEN ELECTRONICS assumes no liability for customers' product design or applications.
- (6) Please contact CITIZEN ELECTRONICS' sales office if you have any questions regarding the information contained in this document, or if you have any other inquiries.

CITIZEN Micro HumanTech is a registered trademark of Citizen Holding Co., Japan. CITILED is a registered trademark of CITIZEN ELECTRONICS CO., LTD. Japan



- CITIZEN ELECTRONICS CO., LTD. shall not be liable for any disadvantages or damages resulting from the use of technical information or data included in this document or the impossibility of download and use, responsibility for the cause of lawsuit or any other damages or losses.
- This technical information or data shall be provided 'as is' to users and CITIZEN ELECTRONICS CO., LTD. does not guarantee the absence of error or other defects in this technical information or data, conformance of this technical information or data to specific purpose, this technical information or data or its use will not infringe the rights of users or third parties or any other content.
- CITIZEN ELECTRONICS CO., LTD. reserves the right to make changes to technical information or data without notification.

Information contained in this document such as sentences, photographs and images is subject to copyright, and is protected by law. Unless it is for "duplication for private use" or "quotation" under copyright law, any duplication or diversion of this information without permission of CITIZEN ELECTRONICS CO., LTD. is prohibited by law.

CITIZEN and CITIZEN are trademarks or registered trademarks of CITIZEN HOLDINGS CO., LTD. JAPAN.



CITIZEN ELECTRONICS CO., LTD.

1-23-1, Kamikurechi, Fujiyoshida-shi, Yamanashi, 403-0001, Japan Tel. +81-555-23-4121 http://ce.citizen.co.jp

Requests / Inquiries inquiry@ce.citizen.co.jp

Website for LEDs for lighting http://ce.citizen.co.jp/lighting_led/jp/